

A Pocket Guide to All-Electric *Retrofits* of Commercial Buildings



REDWOOD ENERGY

June 2022

Contributing Authors

Redwood Energy

Emily Higbee, Sean Armstrong, Maria Diaz, Anissa Stull

Dylan Anderson, Cassidy Fosdick, Cheyenna Burrows, Cobe Phillips, Dioceline Zamudio, Hannah Cantrell, Harlo Pippenger, Isabella Barrios Silva, Jade Dodley, Jason Chauvin, Jonathan Sander, Kathrine Sanguinetti, Rebecca Hueckel, Roger Hess, Lynn Brown, Nicholas Brandi, Richard Thompson III, Romero Perez, Wyatt Kozelka

Menlo Spark Diane Bailey, Tom Kabat

Thank you to:

The following experts interviewed for the HVAC and DHW sections of this report:

Brian Culler, Small Planet Supply John Gautrey, Integral Brandon Gill, Taylor Engineering Ted Tiffany, Guttman & Blaevoet Evan Green, Ecotope Stet Sanborn, Smith Group Reinhard Seidl, Taylor Engineering Scott Shell, EHHD Rosanna Lerma, EDesignC





Contact Sean Armstrong, Redwood Energy (707) 826-1450 sean@redwoodenergy.net

Check out Redwood Energy's Commercial, Multifamily and Single-Family Zero Carbon All-Electric Guides at their website: https://redwoodenergy.net/research/ This report was produced for Menlo Spark, a non-profit, community-based organization that unites businesses, residents, and government partners to achieve a climate-neutral Menlo Park by 2025. Menlo Spark weaves together transformational energy, transportation, land use and building policies that promote community prosperity, bolster economic vitality, and protect civic heritage. The intent of this report is to help cities and developers everywhere embrace healthier, lower cost all-electric building construction practices.

Table of Contents

Introduction	3
Opportunities to Increase Restaurant Sales, Safety and Skills	4
Having Fun and Saving Money with Pool Heat Pumps	5
Adding "Fire" to Commercial Spaces	5
All-Electric Leisure and Luxury	6
HVAC in Commercial Buildings	7
Packaged Rooftop Units Retrofits	12
Variable Refrigerant Flow Retrofit Solutions	14
Variable Air Volume with Reheat Retrofits and Replacing Gas Boilers with Heat Pumps	15
Additional All-Electric Commercial Retrofits	21
Heat Pump Water Heating in Commercial Buildings	22
Challenges with retrofitting HPWHs	22
Solutions to HPWH Retrofit Challenges	22
Best practices of HPWH Design	24
Sizing HPWHs for Commercial Buildings	26
Case Study: Arthur Erickson Place, Vancouver BC	28
Additional Case Studies by Small Planet Supply	28
Case Study: (Multifamily) Bayview Tower, Seattle, WA	29
Case Study: (Multifamily) Elizabeth James House, Seattle, WA	29
Additional Case Studies by Colmac	30
Kitchens in Commercial Buildings	31
Celebrity Chefs Talking About Their All-Electric Kitchen Retrofits	31
Electric Kitchen Benefits for Pizzerias, Taco Shops, Soup Kitchens, Burger Joints, Sandwich Stores, School Cafeterias, Ga	
and Corner Markets	32
Case Study: How Did Stanford University Electrify a Dormitory Kitchen?	34
Retrofitting Heat Pumps into Commercial Pools	35
Case Study: The Beach Club at Hammock Dunes, Palm Coast, Florida	35
Case Study: Hot Pools at Tamarack Club Slope Side Hotel, Ellicottville, New York	36
Case Study: Kihei Aquatic Center Pools, Kihei, Maui Island, Hawaii	36
Case Study: Hallenbad City Public Pool, Zurich, Switzerland	37
Case Study: The Jekyll Island Club Pool, Jekyll Island, Georgia	37
Power Savings Opportunities in Commercial Buildings	38
Appendix A: HVAC Definitions	39
All-Electric Product Guides	42
Domestic Hot Water	43
Heating, Ventilation and Air Conditioning	52
Electric Cooking Kitchen Uneds (Lew Sound, Llich Air Flow)	80
Kitchen Hoods (Low Sound, High Air Flow)	90 01
Electric Laundry Dryers Electric Vehicles	91 93
Electric Cargo Bikes	93 96
Electric Vehicle Supply Equipment (EVSE)	90 98
Energy Management Systems	98 100
Solar Photovoltaic Panels	100
Solar Inverters and Solar Array Sizing	103
Low-Cost Resilience	104
Electric Battery Storage	109
Electrically Heated Swimming Pools and Hot Tubs	110
Electric Landscaping	113
Electric Fireplaces	115
Electric Outdoor Heaters	116
Electric Barbeques	117
Electric Snowblowers	118
References	119

Introduction

Electricity is already used for 60% of space and water heating in American commercial buildings,¹ and commercial powerhouses like Marriott, McDonalds, Microsoft or the entirety of Manhattan, commercial powerhouses are rapidly electrifying their buildings and services. Sometimes this is the result of public policy—in 2016 the city of Zurich, Switzerland started shutting off gas to the commercial and multifamily districts², and New York City has placed air pollution limits on buildings that will trigger electrification starting in 2024.³ But most electrification has been the result of good business practices—electrification of space heating, boilers and services provides access to the best technology and lowers operating costs.


This "pocket guide" helps you identify trends in commercial electrification, teaches Best Practices through case studies, references nine interviews with practicing engineers, and finishes with an extensive product catalog of commercial appliances and equipment. Benefits include:

- Outdoor swimming pools using heat pumps cut bills in half.
- 25% more French fries are served per hour from electric deep fryers.
- The use of heat pumps would lower commercial buildings' greenhouse gas emissions by 44%.⁴

Business Case Study: BlocPower was co- founded by Donnel Baird (center) in 2011 to electrify commercial buildings in NYC like St. Bartholomew's Church in Manhattan (left), and is a new model for the existing practice of Energy Service Companies (ESCOs). BlocPower is contracted to electrify the entire town of Ithaca, NY (right) and dozens of other American cities like Milwaukee, WI and Oakland, CA.



A Brief Visual History of Commercial Electrification: From L-R: The Anheuser-Busch brewery's ice machine in 1882; The world's first building air conditioner, designed by Willis Carrier, allowed accurate color prints; Young women delivering ice during WWI; An ad for office air conditioning in the 1950s; Modern cruise ships use all-electric appliances to avoid open flames on board, with electric commercial kitchens feeding up to 11,000 people a day.



A Pocket Guide to All-Electric *Retrofits* of Commercial Buildings | Redwood Energy



The Empire State Building's planned electrification uses hydronic air source heat pumps.

Opportunities to Increase Restaurant Sales, Safety and Skills

Restaurant are a great example of how a business can increase sales opportunities by switching to electric appliances. 85% of American restaurants use fryers. During rush hours, restaurants often struggle to serve popular fried foods quickly enough. Gas fryers are half as efficient at transferring heat as electric fryers (35% vs. 75%)⁵ The faster heating means electric fryers can produce 25% more French fries per hour. Similarly, induction ranges are more than twice as efficient than gas ranges at heat transfer (35% vs. 80%), and boil water twice as fast as gas ranges. Because electric kitchens use half or less as much heat to cook food, they require half as much air conditioning, and increase staff productivity with a cooler work environment.⁶



Oysterman Seafood Bar & Kitchen: **"The induction units... have allowed us to** serve guests at a significantly faster rate. We made the switch to induction because our chefs experience far fewer burns using induction, and cleaning is easier too. We wanted to make our chefs' lives easier and keep a low turnover of staff."¹ Head Chef Alex Povall of Oystermen Seafood Bar & Kitchen. Twice Awarded Best Restaurant in London in 2019.



Alinea's Chef Grant Achatz.

The best restaurants of the world are awarded Three Michelin Stars, charge an average of \$350⁷ per diner, and must demonstrate technical mastery every year to retain their rating. Chef Grant Achatz, co-Owner of Alinea in Chicago, retrofitted the Three Michelin Restaurant to all-electric, explaining: **"Technology becomes a very powerful, creative tool for us**. It gives us more ways to manipulate the food in unexpected and new ways."⁸



An artful desert at all-electric Alinea.

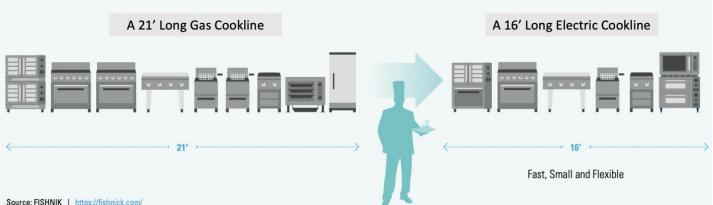


Chef and TikTok Star Jon Kung cooks on induction for his 1.5M followers.

Examples of professional chefs switching to induction include TikTok star Jon Kung, who explains to his 1.5 million followers, "The best chefs have already adopted this technology. Induction provides me with the power I need, with portability and cleanliness, and lack of fumes that requires me to have a fan."⁹



First Lady Michelle Obama and Oakland Warriors basketball star Stephen Currey danced to "Turn Down for What?" to encourage Americans to cook with vegetables while Executive Chef Comerford cooks a turnip soup called "Turnip for What?" on the White House induction range.



Source: FISHNIK | https://fishnick.com/

Electric equipment takes less space to do the same amount of cooking. The easiest way for a restaurant to expand the kitchen's cooking capacity is to replace the gas equipment with electric and free up 30% more space.



Having Fun and Saving Money with Pool Heat Pumps

Pool and hot tub heat pumps use only 10% of the energy of a gas pool heater in the summer, and just 30% in the winter. They also lower maintenance costs from clearing clogged gas burners and cleaning sooty heat exchangers.¹⁰

The Beach Club at Hammock Dunes in Palm Coast, Florida, cut their pool heating bills in half by replacing the propane boilers with heat pumps, a dramatic savings for business based solely on heated water park entertainment.¹¹ According to Joe, the Maintenance Supervisor at the Tamarack Ski Club in Ellicottville, NY, replacing the propane boiler with a heat pump boiler reduced maintenance for the outdoor pool and hot tubs. "Maintenance is way down, I mean, less than half what we used to do."12

Adding "Fire" to Commercial Spaces





Case Study: Purser's Bar in Layton, Utah is transformed with an electric mist fireplace at the entrance in Season 7 of Bar Rescue.

Fireplaces are a part of our favorite bars, ski lodges and more, but the gas and wood versions are expensive to retrofit into a commercial building. Mist fireplaces are less expensive, appear to be real fire, and even offer supplemental heat, but unlike gas and wood fireplaces, they can be placed anywhere and don't need venting.

The mist "flames" can be highly realistic, but a remote control can match the flame colors to those of the winning home team, a rainbow for Pride celebrants or green for St. Patrick's Day. Mist-based fireplaces are safe to touch and come with optional electric heaters to warm and entertain customers.




Mist fireplaces add ambiance and beauty.

All-Electric Leisure and Luxury

Both the world's finest old hotels and the newer Airbnb industry have committed to retrofitting to all-electric as part of their climate change reduction policies¹³, which can reduce utility bills while creating fine dining, shopping malls, luxury housing and entertainment without fossil fuels.



The Marcel (above) was a Brutalist/Bauhaus office building in Connecticut and is now an all-electric Hilton with heat pumps. The Canary Islands Ritz Carlton recently retrofitted with Aermec heat pumps in its luxury hotel (top, right), while (bottom, left to right) Colmac heat pump boilers were retrofitted into the Alohilani Resort in Waikiki Beach, the Carlton Tower Hotel in Dubai, and the Asiana Plaza Hotel in Ho Chi Minh City, Vietnam.



HVAC in Commercial Buildings

Since commercial buildings vary greatly in size and zone type, there are several different configurations for heating, ventilation and air conditioning systems (HVAC). This section presents typical existing HVAC systems and discusses the various strategies to electrify them. This section was developed in part by interviews with (and in no particular order) -John Gautrey of Integral, Brandon Gill of Taylor Engineering, Ted Tiffany of Guttman & Blaevoet, Stet Sanborn of Smith Group, Reinhard Seidl of Taylor Engineering, Scott Shell of EHHD, and Rosanna Lerma, EDesignC.

The Most Common: Single Zone HVAC in Commercial Buildings

In California 98% of commercial buildings use at least one of the four types of Single Zone system like those seen in Table 1. It is worth noting that not all of them need to be electrified--31% of commercial buildings in California already use heat pumps for space heating and need no retrofit.¹⁴ However, the remaining 69% of California's commercial HVAC systems need to be electrified.




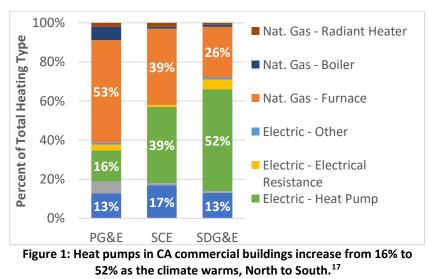
Table 1: The above four "single zone" heating system types represent 86% of the Heating systems found in California's commercial buildings in the 2014 (See Appendix A for descriptions of the equipment types).

Packaged Single Zone HVAC Systems

Typically small to medium sized commercial buildings have packaged rooftop units that provide heating and cooling via ducted blown air. In the United States the most common commercial HVAC system (46%) is packaged rooftop units,¹⁵ while in California they are even more commonly used (59%).¹⁶ Replacing packaged rooftop AC units with heat pumps is an uncomplicated retrofit, as they look the same and have the same needs.

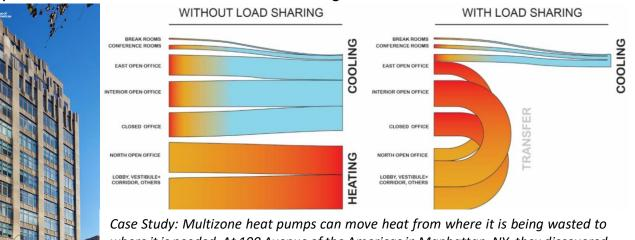
Split Single Zone HVAC Systems

The second most common Heating system both nationally and in California is a "split" type, comprising 13% of commercial HVAC in California. They look similar to most home air but bigger. conditioners, The outside compressor is connected with a thin pipe of refrigerant to a single indoor fan coil that blows warm or cold air through ductwork in the building. The electric version uses a heat pump or electric resistance for Heating, but air conditioners paired with gas furnaces are also "split" systems. Replacing an Air Conditioner with gas furnace with an equivalent Heat Pump is a straight forward retrofit.



A Pocket Guide to All-Electric *Retrofits* of Commercial Buildings | Redwood Energy

The Biggest Impact: Multizone HVAC in Commercial Buildings



where it is needed. At 100 Avenue of the Americas in Manhattan, NY, they discovered that all of the winter space heating needed for exterior offices could be met with waste heat from air conditioning the interior core of the building during the winter. (Empire Building Playbook, April 2022. NYSERDA)

Multizone systems are found in only very largest and most diverse buildings, and comprise just 6% of all HVAC systems in California. They are often built up from multiple heat pump and storage systems with specialized tasks, requiring well-trained engineers to integrate their designs, and highly skilled installers that use tools and tactics not seen in residential-scale systems. While they pose the largest technical challenges, they are also the largest GHG reduction opportunity.

The buildings that use multizone systems are just 1% to 4% of all buildings in US cities—generally those that are larger than 20,000 square feet—yet this tiny minority of buildings produce 37% to 75% of the greenhouse gas emissions of a city's building stock.¹⁸ These multi-zone systems deserve special study because of their outsized role in addressing climate change.

Packaged Multizone	Built-up multizone systems	Variable Refrigerant Flow

Table 2: Typical multizone commercial HVAC heating and cooling equipment.

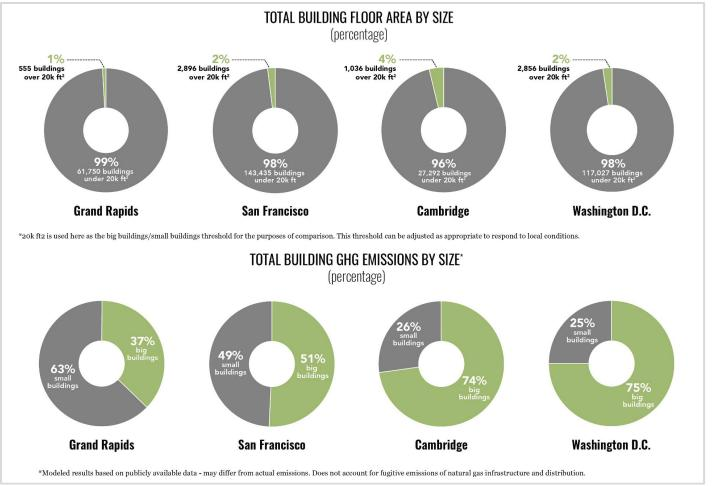


Figure 2: Architecture 2030's analysis of the disproportionate greenhouse gas emissions by buildings larger than 20,000 square feet in cities.¹⁶

Further breaking down the California statistic of 6% of commercial HVAC using multi zone systems, 2.4% are **two-pipe fan coil systems** which have a fan coil (ducted or not) in each zone that is heated and cooled via a chilled and hot water loops. The water loops provide heating in winter via hot water and cooling in summer via chilled water, but not both at the same time. **Four pipe fan coil systems** can deliver simultaneous heating and cooling to different zones from a heated water loop and a chilled water loop. This is common in large office buildings, campuses or hospitals, and typically have chillers and boilers to heat and cool the water. **Water loop heat pumps** are the next most common (1.5%), that also circulate a water loop throughout the building, but at each zone there is a water source heat pump that can provide heating and cooling to a space. The next are **multizone packaged systems** (1.1%) that look very similar to the single zone systems but provide heating and cooling to more zones. **Built-up multizone systems** are custom systems that include chillers, boilers, fan coils, air handlers, and cooling towers that serve multiple zones and comprise of less than 1% of California's commercial buildings.

Variable Refrigerant Flow heat pumps are 80%-90% of all installations in Eurasia,¹⁹ and are rapidly becoming popular because they are designed to work in cold climates, which is still uncommon for many commercial scale heat pumps. These systems are so new that their saturation in the market has not yet been measured, but they – which are a more complex and bigger version of a single family mini split heat pumps - are common and are typical in high performance retrofits and new construction. In this case, the heating and cooling are delivered to the space via refrigerant, instead of air or water.

Commercial HVAC Retrofit Strategies

This section discusses in general the various strategies for electric high performance commercial HVAC systems. The HVAC system for a commercial building will depend mainly on the size of the building. Brandon Gil of Taylor Engineering, breaks down what a typical HVAC system for a commercial building may look like depending on the size of the building:

- **50-100 tons of cooling**: A smaller building with less zones would typically have rooftop units or built-up air handlers with VRF coils. (An example of this kind would be the Berkeley Mental Health Services Building discussed below.)
- **100-200 tons of cooling**: This size of building would typically have air to water heat pumps that utilize water coils (instead of DX coils like mentioned above). The heating and cooling for these water coils would be with a 4-pipe heat pump or an air source heat pump chiller. These systems can supply hot or cold water and can reject or absorb heat to and from the outside air. (An example would be the "Two Sister Buildings in Mountain View" case study, discussed more below.)
- **200** and up tons of cooling: This is for large buildings or campuses where you can have a water-cooled system (instead of air cooled in the other two categories). Large systems are also great candidates for thermal energy storage, to store hot or cold water to use when the building needs it, not necessarily when this water is produced. Taylor Engineering has a preferred method of doing this, what they call the TIER system, discussed more below. (An example of this kind of system would be the Stanford University Campus, also discussed more below).

In addition to size, a building's function is also important. The table below breaks down typical HVAC systems further depending on if the building is an Office, Retail or Hotel. This table is summarized from a resource by a group of industry experts that summarizes the new construction electrification strategies for all building types²⁰. Note this report and table was in reference to new construction. However, this is still applicable to retrofits when the building it being gut-retrofitted, meaning all the existing mechanical infrastructure is being taken out and the whole building is being deeply revamped. In addition, this table represents the best practices of commercial HVAC design and the concepts presented within it will be referenced throughout this section.

The following sections discuss the most typical retrofit solutions for Commercial buildings, as discussed in the interviews conducted for this Guide: packaged rooftop units, variable air volume (VAV) with reheat and variable refrigerant flow (VRF) systems.

Table 3: Typical all-electric HVAC system types for new construction commercial buildings.²¹

Table 3: Typical all-electric HVAC system types for new construction commercial buildings. ²¹							
HVAC System Type Options	Image	Description	Small Office	Large Office	Small Retail	Large Retail	Large Hotel
Central Air-to- Water Heat Pump (AWHP)		Hydronic distribution system that uses heat pumps to heat the water to circulate to in-unit terminal space heating units	x x			x	x
Variable Refrigerant Flow (VRF)		Central heat pump system with refrigerant distribution		x	x	x	x
Packaged Heat Pump - Single Zone System	T.	Single zone packaged units each providing heating and cooling to one zone.	x		x		
Packaged Rooftop Heat Pump		Packaged, all-in-one system including heating, cooling, ventilation air, and return air all in a single unit.			x	x	
Packaged Variable Air Volume (VAV) Heat Pump with Electric Resistance Reheat		Packaged rooftop system typical for small offices across the United States, except with a reversing valve enabling heat pump mode and electric reheat boxes (as opposed to hydronic reheat boxes)	x				
Water Source Heat Pump Systems		Discharges/extracts heat from water flowing in a closed hydronic loop serving four pipe indoor coil units (most likely)		x		х	x
Ground Source Heat Pump Systems	-	Discharges/extracts heat from ground or body of water through an open/closed hydronic loop serving four pipe indoor coil units (most likely)		x		x	x
Large Hotel Only: rooms: Ducted, Single Zone (ASHP), Or Packaged Terminal Heat Pump (PTHP) Non-rooms: Multizone ASHP		ASHP: A single-guest suite heat pump ducted with outdoor condenser PTHP: Reversible zonal packaged air conditioners that provide heating and cooling from the same unit					x

Packaged Rooftop Units Retrofits

Packaged rooftop units are typically used in small to medium sized commercial buildings that are one to two stories and less than 50,000 square feet. This HVAC type represents a huge market and a big opportunity for decarbonizing and reducing emissions in the commercial sector. Summarizing Stet Sanborn at Smith Group, most systems of this type are simple and the least expensive option; they are constant air volume and serve a single zone with a single thermostat, so the electrification retrofit of this system is

"The biggest market if you want to make a move on actually getting gas out of commercial buildings is to target the rooftop packaged unit with easy retrofits." – **Stet Sanborn**, The Smith Group

straight forward – replace the rooftop unit that has an air conditioner and gas furnace with a heat pump that does both heating and cooling, in addition to caping the gas line to the unit. No changes to the distribution system are necessary. Many manufactures make both options – the heat pump system includes a reversible valve so the system can provide heating and cooling. In colder climates they may have to be upsized to meet the heating demand. It is not typical to convert a system from a constant air volume to a variable air volume in buildings that are relatively small, with a single zone type.

John Gautrey of Integral adds (paraphrasing) that there may be some structural work needed to accommodate the heat pump because they have a slightly different footprint than a gas unit. In addition, John mentions that for non-typical commercial buildings that require more outside air, about 40%, (typical is about 20%), you will need to add extra equipment to make sure the coils do not freeze the compressors. The solution for this can be to add an electric heater to prevent freezing and add an evaporator cooler to prevent overheating, but again, this is for non-typical commercial building.

Case Study: Berkeley Mental Health Services Building²²

The retrofit of the city of Berkley's Mental Health Services building is net zero energy, following the city's commitment to environmentally responsible design. Built in 1925, it served as Rainbow Sign, Berkeley's Black Cultural Arts Center, from 1971 to 1977, and now provides mental health social services to adults in Berkley. Integral led



Figure 3: The Berkeley Mental Health Services Building rendering of the retrofit.²³

the MEP design as well as designed signage to educate occupants about the building. The wood framed building was gutted and reprogramed, and underwent a seismic retrofit. Since it is a historic building, there were minimal changes to the envelope, however some insulation was added to improve thermal performance, and a new roof structure was added to support the additional mechanical heating, cooling and ventilation equipment and solar panels. In addition, Solatube daylighting sky lights were installed to lower the lighting energy use and improve the occupant experience.

Noah Zallen at Integral describes the project in more detail in the following paragraph. The existing HVAC system was not functioning while the building was unoccupied for a number of years. The retrofitted HVAC system includes two Daikin Rebel heat pump rooftop packages units that provide 100% outside air with a heat recovery and electric resistance back up, which provide all the heating, cooling and ventilation for the building. There are two strategies to deliver variable air volume: the first is where occupancy is consistent, there is one VAV box for several zones, with each zone having an analog thermafuser that constricts air when it's too cold or opens when the space is too warm. The second is where the zones have a higher density so there is a VAV box for each zone that is digitally controlled based on air temperature and CO2 in

the spaces. This strategy results in a lot less VAV boxes with reheat than a typical application – since it is possible to utilize 100% outdoor air given the building's location and thermofusers allow for not having reheat and smaller zoning. Some challenges to this design that were overcome since it was a historic structure were that the single pane windows on the south side of the building could not be upgraded, so two rooftop units instead of one were used. In 2020, the building has not yet been fully occupied and is undergoing its final HVAC calibration.

This retrofit was a participant in the California Energy Commission research project "Integrated Whole-Building Zero Net Energy Retrofits for Small Commercial Offices", under contract EPC-16-004. The research project developed the Commercial Building Energy Saver, <u>CBES.lbl.gov</u>, a free tool developed to help small commercial projects identify cost effective low energy, ZNE and zero carbon designs in California. Integral Group worked with Lawrence Berkeley National Lab to develop packages of cost effective retrofit measures, which were then demonstrated in the City of Berkeley's Mental Health Services building.

Case Study: Sonoma Clean Power Headquarters²⁴

Another project that utilized Diakin rooftop units with variable air volume delivery and thermofusers at the zone level is the Sonoma Clean Power Headquarters retrofit project. The two story, 15,000 square foot office building was originally built in 1979 in Downtown Santa Rosa. It was retrofitted down to the studs, with all new insulation, all new windows, all new siding and all new mechanical systems. In addition, the project includes it's own microgrid and electrical vehicle charging- which required an electrical service upgrade.



Figure 4: Sonoma Clean Power retrofitting office building.²⁵

Variable Refrigerant Flow Retrofit Solutions

Variable refrigerant flow systems (VRF) can be attractive for commercial building retrofits because they are space compact, and refrigerant piping is flexible and can be piped around a building using less space than air ducts or hydronic piping. Adding both air ducts and hydronic piping to a project can be an expensive alternative. However, in a VRF system leaking refrigerant in long pipe lengths can be harmful to the environment (especially using R410a). With VRF, the refrigerant lines are "charged" on site which leaves more room for error and potential refrigerant leakage. Packaged units on the

"VRF was a common strategy, it has a lot of positives and a lot of negatives. The biggest problem is the refrigerant leakage, and if you look at the data it's really significant. We are tending to move away from it but we have not abandoned it completely. We are certainly not using it as much as we did three years ago, just because of the concerns of refrigerant loss." – John Gautrey, Integral

other hand are factory pressurized and tested for leaks, and they only have a small volume of refrigerant. Although there are potential leakage issues, VRF systems can be a cost effective way to retrofit existing buildings.

Ted, Stet, John and Brandon all say that they prefer not to use VRF – because of the refrigerant leakage global warming impacts. However, there are scenarios that they will use them. For example, Ted mentioned a project in a rural location in Northern California, where there were no contractors familiar with large central heat pump plants, but they were familiar with VRF. In addition, Ted states that they end up putting in VRF systems because it's hard to effectively communicate the global warming impacts of VRF systems (compared to centralized systems), thus a market transformation needs to happen in this space.

Brandon states when they do use VRF, they use it in a "built up" air handler with a dual fan dual duct configuration, typically for smaller commercial buildings (50-100 tons of cooling). Meaning, where instead of using the typical direct expansion (DX) coils you can use VRF coils as the source of heating and cooling. (Ted also mentioned this "built up" strategy as a better way to use VRF). In addition, Brandon states that VRF systems "do not provide any economizing benefits really, and that is one of the major flaws of most VRF systems", especially when in a climate that lends itself to economizing like coastal California.

The most common way to use VRF in a commercial building is to use the VRF system as the source of heating and cooling and pair it with a dedicated outdoor air system. Tacking on heat recovery is a more specialized system, but can reduce the amount of VRF units that you need (see Immix Law Office case study below that uses Ventacity heat recovery ventilators).

Case Study: Immix Law Office Retrofit, Portland, Oregon²⁶

The Immix Law Office was moving to a new building, but was worried about the high energy bills to operate the 12,000 square foot, 1909 constructed building. By installing four Ventacity heat recovery ventilators (HRVs) they were able to reduce their equipment capacity requirements by more than 50%, and ended up replacing the nine very old, packaged rooftop units. They replaced the previous 35 tons of cooling and 43 tons of heating with a variable refrigerant flow (VRF) system with 16 tons of cooling and 18 tons of heating. Indoor air quality was also a high priority for this project because they are located in a high traffic (cars and trains) area, so the ventilation system provides excellent indoor air quality for the building's occupants. The final design includes four zones of ventilation, and eight zones of heating or cooling. Their energy bills to heat, cool and ventilate the 12,000 square foot space range from \$300 to \$700 a month, with outdoor temperatures ranging from 100F degrees in the summer to below freezing in the winter.



Figure 5: The before and after HVAC system of a Law Office retrofit in Portland Oregon. Old rooftop units (43 tons of heating) were replaced (left) with four heat recovery ventilators (right) and a variable refrigerant flow system (center) (18 tons of heating), reducing the buildings heating demand by 50%.²⁷

Case Study: Sitka Public Library, Alaska²⁸

The island village Sitka in Alaska wanted to reduce it's dependance on expensive imported fuel oil while also reducing electricity use on the constrained hydroelectric grid. One of two of the buildings retrofitted was the Sitka Public Library, that replaced its oil boiler with efficient heat pumps, completely getting rid of the need for fossil fuels. The retrofit resulted in their "utility costs nearly cut in half, with money staying in the community rather than paying for imported fuel." In addition the building underwent other efficiency upgrades: super insulation (R-30 walls, R-50 roof, R-20 slab, triple-glazed



Figure 6: The Sitka Public Library in Alaska that fuel switched from a fuel oil boiler to VRF heating system.


windows), 100% LED lighting with dimming, low flow plumbing fixtures and heat pumps for water heating. Heating is now being provided by variable refrigerant flow heat pumps with radiant floor distribution in the large open spaces and wall cassettes in smaller rooms, with a dedicated outdoor air system with 80%+ energy recovery from the exhausted air. Read more on <u>HPB magazine's</u> website.

Variable Air Volume with Reheat Retrofits and Replacing Gas Boilers with Heat Pumps

This section discusses the design strategies to replace gas boilers that provide reheat with electric heat pumps. **"Reheat"** refers to a coil that contains water (Figure 7) or an electric resistance coil (Figure 8) that is in each air delivery box in each zone, that heats the stream of air to the desired zone temperature. **"Variable air volume"** (VAV) means that when the zone is too warm or cool, the air being delivered is either constricted or increased to maintain a comfortable temperature. The

"VAV with Reheat systems are the most ubiquitous commercial system out there for large buildings. If I had to call a percentage out of my head, it would be 85%-90% of every building of scale." – **Stet Sanborn**, Smith Group

typical configuration for reheat systems use a water loop and a gas boiler to heat it.



It is common now for VAV with reheat systems to vary the volume of air, but also vary the temperature of the air using a **supply air reset scheme**. Essentially a reset scheme will look at the demand of the zone and the outside air temperature, then decide the best temperature and air volume to deliver to each zone, this optimizes fan speed and reduces the amount of reheat needed.

Even though variable air volume with reheat is a relatively older solution for building HVAC, it is still considered an efficient way to heat and cooling buildings today and is preferred by both Integral, Taylor Engineering and Guttmann & Blaevoet, for some of their projects. Brandon Gill of Taylor Engineering says "with advancements in efficiency over the last 10-15 years like utilizing dual max VAV logic that was added to the California energy code in 2008²⁹, you can reduce the need for reheat. In addition, in mild climates you can take advantage of "free" outdoor air cooling (economizing) when temperatures are favorable, making this option even more efficient." The engineering firms interviewed were predominately based in California- and Taylor Engineering works in the California San Francisco Bay area where economizing is favorable.

The biggest challenge to retrofitting variable air volume systems with boiler reheat to use a heat pump instead is that the systems were originally designed for 160-180F water delivery temperature- which has been the typical design range for the past 20 years. This is a challenge because typical air source heat pumps produce water only up to 120 to 130F.

Instead of using a gas boiler for reheat hot water, other options include:

- Using a Typical Air-to-Water Heat Pump: Turn down the reheat water loop temperature to 120-130F and use a typical air to water heat pump, with existing fan coils or making minor adjustments to the fan coils. Can provide a backup electric resistance boiler if heat pumps cannot provide enough heat for coldest times of the year.
- Using a High-Temperature Air-to-Water Heat Pump: Use the same reheat water temperature and use a newer air source heat pump. Examples of heat pumps that exist that can produce high temperature water are Mayekawa Unimo Series³⁰ (up to 194F water) and Lync Aegis by Watts³¹ (up to 185F water). Although possible solutions, these heat pumps are newer to the market and are usually more expensive to purchase.
- Using Electric Resistance: Instead of using a hot water loop reheat, utilize electric resistance reheat. This would be for a gut retrofit project where most of the existing system is already being replaced, and this includes adding electrical capacity where necessary in the zone to power the new electric resistance coils. The motivation for this strategy, which was actually the preferred way to provide reheat before gas boilers became more popular, is because reheating with a boiler isn't as efficient as it might seem. There is a huge amount of heat loss through the pipes as the hot water is distributed to the reheat coils throughout the building. The Center for the Built Environment did a study on the energy loss in hot water reheat systems specifically in VAV with reheat. And found that an 11,000 m2 building with 98 terminal reheat coils only used about 21% of the converted gas energy for the reheat can be optimized to be comparably efficient, with the appropriate reset schemes that reduce the amount of reheat needed, so in a project it's not reasonable to replace piping, replacing the boiler one to one with a heat pump can be an effective solution.
- Using a Cascading Heat Pump Configuration (Air-to-Water then Water-to-Water heat pumps): Examples of this strategy are outlined in a presentation by Johan Martensson at Transom Corporation, where he discusses a theoretical system that produce 180F degree water at 30F ambient air with a COP of 2.2-2.4³³. They have designed 16 systems using this cascading strategy (with varying ambient air design and supply temperatures) going from air source heat pumps to water source heat pumps. This strategy is applicable for radiators where temperatures cannot be turned down and in colder climates.

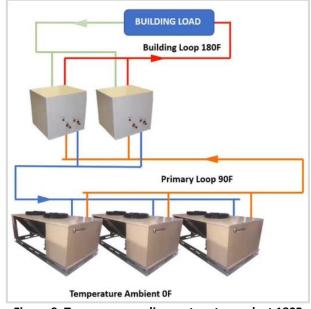


Figure 9: Transom cascading system to product 180F degrees at 0F outdoor air.

Using a Cascading Heat Pump Configuration with Thermal Energy Storage and Heat **Recovery Chillers:** Taylor Engineering writes about their heating strategy for electrification of large buildings, what they name the Time Independent Energy Recovery (TIER) design, that incorporates thermal energy storage and heat recovery to improve existing strategies of all-electric, large building HVAC design.³⁵ In essence, their suggested and preferred approach is to utilize condenser water storage (60-80F) with cooling only chillers, heat recovery chillers, and "trim" air source heat pumps (Figure 10). Alternatively, electric boilers can

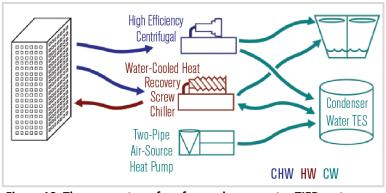


Figure 10: The energy transfer of a condenser water TIER system, as outlined in Taylor Engineering ASHRAE article.³⁴ (TES = thermal energy storage)

be used as the trim heat source instead of air source heat pumps, where space is limited. (Note that large water storage tanks can take up a lot of space, so utilizing storage is more applicable to new construction).

Case Study: Typical Air-to-Water Heat Pumps: Two Sister Buildings in Mountain View, California

Reinhard Seidl discusses one of his electrification projects of two buildings located in Mountain View California. The two buildings were similar in their original design – with large air-cooled packaged units on the roof, with chillers and boilers suppling the heating and cooling to the building's spaces. One building had two 60-ton chillers and the other had three 60-ton chillers, both with a boiler providing reheat.

"In most cases typical heat pumps that can produce 120-degree water will actually work fine in buildings with an existing boiler reheat system, as long as they have two row coils, which most buildings do." – **Reinhard Seidl**, Taylor Engineering

Both buildings retrofitted to use heat pumps instead of a boiler for their reheat systems. One used a heat recovery 4pipe heat pump, and one kept their original chillers and went with a heating only heat pump. In the building that kept the heating and cooling as separate heat pumps – it was found that it was a less expensive strategy to replace the air-cooled chillers on the roof with newer, more efficient ones because they were at the end of their life - than going with a 4-pipe heat pump.

Analysis was done to determine the best route to retrofit the systems and initially there was some hesitancy from the design team to use heat pumps for heating. The main issue was that the reheat water loop was designed for 180F water, and the new heat pumps can only provide 120F. So in April, the design team did a turn down test, and turned the water down to 120 F to see if the spaces were still getting the optimal temperatures at each zone and if the existing coils can deliver the heat needed through a typical morning warm up test. The test went well, and the lower temperatures could provide sufficient heat, and it only lengthened the warm up cycle of the buildings by about a half hour. From this test they found that some zones needed maintenance on their coils (bad actuators on their reheat valves) and this was the only reason that any zone was too cold. As an aside, Reinhard Seidl states that older systems were actually designed for atmospheric boilers that have to operate at 180F or they will corrode at lower temperatures (unlike stainless steel condensing boilers today). In reality, the coils themselves only need a temperature difference of 30 degrees, so in theory you can supply water down to 90 degrees.

The next big decision of the design team was to decide whether to provide a back up electric resistance water heater as well. From Taylor Engineering's experience it is typical that a heat pump will carry the load most of the time, and the electric resistance heater will boost the capacity when temperatures are low. Based on the turn down test it was

determined that they would not need electric resistance back up, however the design team did all the engineering checks and determined there was enough power if the client would like to put in electric resistance back up at a later date.

In the several projects that Taylor Engineer has done where there is an existing boiler reheat system – they have successfully been able to turn down the hot water loop temperature, so long as the coils at the zones have two rows, which all the projects they have worked on do. Where you may need to make a change to a VAV box, Reinhard states, that "it is not that difficult to take the box apart and put an oversized coil in it with two duct transition pieces and basically give it a bigger coil in case it needs it." However, he says, "in most cases typical heat pumps that can produce 120 degrees will actually work fine in VAV reheat buildings as long as they have two row coils." In the case where you have single row coils, which is not as common, you would have to retrofit each VAV box, which would be costly but a manageable.

Adding to this, Brandon Gil of Taylor Engineering states (paraphrasing) that most systems have been oversized in California and will have two row coils already and two row coils are typical for manufactures to offer. Also, newer high efficiency condensing boilers are more efficient with lower incoming water temperatures, so two row coils are typically specified for these as well. Brandon Gil of Taylor Engineering says, "adding three or four row reheat coils is generally a viable retrofit strategy for a lot of buildings" and the additional static pressure added to the air handler is usually not a problem because most engineers are conservative when designing their supply fans.

Case Study: A City College in Northern California

John Gautrey of Integral's perspective on boiler retrofits is that it is tough in a partial retrofit but it can be done. He discusses one project they are working on for a City Collage- they want to electrify to an all-electric central plant by replacing their existing boilers with heat pumps. The main issue they wanted to avoid was to not have to renovate each building to accommodate the lower temperatures that heat pumps provide. The solution for this was to look at each coil individually- by running analyses with the manufacturer under the new operating parameters to make sure the coils could handle the new flow rates. With this and tweaks to the temperature of the central plant, they were able to show that heat pumps will work without a lot of modifications to the existing equipment. The only equipment they did have to change were some of the piping controls valves, but that was all. John attributes the less invasive retrofit to the fact that coils are typically oversized in the more temperate climates of California, so the existing system was able to provide enough heat even at lower temperatures. In addition the heat pump central plant at the College can also recover waste heat from the chilled water system to generate hot water, which increases the central plant efficiency. John estimated that "pushing the chilled water temperature up and the hot water temperature down makes the plant exceedingly efficient, you can get COPs up to 7.0", however you are limited in what recovery temperature you can get.

Case Study: Office to Laboratory Retrofit

Typical VAV with water loop reheat HVAC systems are becoming common again for retrofits, particularly retrofits where the existing building is being deeply retrofitted and gutted, so it is like a new building. Often a "gut" retrofit is motived by a major occupancy and building type change- along with this it is typical to replace all the interior furnishing and take out the existing mechanical work. For example, a medical company is retrofitting one of their buildings from a traditional office building to a lab building, so the new building required new mechanical systems and new zoning. For this project the mechanical system chosen was a conventional variable air volume with reheat, with an advanced heat pump central plant.

Case Study: Vancouver City Hall 4-pipe heat pump retrofit (2014-2017 Phase I, Phase II and Phase II ongoing)³⁶

The Vancouver City Hall campus has retrofitted its facility with a highly efficient Air Source Heat Pump (ASHP) for space heating and cooling and domestic hot water. As stated in the study, The City of Vancouver has "plans to achieve 100% renewable energy and zero emissions in its own facilities by 2040". The following list are three pillars that were focused on as stated in the case study:

- 1. Build new City-owned facilities to zero emissions standards from 2018 onwards
- Upgrade existing facilities to make them more energy efficient and converting natural gas to high-efficiency electric heating



Figure 11: Vancouver city hall and the Aermec 4-pipe heat pump installed and being installed with a crane.

3. Connect close-by civic facilities to low carbon Neighborhood Renewable Energy systems

Another major reason for the retrofit of the City Hall campus was for seismic safety issues. The retrofit is divided into three phases (Phase I, Phase II, and Phase III). During Phase 1 of the project, which was develop between 2014-fall of 2017, included demolition on the East Wing and evaluation of different heating and cooling systems. A few heating and cooling systems such as, "a helical rotary chiller with fluid based cooling tower (a like-for-like replacement), an air-cooled chiller, and air-cooled chiller with a desuperheater, and a heat recovery air source heat pump (ASHP)" were evaluated in 2015. In 2016 the ASHP was decided on as the most energy efficient solution. Demolition of the East Wing was completed in 2016 and by 2017 the new ASHP was installed.

The City of Vancouver selected the AERMEC NPR ASHP for their space heating and cooling source and DHW preheat. This system was ultimately selected for the following reasons. Due to it's heat recovery, this specific model is very efficient with a Total Efficiency Ratio TER of 6.3. In addition, this system was selected due to it's capabilities to simultaneously and independently be used to provide space heating, space cooling, and DHW and it had been successfully installed in another building and tested.

The systems design for the Vancouver City Hall is a four-pipe system with the AERMEC ASHP as the main heating a cooling source. As the study states, "The equipment has four different operating modes: it pulls heat from the air or from the air of from the cooling loop and sends the heat to either the space heating or DHW system; excess heat can be rejected to the air". However, the design does have its limitations during very cold weather. The supply water temperature that is delivered by the ASHP is much cooler than the building's distribution system hot water supply temperature. During this cool weather a gas boiler is used for back-up heat.

The total cost of installation for the system was \$534K with an additional fee of \$138K for the ASHP equipment, installation, adding DHW preheat, piping, and controls. The life span of the system is expected to be 15 to 20 years. For the first two phases, the retrofit of the project estimates to decrease the annual consumption of natural gas by 45% and electricity use increased by 6%. The annual energy cost savings is \$20,000 for Vancouver City Hall and the GHG emissions is expected to decrease by 34%.

Modification and calibration of the system will be done during Phase II. In Phase III the ASHP heating and cooling system will be completed, and, in this phase, a Dedicated Outdoor Air System (DOAS) will be installed in the entire building. Phase III may be completed by 2030.

Case Study: (New Construction) Bay Area Laboratory, heating load electrification³⁷

A study done for a new laboratory project in the Bay Area has summarized the energy efficiency measures to take to fully electrify the building. The building is a 7-story mix of "60% laboratory space and 40% office space" (Gilles and Gunther, 2021). The building is mostly heating dominated due to the Bay area mild climate and a larger percent of laboratory space. Therefore, high air change rates for laboratory spaces is needed, 100% outside air (OA), and reheat will be provided at each zone.

The initial design included a high-efficient gas-fired boiler to provide hot water for space heating and domestic hot water (DHW) until the design team further investigated the steps necessary to electrify the systems in the building. They also integrated energy efficiency measures such as, "high-performing window glazing and wall construction, decoupled ventilation and space conditioning for the office spaces to reduce reheat loads, auto sash closers on fume hoods, and variable flow rate exhaust fans with exhaust air velocity and plume height varied based on measured wind speed" (Gilles and Gunther, 2021). Electrifying the DHW system was an easy modification as the design team switched from a gas-fired water heater to an air source heat pump (ASHP).

As for space heating and cooling, the initial sources of space cooling and heating systems were water-cooled chillers and high-efficient gas-fired boilers. The Design team's analysis found that "air source heat pumps would have provided a better method of electrification, however when compared to California's Title 24 Energy Code, air source heat pumps still would result in and energy penalty when compared to the Code baseline" (Gilles and Gunther, 2021). Further analysis was done using annual heating and cooling load profiles and was discovered that 48% of the annual heating demand would be electrified by using a heat recovery chiller. **Ultimately, the design team was able to electrify more than 99% of the annual heating demand by incorporating a heat recovery chiller with energy recovery from the exhaust air.** A small electric boiler was included to provide the remaining heating demand. The changes have not only reduced the amount of energy consumed, but from the study the found that it was, "water efficient as it eliminated cooling towers completely from the project" (Gilles and Gunther, 2021).

Case Study: The University of California and Stanford University

In 2019 the 137 million square feet of University of California buildings will no longer use fossil fuels in major retrofits, nor in new construction at any of the ten campuses. By 2025 the entire UC system will be carbon neutral—6000 buildings. Silicon Valley's Stanford University has already electrified most of their campus of 12 million square feet of buildings with a central water source heat pump with one hot storage tank and two cold water tanks. The heat exchanger produces hot water by pulling heat from groundwater, reducing heating energy needs by 93%, and the combined efficiencies of the new system reduce water use by 70%.⁴⁰ The system is so efficient because it utilizes a significant amount of heat recovery, a yearly profile in the figure below shows that most of the campus's load is met by heat recovery.

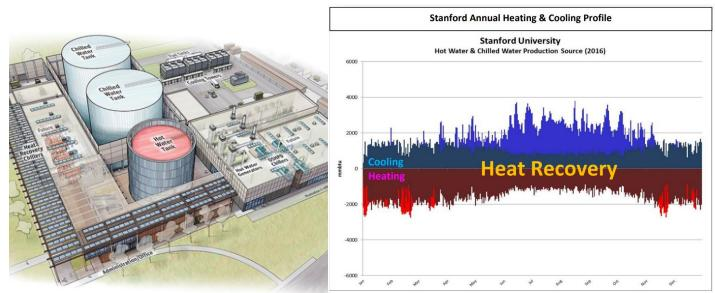


Figure 12: The Stanford Energy System Innovation (SESI) diagram³⁸ and the annual heating and cooling profile.³⁹ A Pocket Guide to All-Electric *Retrofits* of Commercial Buildings Redwood Energy

Additional All-Electric Commercial Retrofits⁴¹



The Exploratorium: Science Museum San Francisco, CA, 200,000 sq.ft., ZNE expected Architect: EHDD, MEP: Integral Group



LinkedIn: Office Sunnyvale, CA, 40,000 sq.ft., Architect: Studios Architecture, MEP: Integral Group



415 N. Mathilda: Office Sunnyvale, CA, 33,750 sq.ft., NZE, Zero Carbon, Architect: Studio G, MEP: Integral Group



380 N. Pastoria: Office Mountain View, CA, 42,000 sq.ft., NZE, Zero Carbon, Architect: WRNS Studio, MEP: Integral Group



Pier 70, Building 12: Muti-use San Francisco, CA, MEP BOD: Point Energy Innovations



435 Indio: Office Sunnyvale CA, 31,000 sq.ft., ZNE, Zero Carbon, Architect: RMW, MEP: Integral Group



AP+I Office: Office Mountain View, CA, 14,300 sq.ft., NZE, Zero Carbon, Architect: AP+I, MEP: Integral Group



IBEW Local 595: ZNE Center San Leandro, CA, 46,000 sq.ft., NZE, Architect: FCGA, MEP: ACCO

Heat Pump Water Heating in Commercial Buildings

This section was developed from interviews with Evan Green a Research Engineer at Ecotope, and Brain Culler the General Manager of Small Planet Supply, and discusses the best practices of centralized heat pump water heating for domestic hot water (DHW) in commercial buildings.

The biggest benefits of using HPWHs for DHW in commercial buildings is the ability to electrify the water heating load, therefore reducing a building's greenhouse gas emissions by not using gas boilers. HPWHs are also much more efficient – they are roughly 300% more efficient than gas boilers and electric resistance water heaters, which can decrease operating costs. In addition, Evan Green at Ecotope states that, "the inherent storage that's paired with heat pump water heaters provides capabilities with load shifting as well." Meaning that electricity use can be shifted to when electricity prices are lower at different times of the day by storing hot water to use at the desired times.

When regarding water based commercial space heating systems, space heating and domestic hot water heating (DHW) in commercial buildings are typically divided in two systems. DHW typically is a different system because potable water requirements can increase system costs, so it can be cost effective to have a smaller system dedicated just for domestic hot water. Also, the temperature requirements have historically been different as well, many commercial buildings that use hot water for space heating use temperatures up to 180F, where water for domestic hot water is usually around 125 to 140F. This leads to commercial buildings generally needing smaller capacity of air to water heat pumps for domestic water heating than the size of heat pumps they need for space conditioning. There are advantages and disadvantages for combining and separating the two heating functions, and both Evan and Brian have seen systems designed both ways. The focus of this section is on dedicated HPWH systems for domestic hot water production.

Challenges with retrofitting HPWHs

There are three major challenges with retrofitting heat pump water heaters, from a design perspective. **Space** – When designing a HPWH system to match the previous heating capacity of the gas system, this usually results in more devices to provide the required amount of heating, and they are usually larger in size than gas boilers. In addition, centralized large HPWH systems require a lot more storage, so fitting the extra storage tanks and the heat pumps themselves in an existing mechanical room can be a challenge. **Electrical capacity** – the existing mechanical room electrical panels are sized for the electrical load of the boiler, and whatever miscellaneous loads are in this room, like lights and outlets, so often times a panel upgrade is needed, or "you have to do a lot of critical thinking on how much heat pump you can actually install based on the existing electrical capacity", says Evan. **Air flow requirements**– HPWHs also require enough a good amount of air flow to sufficiently pull heat out of the air. Existing boilers typically have a flue going out of the building, but these are generally not big enough. A solution for this is to locate the heat pumps outside, but if they are on the roof, then you must consider the additional weight that the roof was not designed for, which can introduce the need for a structural engineer. From the owner's perspective, the capital cost for a new heat pump water heater can be a major prohibiting factor as well. However, recent incentives in California have expanded their reach, so utilizing them can make HPWHs more accessible for more owners.

Solutions to HPWH Retrofit Challenges

The shortest-term solution for these challenges is a recent innovation in the industry called "skid" packaged HPWH systems. This is a factory-built packaged HPWH system that includes the heat pumps, storage, and the enclosure they require. They are pre-plumbed and wired, so you can place them outside on top of the building or next to it. This speeds up the retrofit process and reduces the amount of engineering needed by contractors by providing a more plug and play solution. The packaged design also allows designers who aren't familiar with the nitty gritty of HPWH design to specify them in their projects. A few products available are shown in Table 4 below. There are some challenges with skid systems, like having a constrained overall dimension that now needs to fit at the project site somewhere. The applicability of these systems depends on the project itself, and maybe a decentralized custom solution is more appropriate.

Table 4: Available packaged heat pump water heater "skid" systems.



In talking with Brian Culler of Small Plant Supply he discussed how their skid system will address these challenges. A long with being able to place the packaged system on the roof, it can also "simplify things with a single electrical drop for the skid, it can make it easier to find a power supply and may not require another electrical panel to be installed. They can find electrical capacity elsewhere in the building and run a feeder

"Our standard waterdrop configuration has a primary storage, a swing tank, mixing valve, circulator pump and heat pumps. So, they have everything, the whole hot water plant and mechanical room are on the skid with controls, so you can set it, connect the water pipes and electrical and its ready to go." – **Brian Culler**, Small Planet Supply

line to our panel." In their particular skid system they use the ECO2 heat pumps by SANCO2 so it they can "distribute multiple plants throughout the building instead of just a large central plant, which distributes the equipment but also the electrical load, and maybe doesn't have to fit in the traditional mechanical room." As an example, they had a project that broke their centralize water heating network and system in half, so one skid was on the roof and one was in the basement.

Small Planet Supply provides redundancy by using electric resistance in the swing tank, that can back up the heat pumps by providing more capacity for the system when necessary or provide hot water if all the heat pumps malfunction. In addition, because they use multiple smaller units (the ECO2 heat pump), this creates redundancy as well, if one heat pump goes offline, then there is still the bulk of the generation capacity available. Brian Culler also points out that because the SANCO2 ECO2 heat pumps have been used for residential applications for so long – it has made them very reliable and easy to apply to commercial applications, because there is little to no maintenance on them. Another benefit of the modular design is that if one heat pump needs maintenance, any contractor can drop in a new replacement unit, without having a specialized contractor to come to the site, open the machine, and work on the specific components. The modular design also allows their skid to be applied to "a single bathroom up to entire buildings" says Brian. The "smaller output units give us a lot more flexibility in the output capacity, so we can match it to any small to medium sized building in a single skid system, and large buildings would take a couple skids." Small Planet Supply works with their clients from the "initial inquiry to the installation through the verification and startup of the system" and will work with the client to select the right sized skid or help develop a custom solution.

Best practices of HPWH Design

Using heat pumps to provide space cooling dates to the 1920s, for space heating to the 1940s, but using compressors to heat domestic hot water for cafeterias, apartment complexes, dairies⁴⁷ and other large uses dates only to the 1970s, and has advanced further in Asia where efficiency is more valued. Consequently, there is less familiarity among North American designers of the products and practice for designing commercial hot water systems using heat pumps. Below is helpful guidance from the engineers at Ecotope of Seattle, the most experienced designers of central domestic hot water heat pumps in North America.

Heat pumps are not boilers. Do not oversize the central heat pump up to the same recovery rate and capacity as a boiler, this leads to both higher construction costs and equipment failure. Correct sizing of a heat pump water heater will consider longer recovery times and thus include more water storage. Utilize Ecotope's <u>Ecosizer</u> to size your project's heat pump water heater system. The calculator provides the proper sizes of storage and of heating capacity of the heat pumps.

"The challenge when replacing a boiler with a heat pump when it comes to sizing, contractors will say that there is a 400,000 BTU boiler so we are going to replace this with a 400,000 BTU heat pumps, they find that they need 8 or 9 heat pumps to replace this one boiler, when in reality you have to flip the sizing on its head and size it specifically for a heat pump water heater." – **Evan Green**, Ecotope

Design Conditions, Heat Pump Selection, and Electric Resistance Backup

The correct design of the HPWH system also depends on the climate of where the building is located, and the type of heat pump the project is using. For example, HPWHs that use CO2 as the refrigerant can operate in much lower temperatures. As an example, a building that has a 99.6% design temperature of 32F, using a CO2 heat pump you can meet the

Use the **Ecosizer** to design heat pump water heating system for your <u>Multifamily</u> project: https://ecosizer.ecotope.com/sizer/

demand at this design condition, but with another type of heat pump that stops working at 40F, you will need electric resistance back up to meet the demand of the building for a few hours out of the year. Adding to this, and summarizing a <u>presentation by Yohan Martensson of Transom Corporation</u>, choosing the right design conditions depends on the project – he gives an example where a project changed it's design temperature from 15F to 25F, which reduced the heat pump capacity needed by 34%. There were only 63 hours out of the year they needed additional capacity so the design decided to go with a backup electric resistance boiler for these additional hours, which ended up being a more cost effective strategy. (Note that Yohan was referring to an HVAC system design, but these sizing best practices can be applied to both HVAC and DHW systems)

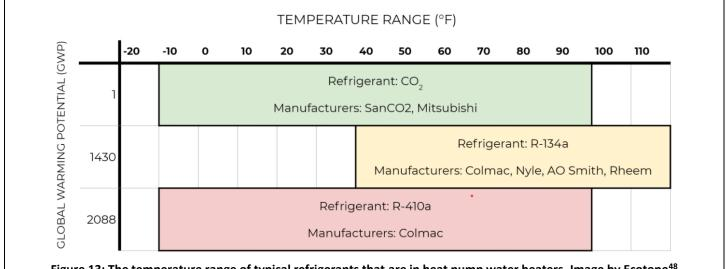


Figure 13: The temperature range of typical refrigerants that are in heat pump water heaters. Image by Ecotope⁴⁸

Split the pipe recirculation heat loss load from the usage load. Temperature maintenance of the recirculation loop can be a high energy use in large hot water systems, where the piping network sprawls throughout a large building. Separating this load from the primary hot water heating creates a more efficient system by improving thermal stratification across A Pocket Guide to All-Electric **Retrofits** of Commercial Buildings | Redwood Energy 24

the storage tanks of the system. This separation of duties allows the heat pumps to receive their optimal temperature of water. Separating the recirculation heating load can be done with a "swing" or by a "parallel loop" tank (Figure 14).

In the context of retrofits, if you have an existing system that is still in good working condition, you can use it as the swing tank system. This can be a good strategy to build comfortability with the new heat pump technology for some building owners. In the end the system will still be using gas, but much less, and be an overall much more efficient system.

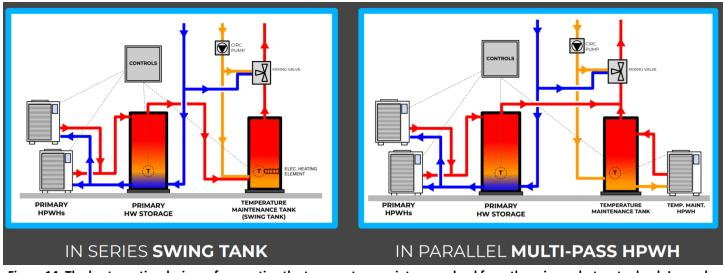


Figure 14: The best practice designs of separating the temperature maintenance load from the primary hot water load. Image by Ecotope.⁴⁹

Temperature maintenance of recirculating water is an ideal task for "multi-pass" heat pumps that handle 110F incoming water (e.g. Aermec, Daiken) and perform 10F temperature bump-ups. Meeting primary peak loads is a task best done with a "single pass" heat pump (e.g. Sanden, Colmac) that uses cold incoming water, not recirc water, to efficiently lift temperatures from 50F to 150F, examples of both are show in Figure 15.




Figure 15: The categories of heat pump water heaters, multi-pass, single-pass and single- or multi-pass. Image by Ecotope.⁵⁰

Provide redundancy in heat pumps and choose electric resistance storage tanks for a durable, dependable design for the eventuality that system components need maintenance. Using 2-4 smaller heat pumps provides more resilience and staging opportunities than using a single large heat pump.

"Until there is more reliability and repeatability in heat pump water heater systems, electric resistance is pretty important. It's worth to have that extra back up so occupants have hot water 365 days out of the year, as they deserve." – **Evan Green**, Ecotope

Reduce pipe surface area to greatest extent possible. Insulate remaining pipes with 1"-4" of foam, depending on space availability. Insulate tanks to at least R-19, same as an outside wall, due to the even more extreme heat loss than found in a wall. In addition, utilizing more efficient pipe sizing methods can significantly reduce pipe sizes and heat losses, like Appendix M of the Uniform Plumbing Code. (Note that Appendix M is for single family and multifamily homes, but it still highlights the importance of right-sizing piping).

Install "heat traps" on both hot and cold water sides of storage tanks to prevent migration and mixing.

Design diagnostics into crucial points in the heat plant and distribution system—electrical gauges to measure power quality, temperature gauges to monitor heat gain and loss, and control valves on the discharge side of pumps to measure pump flow. It is typical that a system will be malfunctioning (whether HVAC or water heater, etc), without the use of monitoring equipment it can be hard to pinpoint issues or know there are issues to begin with. Have the appropriate alarms set up so you know that the heat pumps are not functioning.

Collaboration with the Manufacturers. Another key element of a good HPWH design is the collaboration between all parties involved in the project – the manufacturers, the project engineer, and the building owner and maintenance staff. This suggestion was echoed by Evan and Brian both.

Sizing HPWHs for Commercial Buildings

Commercial buildings present a somewhat harder challenge to design HPWH systems because there is less known about how water is used within them. For multifamily buildings, there have been quite a few studies on their hot water use, so you can better predict the water use patterns. In Evan's words this means that "your sizing can be a lot more well-tuned in multifamily buildings, you can hone in exactly how much storage you'll need for peak usage rates, as well as how much recovery you need to recharge your storage tanks for the next peak usage

"For com buildings we don't have as much data, so depending on the building and occupancy type, your usage profiles can be totally different. People are more likely to size off of the peak hour, according to ASHRAE, that are used to size boilers, that gives you a really high recovery rate, but with the proper amount of storage, you almost never need that much capacity with a heat pump. There are a lot more unknowns around commercial buildings and finding that sweet spot between storage and heat recovery." – **Evan Green**, Ecotope

event." The solution to this, that engineers typically apply, is to size conservatively. One method is to consider the worst case peak hour and then look at how much storage and heat pump recovery you need to satisfy this for three hours, which is a relatively conservative approach.

AO Smith (a leading HPWH manufacturer) has developed a tool they named <u>Pro-Size</u> to size a HPWH for commercial buildings. You start by choosing your building type (hotel/motel, school, office, restaurant, car wash, laundry, etc.). Then you enter in a metric that describes the hot water use of the building - for example in a restaurant its meals served per day, number of sinks, and other fixtures, and for and office it's the number of occupants, bathrooms, water fountains, etc.

Use AO Smith's **Pro-Size** tool to help design heat pump water heating system for your <u>commercial</u> project: http://www.hotwatersizing.com/Application.aspx

Looking at a restaurant example in more detail, Figure 17 shows the inputs for the Pro-Size calculator. The result of these inputs is the design suggestion to use one AHPA-125 Air Source HPWH, that will meet the demand down to 45F ambient A Pocket Guide to All-Electric **Retrofits** of Commercial Buildings | Redwood Energy 26

air temperature, and to use storage of 500 gallons at 140F (example of AO Smith's products would be one TJVT-500A, and two TJV-250A tanks) (Figure 16).

	Application Data
	Temperatures Cold Water Temp: 50 °F Stored Water Temp: 140 °F
	Peak Demand Period: 1 HOURS
	Unit Application Loads Meals Served: 0 Vegetable Sink: 1 Single Pot Sink: 0 Double Pot Sink: 0 Triple Pot Sink: 3 Pre-scraper (open type): 0 Pre-flush (hand operated): 2 Pre-flush (closed type): 0 Bar Sink: 0 Lavatories: 5 Mop/Slop Sink: 2
	Dishwashers View equipment lists Model 1 - Quantity: 1 Capacity: 47 USGPH @ 140 •F Model 2 - Quantity: 1 Capacity: 18 USGPH @ 140 •F Pot Washers View equipment lists Model 1 - Quantity: 0 Capacity: 0 USGPH @ 180 •F
	Model 2 - Quantity: □ Capacity: □ USGPH @ 180 •F Additional Load and Intentional Oversize Additional Load: □ USGPH (@ stored temp) Design Oversize □% ✓
	Load Summary
	Peak Demand: 515 USGPH Temperature Rise: 90 °F 180 °F Demand: 0 USGPH
Figure 16: AO Smith AHPA-125 air source heat	Figure 17: The inputs for AO Smith's Pro-Size heat pump wat
pump and two TJV-250A hot water storage tank.	heater sizing tool for a restaurant.

In smaller commercial buildings where there isn't a lot of water consumption you can use residential type water heaters, AO Smith has a water heater that is integrated (the heat pump is connected to the storage tank), that has 119 gallons of storage that is bigger than residential sized tanks. In addition, where you may have even less hot water use, the use of under sink, tankless or mini tank water heaters can be used, for example in an office bathroom. Another added benefit of using HPWH's is that they can actually cool the space that they are located in, so for a smaller kitchen example, a residential type water heater or the AO Smith water heater mentioned above can actually cool the room it's located it.

Case Study: Arthur Erickson Place, Vancouver BC⁵¹

The Arthur Erickson Place is a 26-story large office tower in downtown Vancouver, Canada, built in 1968 and retrofitted in 2019. The building is LEED platinum certified and retrofitted its gas-fired domestic hot water boiler with a CO2 based SANCO2 heat pump water heater system, and won an international Innovation in Sustainability competition hosted by one of its building owners, Kingsett Capital in 2020. After the success of the domestic hot water conversion, Colliers (the property management company) and SES Consulting (the lead mechanical consultant) are now working on a zero-carbon retrofit plan for the rest of the building. Read the full case study online at <u>ZEBx's</u> website.



Figure 18: Arthur Erickson Place (left)⁵², the original gas-fired hot water boiler (center left), and the electrified heat pump water heater plant storage tanks (center right) and CO2 heat pumps (right).

Additional Case Studies by Small Planet Supply

(Note this was before the development of their skid system)



Walter Gage Housing, University of British Columbia Vancouver BC; 50 unit Apartment, Boiler Replacement, ~2,000 gallons/day usage, (6) SanCO2 heat pumps; new storage and swing tanks. Image⁵³



Northwest School Seattle, WA; 27 unit Dormitory; Boiler replacement; ~1,500 gal/day usage, (4) SanCO2 heat pumps, (1) Existing 200 gal tank re-used, new 83 gallon swing tank. Image⁵⁴

Case Study: (Multifamily) Bayview Tower, Seattle, WA

Bayview Tower in Seattle Washington, originally built in 1979 and with 100 low-income public housing units, is serving as a demonstration project of the <u>Origin</u> heat pump water heater system that was designed by Ecotope and assembled on a skid by Steffes. The Origin system is a large-volume packaged heat pump water heater system that contains a Mitsubishi CO2 heat pump, storage tank, swing tank, pumps, valves, and controls, everything you need for a plug-in-play water heating solution, and varies in its components based on the building it's assembled for. This new water heater design approach standardizes and simplifies heat pump water heating installations, reducing costs and commissioning errors. The original electric resistance water heating system at Bayview Towers was kept in place as back up to the Origin system. For this building, the primary storage is within the Origin skid, and the existing storage tank is being used as the swing tank. The system's performance will be studied for a year, it is expected to reduce the energy use compared to a conventional system by 59%. Read more about this case study on the <u>Advanced Water Heating Initiative's</u> website.



Figure 19: Bayview Tower in Seattle (left)⁵⁵ and the Origin heat pump water heater skid system being installed (right)⁵⁶.

Case Study: (Multifamily) Elizabeth James House, Seattle, WA

Another case study by Ecotope is the Elizabeth James House in Seattle, Washington which is a four story, 60 unit lowincome senior apartment building built in 1968.⁵⁹ This project had a central plan of four ECO2 heat pumps, with three existing 120 gallon tanks in a series swing configuration. In addition, the system kept the three electric water heaters, and a 175 gallon swing tank was installed.



Figure 20: Images of the heat pumps⁵⁷ at Elizabeth James and the building itself⁵⁸

Additional Case Studies by Colmac⁶⁰

Colmac has been a leading company in the implementation of heat pump water heaters in commercial buildings. Over the years, Colmac had led many installations of their systems in commercial spaces, with a majority being hospitals, clinics, schools, and hotels.



Clark Regional Medical Center, Kentucky



Franklin Monroe School, Ohio



Maluhai Hospital, Hawaii



Mount Caramel Hospital, Washington



Fort Bragg, North Carolina



Pikeville Medical Center, Kentucky



Berea College, Kentucky



Forrest Road School, Illinois



VA Hospital, Kentucky

Seeing this potential, Colmac has also installed a number of their systems in various hotels across the country, but specifically in Hawaii where temperatures are favorable for heat pump water heaters and electricity is the main heating fuel source since access to gas is limited on Hawaii's Islands.



Alohilani Resort Waikiki

Park Shore Hotel

Scenic Towers



Kitchens in Commercial Buildings

Celebrity Chefs Talking About Their All-Electric Kitchen Retrofits



"Technology becomes a very powerful, creative tool for us. It gives us more ways to manipulate the food in unexpected and new ways. It just becomes a creative outlet for us."⁶¹

-3 Michelin Star awarded Chef Grant Achatz, co-Owner of Alinea in Chicago, USA. Also awarded Best Restaurant in the United States in 2006 by Gourmet Magazine.



"I never thought after 20 years I'd be standing in a kitchen like this...**It's absolutely amazing**."⁶²

-3 Michelin Star awarded Chef Heston Blumenthal, owner of The Fat Duck, in his all-electric kitchen near London, England. Also awarded Best Restaurant in the World in 2012 by Restaurant Magazine.





"I designed the kitchen myself. It's a gastronomic theater. It's very open, so we can meet the guests and they can see that we enjoy our work."⁶³

-3 Michelin Star awarded Chef Rasmus Kofoed, co-Owner of Geranium in Copenhagen, Denmark. Also awarded the Bocuse d'Or in 2010.





"We made the switch to induction as we wanted to make our chefs' lives easier and keep a low turnover of staff. **Our chefs experience far fewer burns using induction**, and **cleaning is easier too**. The induction unit, in particular, has allowed us to serve guests at a significantly faster rate, which is especially useful in the West End with the high number of pre-theatre diners. Overall,

the new induction technology has helped to simplify the job."64

-Head Chef Alex Povall of Oystermen Seafood Bar & Kitchen, London, England. Awarded Best Restaurant in London in 2019 by both the London Lifestyle Awards and The Observer Food Monthly Magazine.

Electric Kitchen Benefits for Pizzerias, Taco Shops, Soup Kitchens, Burger Joints, Sandwich Stores, School Cafeterias, Gas Stations and Corner Markets

"This equipment is very valuable where you cannot penetrate the walls or ceiling to put a whole new ventilation system in, or you just don't have the space any more." -Andre Saldivar, Senior Engineer at the Foodservice Technology Center of SoCal Edison.

A challenge for entrepreneurs opening up a new restaurant in an existing building is meeting legal requirements for ventilating out the gas combustion pollution. But up to two pieces of electric kitchen equipment from the following list do not require any ventilation system, and many of them are multi-purpose so they can support an entire new menu (see McDonalds' breakfast menu case study below).

- Rapid cook ovens (e.g. bar food, pizza, cookies, pot pies, Subway sandwiches, etc.)
- **Conveyors** for steaks, burgers, bagels and more
- Panini/clam shell grills for sandwiches, tortillas, rolls, etc.
- Coffee roasters
- Rice cookers
- Bagel toasters
- Rotisseries
- Hot dog and corn cob warmers
- Hot plates and countertop induction cookers
- Convection ovens (12 kW or less), Portable ovens (cook-andhold, infrared and microwave ovens)
- Popcorn poppers
- Rethermalizers (max temp of 250F)



Restaurants like McDonalds have found they can diversify their menu by adding compact ventless combination ovens to their existing kitchens, allowing them to expand their offerings without expanding the kitchen. In 2018 the Director



of Operations of eight McDonalds in West Virginia, Randy Westfall, celebrated the new combination ovens in a post-retrofit article on his effort to create a "McDonalds of the Future" in the Times West

Virginian: "We can cook our eggs, bacon, chicken, dessert items — pies, biscuits, things like that."⁶⁵





Andrew Cherng (Masters in Mathematics) and Dr. Peggy Cherng (PhD of Electrical Engineering) met in Kansas in the 1960s during their undergraduate studies, and in 1982 they cofounded their first Panda Express in Pasadena, CA. Their mutual love of technology led them to innovate as they grew to more than 2000 restaurants⁶⁶, including most recently the adoption of **induction warming pans** beneath



the serving dishes to eliminate the risk of steam burns to employees, improve food quality, reduce cleaning labor, lower utility bills, and eliminate the water use and plumbing needs of non-induction warming pans.⁶⁷



Hiroaki Aoki started the first Benihana Steak House in New York City in 1964, and it has grown to 116 restaurants. Jokes, juggling knives, flipping shrimp into diners' mouths and slicing ingredients in the air are all part of a performance style of cooking "teppanyaki," Japanese/American steak meals ("yaki") prepared on a



"teppan" (steel grill), first innovated in Tokyo in 1945 for feeding post-war American soldiers and brought to the U.S. by a 25 year old Hiroaki Aoki and his father.⁶⁸ The Beatles and Mohammad Ali helped make the restaurant famous, and recently it is

has earned a new distinction, converting the gas teppan grills to **electric resistance and induction grills**, which can cook meats faster, hotter and more efficiently than gas teppan grills, while reducing the risk of uncontrolled fires—their famous onion ring volcano (see picture) does not need to be even more dangerous!



New York State is home to many fine dining establishments that take advantage of the greater ease of using electric cooking equipment when retrofitting a commercial space into a restaurant. From the traditional griddles at Wallflower to the induction woks at SOLA, from induction heated Mongolian hot pots to the electric deep fat fryers at Rucola, examples abound around New York City of restaurants that have retrofitted commercial spaces with electric kitchens produce more food, at faster speeds, with greater controllability and less air conditioning than gas-burning commercial kitchens. The Big Apple is moving fast to electrify, with former Mayor de Blasio committing to retrofitting all buildings, including commercial kitchens, to carbon neutrality by 2030⁶⁹.

Case Study: How Did Stanford University Electrify a Dormitory Kitchen?



Murray House, a private dormitory at Stanford University that includes a diverse meal plan for students from around the world, all of which is cooked in a 2021 retrofitted electric commercial kitchen.

Since World War II Stanford University, and the small cities that surround it, have became a globally famous center of technological innovation known as "Silicon Valley," home to firms that, like Stanford, have already embraced all-electric construction in their cafeterias, like LinkedIn, Google and Adobe.

Stanford University has been rapidly retrofitting its campus to all-electric, and has a new academic program called the Building Decarbonization Learning Accelerator. In addition to Stanford's noteworthy whole-campus heat pump system, electric bus fleet, and 82% offset solar array, in 2021 the Murray House private dormitory recently retrofitted its gas-burning commercial kitchen with electric equivalents--a commercial electric fryer, two electric griddles with convection ovens, and an induction range.⁷⁰ EHDD, an



The replaced Murray House gas-burning kitchen equipment.

industry-leading decarbonization-focused architecture firm, led the redesign.

Retrofitting Kitchens on a Tight Budget: 120V plug-in kitchen equipment can allow entrepreneurs to open restaurants in new storefronts with minimum retrofits, using 120V induction cooktops, panini press grills, waffle makers, ovens and coffee makers to accomplish everything with the existing wiring and no new gas. Electric kitchen equipment has all of the product options available in gas, as well as many more, particularly combination equipment that allows chefs to free up space and lower the overall equipment budget. See the extensive Product Guides at the end of this document for more products.

Commercial Single Burner Countertop Induction Cooktops (1800 W / 15 Amps / 120V)

Make/Model	Update	Eurodib	Waring	ChangBERT	Vollrath
	International IC	C1813	WIH200		6950020
Price	\$200	\$90	\$150	\$250	\$610
Temp. Range	140°F-460°F	150°F-450°F	Up to 450°F	NA	NA

Retrofitting Heat Pumps into Commercial Pools

Commercial swimming pools at hotels, condos and public parks are a community treasure worldwide, and they are increasingly being heated to extend the swimming season and provide warmer swimming water. However, heating such large volumes of water, particularly in the open air, can be very expensive, which has led to heat pumps growing in market share—they use $1/4^{th}$ to $1/20^{th}$ as much energy as a gas-burning pool heater, and make outdoor hot tubs and swimming pools more affordable.

How to Size the Heating Capacity of a Pool Heat Pump: Heat pump pool heaters are sized differently than gas pool heaters, running continuously rather than off-and-on. To right-size a heat pump pool heater, assume the heat pump must produce **4 to 6 BTUs/Hour for each gallon** of heated pool water, with higher productivity needed when the incoming water is colder in the winter.⁷¹ Most air source heat pumps are sized for up to 35,000 gallons,⁷² and set up in parallel for larger pools with controllers such as Hayward's "Omnilogic."⁷³ However, there are very large air source heat pumps just for pools (e.g. AquaCal's "Big Bopper"), and pools may be heated as part of a campus-wide heating system (e.g. Stanford's campus) using industrial-scale heat pumps.

How Heat Pumps Lower Pool Heating Costs: Heat pump pool heaters save pool owners on their utility bills compared to gas pool heaters. This is because heat pumps are dramatically more efficient, collecting 3 to 13 units of heat from the environment (air, ground or water) for every 1 unit of electricity used,⁷⁴ while gas pool heaters collect only 0.8 to 0.9 units of heat for every 1 unit of gas energy that is burned. AquaCal provides an excellent heat pump capacity sizing estimator that also performs cost-of-use estimates: <u>https://www.aquacal.com/sizing-and-savings-calculator/</u>

<image>

Case Study: The Beach Club at Hammock Dunes, Palm Coast, Florida

The Beach Club at Hammock Dunes, Palm Coast, Florida replaced propane boilers with the largest commercial Air Source Heat Pump available in the U.S., the "Big Bopper" by Aquacal, as well as a ground source heat pump for the hot tubs. Bob Greenberg, the President of the Homeowners Association there, initiated the retrofit because, "We were burning propane gas, and the prices were going up to a ridiculous amount, and eating up lots of dollars in our budget. We have two years of records, and we've cut our heating costs in half." Erik Eskeland, the installer at Four Season Pools, noted "They're able to swim year-round, and it has paid for itself in less than a year."⁷⁵

Case Study: Hot Pools at Tamarack Club Slope Side Hotel, Ellicottville, New York



Skiing right up to a 103F adults-only hot tub and heated outdoor saltwater swimming pool are among the many luxuries of the Tamarack Club Slope Side Hotel. In the summer the residents and vacationers can enjoy golfing followed by a swim in one of the three heated pools, adults-only hot tub at 103F and a youth hot tub at 99F.

The 2010 retrofit to the pools converted from propane to *air source* heat pumps for the pools, with the hot tubs drawing heat from the single swimming pool kept hot in the winter with a *water source* heat pump. This allows the air source heat pump to do the hardest work, gathering heat from 0F air to raise it to 85F, and the water source heat pump only has to concentrate the heat up to 85F to 103F. Among engineers, using two types of heat pumps to raise temperatures is called a "cascading system."


According to Joe, the satisfied Maintenance Supervisor at The Tamarack Club, "Maintenance is way down, I mean, less than half what we used to do." ⁷⁶



Case Study: Kihei Aquatic Center Pools, Kihei, Maui Island, Hawaii

The Kihei Aquatic Center was built in 1998, but by 2005 the gas heating system was failing to keep up heating loads. Heat pumps now serve the pools, including an Olympic sized swimming pool, an an 8 lane competition pool, a springboard pool and a Keiki (Children's) pool with a fountain. This beloved community resource on the west side of Maui was the host site for the 2005 and 2007 Jr. Pan Pacific Swimming Championships.

Case Study: Hallenbad City Public Pool, Zurich, Switzerland



The first public pool in the world to use a heat pump was built in 1941 in Hallenbad City, a neighborhood of Zurich, Switzerland. The water source heat pump draws heat from a nearby medieval moat built in 1300 to protect the city. During WWII fossil fuels were scares and insecure, so Switzerland built hydroelectric dams and paired the secure electricity source with heat pumps for public buildings—heating city halls and public pools. The Hallenbad City public pool is still in use, and over the last 80 years the (moat)water source heat pumps has been replaced in 1980, 1996 and 2013.⁷⁷

Case Study: The Jekyll Island Club Pool, Jekyll Island, Georgia

In 1886, a group of American society's wealthiest families - the Astors, Rockefellers, Vanderbilts, Goulds and Morgans, representing 1/6th of the world's wealth– bought an abandoned cotton plantation on a remote Georgia island, and developed the Jekyll Island Club. At the time, Munsey's Magazine called it "the richest, the most exclusive, the most inaccessible club in the world." When telephones were invented, the island was one of first five places in North America with a transcontinental telephone, which allowed residents like the CEO of AT&T to directly call President Woodrow Wilson.

On the island the families built a shared residence, one of the nation's first condominiums, on the scale of a royal palace, with the island transformed into a private winter hunting retreat. Over the years they added a marina, an 18 hole golf course where the USGA first tested steel (rather than hickory) golf clubs, croquet lawns, tennis courts and a large swimming pool, with electricity and wood providing all the energy to the island. After WWII the families sold the estate to the State of Georgia and in 1952 lowered the drawbridge to the island to let the public in.⁷⁸ The swimming pool is now heated by an air source heat pump, and the palace has become a high-end, historical landmark hotel within a Georgia State Park.



A Pocket Guide to All-Electric *Retrofits* of Commercial Buildings | Redwood Energy

Power Savings Opportunities in Commercial Buildings

Electric devices have grown more efficient and more controllable since our buildings were initially built. The amount of wattage needed for lighting is dramatically lessoned by efficient LEDs replacing the common fluorescent lighting of old and especially replacing incandescent and halogen lighting. The amount of wattage needed for an efficient rooftop heat pump vs. the prior gas-pack air conditioner and gas furnace may also be reduced. Even selecting lower wattage, higher storage volume, water heaters produces panel watt savings. There is also a lot of freed up wattage as we switch to modern controls like daylighting controls, and load shifting controls on HVAC and water heating as well as circuit sharing controls.

Ways to reduce power in commercial building retrofits:

- Changing to LEDs from older lighting technology
- Sharing multiple EVs on circuit
- More efficient heat pumps
- Lower wattage heat pump water heaters and more storage

These watt savings accumulate naturally in the electric panel and present the opportunity to be deployed into added carbon savings by being deployed as fleet vehicle charging in the stationary hours (e.g. night) and as daytime EV charging for staff and visitors. Modern EV charging controllers can also increase delivery to the vehicles in real time whenever there is room on the transformer or extra energy available from on-site solar.

The best way to look at it is that the onsite transformer and electric service line and main electric panel are important assets in the pursuit of electrifying everything (economy-wide). Those assets should not languish under-utilized especially during the daytime hours when our grids will be awash with solar electric generation. We should design-in the opportunities to not only make our buildings fully electric but also to deliver spare grid capacity via daytime EV charging into the batteries of vehicles. That way those same vehicles do not need to get that amount of charge overnight when our future solar powered grids will be drawing from storage on the margin.

Following the watt diet principles to free up watts and then delivering them to EVs that have on-board final-destination storage batteries is the smart way for society to meet its needs with minimum costs (minimum total batteries).

Looked at holistically, watt-dieting (and on-site solar deployment when feasible) freeing up power for the maximum number of load managed EV charging ports supportable by the property transformer is the next frontier in decarbonized commercial properties.

Property assets to maximize:

- Building's ability to watt diet and free up power, even while being fully electrified
- Building natural thermal storage and water heating thermal storage ability to shape load
- Onsite batteries' ability to shape load
- Transformer's ability to provide daytime grid power
- Solar's ability to provide daytime power
- Automated load control of multiple EV charging port's ability to variably charge many EVs with available power.

Appendix A: HVAC Definitions

The definitions listed below come from the California Commercial Saturation Survey⁷⁹ and are referenced in the HVAC section above.



Variable Refrigerant Flow (VRF) – Multiple Zones

Similar to the MINI system, but larger in capacity. VRF systems are also similar to SSZ systems, but have with more sophisticated controls and variable amount of refrigerant and are typically non ducted.

Unit Ventilator / Unit Heater (UV) - Single Zone

A unit ventilator is a unit that only provides heating or ventilation. Unit heaters are typically located directly in the space and therefore have no duct work. These units can rest on the ground or be suspended from the ceiling. While the majority of UVs use a gas or hot water heating source, they can also use steam or electricity.

Built-Up Systems - Single Zone or Multizone

Serving one zone per unit:

A **built-up single zone system** is a custom, ducted system comprised of individual components including, but not limited to, compressors, chillers, boilers, fan coils, air handlers, and cooling

towers. The hot or cold air will be distributed to the space via an air handler or fan coil unit, and each one serves a single thermal zone.

Serving multiple zones per unit:

A built up multi zone system is a custom designed system comprised of individual components such as chillers, boilers, fan coils, air handlers, and cooling towers that serves multiple thermal

zones. A built-up multi zone system that also incorporates variable air volume air delivery instead of constant-volume is a built-up VAV system.

Baseboard Heater / Radiant Heater (BB) – Single Zone

Baseboard-radiant heaters use electrical resistance, hot water or gas as the heat source, and as the name implies, they heat the space **radiantly**. Radiant systems can be configured as baseboards, radiators, or embedded in or attached to floors, walls, or ceilings. These units are often called "zonal" heating systems because they are located directly in the space being heated, and they do not use ducts or fans.

Portable Space Heater (PH) – Single Zone

Portable space heaters are electric resistance heaters that are plugged in and typically used in the corner of an office or a workstation in a warehouse. These units can be easily moved around from one area to another. Although these could be considered miscellaneous plug loads, they have been grouped into HVAC for the purposes of the CSS study



(boiler / air cooled chiller / air handler)



VAV box at zone









Portable Spot Cooler (SC) – Single Zone

Portable spot coolers are compact, air-conditioners designed for spot-cooling, emergency cooling, and after hour cooling. These units are typically like a PTU to which flexible ducts are attached on both the cooled air and heat rejection ends of the units, which allow the cooled air to be focused on a specific spot (such as an overheating server) or interior space that is isolated from the primary HVAC system. The heat rejection duct can be similarly directed to the outdoors or to another adjacent space. Although these units are intended primarily for use as temporary cooling solutions, SCs are sometimes observed in a more permanent installation.

Ground Source Heat Pump (GSHP) – Single Zone or Multiple Zone

A ground source heat pump uses the earth as a heat source in the winter and a heat sink in the summer. The ground stays a constant temperature and therefore can be relied upon to keep the space a constant temperature. The hot or cold air is then distributed via ducting.

Wood / Pellet Stove (WF)

These wood furnaces are small wood or pellet burning space heaters. They are used to heat a single room and typically have an exhaust fan leading out of the space.

Water Loop Heat Pump (WLHP) – Multiple Zones

A water loop heat pump system consists of multiple packaged, watercooled heat pumps that are tied to a water-loop that runs throughout the building. The water loop is maintained at a temperature between 60°F and 90°F. A **cooling tower** is used when the water loop temperature is above 90°F where as a backup **boiler** is used when the water loop temperature falls below 60°F.

2 Pipe Fan Coil (2PFC) and 4 Pipe Fan Coil (4PFC) – Multiple Zones

Two-pipe and four-pipe fan coil systems provide heating and cooling to a space via a chilled/hot water loop circulated through fan coil units, each of which serves a single thermal zone.


A 2PFC has only one supply and one return line (2 pipes) and as such can only provide either heating or cooling, but not both at the same time. A four pipe fan coil (4PFC) has four lines – two dedicated for chilled water, and two for hot water – so a 4PFC system can provide simultaneous heating and cooling.







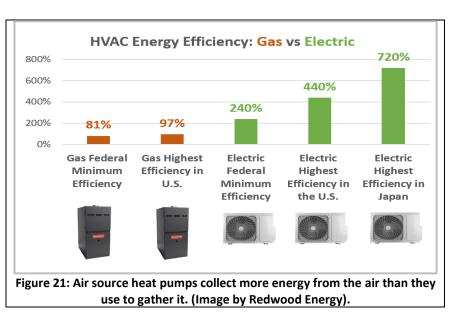




All-Electric Product Guides

The following product guides provide an overview of electric products on the market as guidance to electrify all the end uses in *single-family homes to commercial buildings*. This guide includes the basics – space heating and cooling and domestic hot water – as well as cooking, laundry drying, and accessory end uses like electric fireplaces, electric cars, electric car chargers, landscaping, and pool heating. A snapshot of technical specifications as well as the retail price of each product is provided in the tables below. It is suggested to find the most up to date specifications online, exact numbers may change as newer product versions are available and costs may vary.

Heat pumps are a key solution to meeting our largest energy demands in buildings-space heating and water heating. Heat pumps go by many names depending on their applications like "refrigerators," "air conditioners," "air source heat pumps," and "reverse chillers." The history of chemical refrigeration dates to the 1550's when saltpeter baths were first used to chill wine. Ice manufacturing was a booming business by the late 1700's, and the first true "refrigerator" was built to chill beer at the nation's largest brewery, S. Liebmann's Sons Brewery in Brooklyn, New York in 1870. Willis Carrier is credited with inventing the air conditioner compressor in 1902 also in Brooklyn, NY. Residential refrigerators were common by the 1920's, and reversible air



conditioners (aka "heat pumps") came on the market in the 1950's. Today, heat pumps are very efficient and are typically at least double to triple the efficiency of their gas counterparts. In Eurasia where heat pumps have been more widely adopted and manufactured, some heat pumps are up to 720% efficient (Figure 21).

Heat pumps can draw their energy from three main sources - the air, the ground and water - this energy is then moved into either air, water, or refrigerants which are cycled through the building to meet heating and cooling needs. The most common and flexible heat pumps are "air source", like that in your refrigerator or your air conditioner. "Ground source" and "water source" are a little less common and are usually used on larger scale and use the soil or bodies of water as heat sources. "Air to water" heat pump refers to a two-stage process, where there is a central air source heat pump that chills or heats water, then that water circulates through the building instead of air.



Figure 22: Fujitsu heat pump in the snow.⁸⁰

Heat pumps can move heat from one substance to another so well because of the compression and expansion of fluids called refrigerants. There are many types of refrigerants, but the most common for heating and cooling are the Hydrofluorocarbons r410 and r134a which are newer versions of refrigerants like R22 but do not contribute to ozone depletion. However, the industry has been moving toward "natural" refrigerants like CO2 (R744), Ammonia (R717) and Propane (R290) that do not deplete the ozone and contribute many orders of magnitude less to global warming.

Cold Climate Heat Pumps can now collect heat from outside air down to Arctic temperatures $(-20^{\circ}F)^{81}$, where early models were limited to warmer climates (Figure 22). With the use of inverters, heat pumps can now

accelerate their compressor pump so they can operate in below freezing temperatures. In addition to inverter technology, cold climate heat pumps have a heating element to defrost the outside unit to keep ice from forming on it. Cold climate products are indicated by a blue highlighted cell and bold text in the tables below.

Domestic Hot Water

The following section provides electric alternatives to gas water heaters for larger, multi-family and commercial applications. Heat pump water heaters deliver hot water at high efficiencies and typically come with electric resistance back up for peak loads. See more air to water heat pumps in the HVAC section below.

Large Central Heat Pump Water Heaters (240V-480V)

Apartment buildings, hotels and large commercial facilities usually heat water in a central plant and plumb it throughout the building. These systems can range from 10 tons to 260 tons (1 ton = 12,000 BTUh) and like any central system they require careful design of the pumps, heat exchangers and storage tanks to optimize energy use and heat pump operation. The range of operating temperatures is On the cost of large central heat pumps: "It is very difficult to get contractors to provide pricing for subsets of work within a larger scope, below is some of the best data we have to date— \$1,359/Apt, an incremental cost of \$600/apartment more than using a gas boiler, but the estimate does not include the savings from eliminating gas service, which can be \$600-\$1000/apartment." – **Shawn Oram, Ecotope**

important—each product has a different maximum output temperature, between 120°F and 180°F, and a minimum operating temperature between 5°F and 45°F before it switches off the heat pump and uses resistance to heat the water. Resistance heating, which is 100% efficient vs. the heat pump which is 200-400% efficient should be minimized to get the maximum efficiency of heat pump water heaters. To achieve large temperature lifts (like 0°F to 185°F) multiple products can be used in series; for example, the Colmac CxV's (low temp air source heat pump) in multi-pass to heat a glycol loop for the CxW (water source heat pump), a suggestion from Brian Culler of Colmac. With a three-phase power connection, the Transom Hatch⁸² can deliver water temperatures as high as 180 Fahrenheit, through either placing multiple units in series (as many as 12) to create up to 24 stages, or through controlling flow within the unit or in the hydronic system design. Getting heat pumps to output 180°F water allows them to be a direct replacement for gas boilers in high temperature applications like hospitals, high rise apartments, universities, and more.

	Colmac CxA	Colmac CxV	Mayekawa Unimo "Eco Cute" HE-HWA-2HTC	Aermec ANK (030,045,050)
Description	Air source heat pump water heater			Multipurpose heat pump - single unit
Voltage (V)	230/460	230/220	400	208/230
Dimension (ft)	3W	-	4.1W x 6.2L x 6.8H	4.2H x 4.8W x 1.5D
Ref. Type	R134a	R134a	R744 (CO2)	R134a
Ambient Temp. Range (F)	10 (low)	-4 – 120 (cold climate)	14 - 110	-4 - 113
Max Outlet Water Temp (F)	160°F	140°F	194°F	113°F
Power (W)	-	4,900 – 6,300	-	2,810 - 4,520
Amps (A)	21.1 - 86.5	36.8	120	45
Heating Cap. (BTUh)	137,500 - 419,400	31,200 – 77,900	200,600 – 284,200	37,670 – 57,598
Cooling Cap. (BTUh)	109,700 - 334,100	17,300 – 60,700	-	30,120 - 48,240
Heating (COP)	4.0 - 4.2	1.8 - 3.7	3.40 - 3.89	3.1-4.4
Cooling (COP)	3.2 – 3.5	1.0 - 2.9	2.62 – 3.28	-

	Lochinvar	Nyle	Nyle	AO Smith
	AHP090	(C25A-CSA250A)	E360	CHP-120
Description	Air Source Heat Pump water heater	Air source heat pump water heater	Split heat pump water heater	Heat pump water heater w/ 112-gal tank
Voltage (V)	208/230	208/230	208/230 440/480 575	208/240
Dimension (ft)	5.8'L x 2.73'W x 5.85'H	7L x 4.6W x 5.6H	3.33L x 6W x 7.43H	5.7H x 1.91W x 3.25D
Ref. Type	134a	134a	513a	134a
Ambient Temp. Range (F)	40 - 120	40 - 120	10 - 120	20 - 110
Max Outlet Water Temp (F)	160°F	160°F	160°F	150°F in hybrid mode 180°F in electric mode
Power (W)	-	-	-	2,350
Amps (A)	39.3	6.2 -23.9	-	67
Heating Cap. (BTUh)	110,725	27,450 – 272,450	360,000	37,977 HP mode 40,945 Electric mode
Cooling Cap. (BTUh)	83,625	21,200 - 218,000	-	-
Heating (COP)	-	4.45 - 5.18	COP up to 4.0	4.2
Cooling (COP)	-	3.88 - 4.20	-	-

Best Practices for Heat Pumps Central Domestic Hot Water Systems¹

Using heat pumps as a space cooling device date back to the 1920s, and space heating to the 1940s. However, using compressors to heat domestic hot water for cafeterias, apartment complexes, dairies² and other large uses has only existed since the 1970s. Additionally, the technology has advanced further in Asia where efficiency is more valued resulting in North American designers to be less familiar with both the products and practice of designing commercial hot water systems using heat pumps. Below is a guide from the engineers at Ecotope of Seattle, the most experienced designers of central domestic hot water heat pumps in North America (25 systems so far).

- 1. *Heat pumps are not boilers*. Do not oversize the central heat pump for faster recovery, which leads to both higher construction costs and equipment failure. Instead use a series of dispatchable 5 to 15-ton heat pumps, rather than one larger (e.g., 60 ton) heat pump and favor hot water storage over hot water production.
- 2. When designing hot water systems, *split the pipe recirculation heat loss load from the usage load*. Temperature maintenance of recirculating water is ideal for "multi-pass" heat pumps that handle 110 °F incoming water (e.g., Aermec, Daiken) and perform 10 °F temperature bump-ups, while meeting peak loads is best done with a "single pass" heat pump (e.g., Sanden, Colmac) that uses cold incoming water, not recirculating water, to efficiently lift temperatures from 50F to 150F.
- 3. Install "heat traps" on both hot and cold water sides of storage tanks to prevent migration and mixing.
- 4. **Reduce pipe surface area** to greatest extent possible. Insulate remaining pipes with 1"-4" of foam, depending on space availability. Insulate tanks to at least R-19, same as an outside wall, due to the even more extreme heat loss than that found in a wall.
- 5. **Design diagnostics at crucial points in the heat plant and distribution system**—electrical gauges to measure power quality, temperature gauges to monitor heat gain and loss, and control valves on the discharge side of pumps to measure pump flow
- 6. *Provide redundancy in heat pumps and choose electric resistance storage tanks* for a durable, dependable design for the eventuality that system components need maintenance.
- 7. **Consider adding drain line heat recovery** to save energy while improving the hot water delivery capacity. This is a simple heat exchanger to transfer heat from the drain line to the incoming cold-water input to the water heater.



Figure 23: Ecotope Case Study "RCC" system for 194-unit Multifamily building, using best practices in central heat pumps for domestic hot water, from ACEEE presentation by Shawn Oram.¹

¹ Several Presentation Links from Sean Oram of Ecotope are provided: <u>Heat Pumps Are Not Boilers</u>, <u>Shawn Oram Presentation ZNE Retreat July 2018, RCC Pilot Project:</u> <u>Multifamily Heat Pump Water Heaters in Below Grade Parking Garages in the Pacific Northwest, Central Heat Pump Water Heating with 3 Case Studies</u> ² CRL Case Studies in Paneficial Electrification (2019), Arribusingers Paint Water Heating, Patrian of Feature Constraints and Argenting Co

² C&I Case Studies in Beneficial Electrification (2018): Agribusiness: Dairy Water Heating. Retrieved from: www.cooperative.com/programsservices/bts/documents/techsurveillance/ts-beneficial-electrification-dairy-water-heating-april-2018.pdf

Product Highlight- SHARC Energy Heat Pump

SHARC Energy Heat pumps recover heat from wastewater to produce water heating, and space heating and cooling, setting it apart from most heat pumps in the market as it can create a circular flow of heat and energy. For industrial-sized filtration and heat transfer applications (District and campus energy, commercial food production, Hospitals, 350+ unit apartments), the SHARC Series three models provide water heating and cooling as well as space heating. For Medium-sized heat transfer applications (50 - 350-unit apartments, hospitals, community housing, commercial laundry) there is the Piranha Series. The Piranha series utilize grey and black water and is optimized for multi-family residential and light commercial applications. While the three Piranha models focus on providing hot water, the three Piranha HC models allow simultaneous heating and cooling, providing both water heating and space cooling. All SHARC Energy products are designed to be scalable and to make retrofitting as seamless as possible.

	Piranha Series (T5, T10, T15)	Piranha HC Series (T5, T10, T15)	SHARC Series (660, 880,1212)
Manufactur er and product image	PIRANHA		
Description	Hot water production using wastewater heat recovery, heat pump	Space cooling and hot water production using wastewater heat recovery and heat rejection, heat pump	Industrial filtration, heating, and cooling using wastewater
Gallons (Tanks sold separately)	750-2,250 External holding tank, minimum recommended value	750- 2,250 External holding tank minimum recommended value	Wastewater holding tank sized to fit the specific project, assisted by SHARC Energy
Dimensions (in) (LxWxH)	T5/HC: 57x33x70 T10/HC: 66x42x74T15/HC: 85x59x74	T5/HC: 57x33x70 T10/HC: 66x42x74T15/HC: 85x59x74	Varies 660/880/1212 increase in size, heat exchangers are selected for specific projects and will vary in size and length based on flow rate and thermal design conditions
Ref. Type	R-513a	R-513a	
Heating Cap (BTU/h)	60,000-180,00 BTU/h	60,000-180,00 BTU/h	Variability for the SHARC systems based on design flowrates and thermal transfer design values.
Cooling Cap. (BTU/h)	N/A	48,000-144,000 BTU/h	Variability for the SHARC systems based on design flowrates and thermal transfer design values
СОР			up to Megawatts of thermal energy transfer for very low kilowatt energy consumption
MOCP (A) size of	Piranha T5: 90 A	Piranha T5 HC: 90 A	SHARC 660(208V, 460V, 575V): 40A, 20A,20A
size of circuit	Piranha T10	Piranha T10 HC	
circuit	208/230 V: 150 A	208/230 V: 150 A	SHARC 880 (208V, 460V, 575V): 50A,25A,20A
	Piranha T10 460 V: 70 A Piranha 15 460 V: 110A	Piranha T10 HC 460 V:70 A Piranha 15 HC 460 V: 110A	SHARC 1212 (208V, 460V,575V): 80A, 35A, 30A
Voltage (V)	208/230-460 V T15 in 208/230 V	208/230-460 V T15 in 208/230 V	208/230 V, 460 V, 575 V

Individual Heat Pump Water Heaters (240V and 120V)

Typical electric water heaters that use electric resistance are not shown due to their inefficiency. The products shown collect 2.4 – 3.8 units of heat for every one unit of electricity powering the air source heat pump and provide 30-80 gallons of water storage. Some have a 4,000 BTU compressor integrated on top of the tank, others use a 12,000-36,000 BTU separate compressor outside that produces more BTUs at a higher efficiency. These models can be used as either serving one dwelling unit or can be combined in a distributed central plant to feed multiple units. Installing these units indoors especially in basements can provide dehumidification as well as avoid low ambient temperatures. Another way to think of it is they provide free hot water and dehumidification for half the year by offsetting a small amount of cooling load. New systems using CO2 as a refrigerant (R744) can handle brutal winter climates



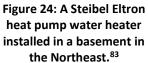




Figure 25: A Sanden CO2 heat pump water heater compressor working outside in 5°F (-15°C) weather.⁸⁴

Manufacturer	Eco2 Systems	Steibel Eltron	Rheem	AO Smith	Bradford White
and Product Image		Accelera	Prestige Hybrid	Voltex Hybrid	AeroTherm
Description	Large Volume Cold Climate CO2 Refrigerant	Hybrid: Heat Pump and Resistance	Hybrid: Heat Pump and Resistance	Hybrid: Heat Pump and Resistance	Hybrid: Heat Pump and Resistance
Gallons	43, 83	58, 80	50, 65, 80	50, 66, 80	50, 80
Voltage (V)	208/230	220/240	208/240	208/240	208/240
Dimension (in)	38H x 24.5Diam.	60H x 27Diam.	74H x 24Diam.	69H x 27Diam.	71H x 25Diam.
Ref. Type	R744 (CO2)	R134a	R134a	R134a	R134a
Ambient Temp. Range (F)	-30 - 110 (cold climate)	42 - 108 / 6 - 42	37 – 145	45 - 109	35 – 120
Power (W)		650 - 1500		4,500	550 – 4,500
Max Amps (A)	13	15	15 - 30	30	30
Heating (BTU/h)	15,400	5,800	4,200	-	-
Heating (COP)	5.0	-	-	-	-
Energy Factor	3.09 - 3.84	3.05 - 3.39	3.55 - 3.70	3.06 - 3.61	2.40 - 3.39
Price (\$)	\$ 3,400	\$ 2,300-2,600	\$ 1,200-1,400- 1,700	\$ 1,400-1,500- 1,900	\$ 1,400-1,600

Heat Pump Water Heaters on US Market (240V)

Retrofit Ready Heat Pump Water Heaters (120V)

There has been a market demand for heat pump water heaters that are "retrofit ready" meaning, they can plug into a 120V typical electrical socket, to rapidly electrify water heating. Both Rheem and GE have announced they will be releasing retrofit ready heat pump water heaters to the U.S. soon.

Manufacturer and	E8	GE	Rheem
Product Image	Nyle	GeoSpring	Prestige Hybrid
Description	Split Heat Pump Water Heater, Refrigerant	Heat Pump Only	Heat Pump Only
Gallons	Tank sold separately 40-120 gal	40, 50	40, 50, 65, 80
Voltage (V)	120 V	120V	120V
Dimension (in)	(L X W X H) 21 ¾ X 21 1/16 X 18 3/8		66H x 23 Diameter
Ref. Type	513 A		R134a
Ambient Temp. Range (F)	38 - 120	Mana Crassifications	45 - 140
Power (W)	900	More Specifications	2,400
Breaker Size (A)	15 A	Coming Soon	20A
Heating (BTU/h)	8,000		12,000
Energy Factor	-(2.8)?		3.0
СОР	2.9 @ DOE 80.6F, 70-120F water Up to 4.0		
Price (\$)	\$2,499		

Product Highlight – Eco2 Heat Pump Water Heater

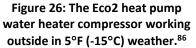
The Eco2 uses CO2 as a refrigerant (which does not contribute to global warming, like other typically used refrigerants) and allows the heat pump to have no "hard stop" of operation even at very low outdoor air temperatures.⁸⁵ At low outdoor air (-15°F) and low inlet water temperatures (Figure below) it can make hot water up to 145 degrees Fahrenheit, and it is still more efficient than the top-of-the-line natural gas hot water heater (COP of 1.9 vs. COP of 0.95). At warm outdoor air temperatures (above 70°F) the COP, or efficiency of the Eco2 heat pump water heater, increases to above a 5.0 COP, where a comparable natural gas water heater is still at a 0.95 COP.

"As temperatures drop to -30°F and below "there is no hard stop on the unit operation" of the Eco2 heat pump water heater.



- John Miles, Co-Owner of Eco2 Systems





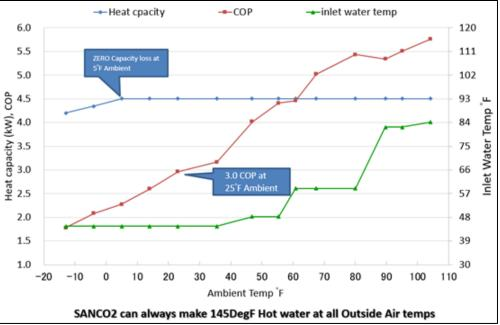


Figure 27: Eco2 heat pump water heater heating capacity, COP, and inlet water temperatures at various ambient air temperatures.⁸⁷

Harvest Pod by Harvest Thermal

Most Homes have two heating systems (air and water), together these systems account for most of your home's carbon footprint. The Harvest Pod technology uses a single heat pump to control both air and water heating, it also chooses when to run the heat pump, to automatically use your utility's cleanest electricity. The unit only provides heating for now, so a separate cooling system is still needed, however the unit can provide outside air ventilation and night cooling.

The water is heated at times when electricity is cheapest and cleanest and stored in the tank for whenever it is needed. This slashes the carbon footprint of your heating and water by 90% and saves between 20% and 40% on heating and hot water costs. The SANCO2 heat pump water heater would be the perfect accompanying hydronic heating system for the Harvest Pod. As the SANCO2 is sold as an individual heat pump water heater, and the Harvest system would require a "single pass" heat pump that is able to efficiently lift temperatures.

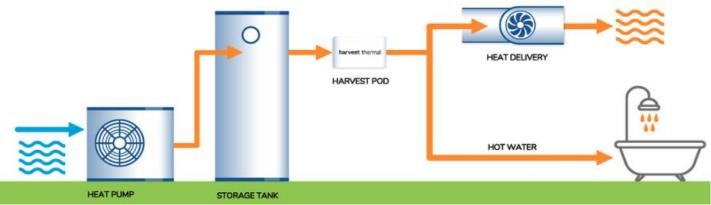


Figure 28: A simple diagram of the Harvest Thermal system.⁸⁸

On-Demand Water Heaters (120V and 240V)

Electric resistance water heaters are best used where hot water is needed in small amounts or when a project requires strict voltage limitations. Tankless water heaters can be used in a bathroom, or a 120sf tiny house that has no room for a 50-gallon tank or that is not sharing water system with other tiny homes. Electric resistance uses 2-4 times more energy than a heat pump but can be the right size for the right demand and they are helpful when there is no 220V electricity available. The 2 to 7-gallon tanks on the market use 120V, while anything larger uses 240V for more heating capability.

Small Demand and Low	Power Applications (120V)	

Manufacturer and Product Image	Stiebel Eltron SHC Series	Bosch Tronic 3000 Series	Stiebel Eltron Mini-E Series
Description	Mini tank, Point of use	Mini tank, Point of use	Tankless, Point of use
Gallons	6, 4, 2.7	7, 4, 2.7	0.21 (gpm)
Voltage (V)	110/120	120	120/110
Dimension (in)	20H x 15W x 15D	17H x 17W x 14D	6H x 7W x 3D
Power (W)	1,300	1,440	1,800
Max Amps (A)	11.3	12	15
Heating (COP)	0.98	0.98	0.98
Price (\$)	\$ 230	\$ 210	\$ 160

Hybrid Heat Pump and Electric Resistance On-Demand Water Heaters

One specialty product is a hybrid heat pump and electric resistance back up water heater by Nulite. This product is meant to replace on-demand gas water heater systems and are more efficient that a typical electric resistance and gas ondemand water heaters. Created in China, they are now available in the United States.

	Nulite	Nulite	Rheem	
	NERS-FR1.5F	NE-BZ2/W200	EGSP2 – EGSP30	
Manufacturer and Product Image		۲		
Description	Hybrid Heat Pump with Resistance	DC Inverter Heat Pump Water Heater	Electric Resistance Tank	
Gallons	18.5 (70L)	53 (200L)	2.5 – 50 Gal	
Voltage (V)	220 @ 50 Hz	220V @ 50 Hz	120, 208, 240, 277, 480V	
Ref. Type	R134A	R410A	Electric Resistance	
Ambient Temp.	5 - 68	-13 - 118	Delivered Hot Water: 110-170F	
Range (F)	(cold climate)	(cold climate)	Delivered Hot water: 110-170F	
Power (W)	860 - 1500	5,000	1,500 - 6,000	
Max Amps (A)	Pending	20	25A @ 240	
Heating (BTU/h)	12,500	27,000	5,000 - 20,000	
Heating (COP)	1.36 - 5.34	Pending, Approx. 5.4	>1	
Energy Factor	Pending	Pending	-	
Price (\$)	UL Certification Pending	UL Certification Pending	\$400 - \$2,000	

Three ways to get more hot water - which one is right for you?

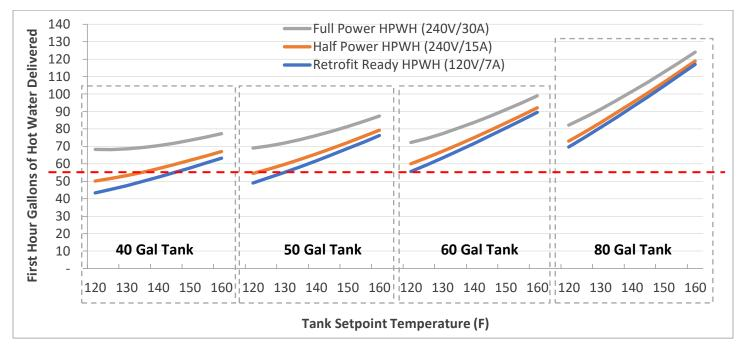
The more people in the home, the more hot water you will use. If you have two people in your home you will probably want a 40 gallon water heater, for three people would use 50 gallons, 4 people would use 65 gallons, and 5+ people use 80 gallon tanks.⁸⁹ Current (no pun intended) Heat pump water heaters are generally either 30-amp or 15-amp machines based on the Amperage of the electric resistance backup elements they use to supplement the heat pump. The 15-amp products put less power into the water during the course of the first hour test so all else being equal, they would deliver slightly less hot water in the first hour test and thereby have a lower **first hour rating**.

Below is a figure that estimates the hypothetical first hour rating for the various power levels of heat pump water heaters (High Power, Half Power, and 120V Retrofit Ready) and for the size of the tank (40-80 gal). For example, in a three-person home, the first hour rating would be around 55 gallons, so a 120 V "retrofit ready" heat pump water heater or a 240V / 15-amp "half power" heat pump water heater that is 40 gallons would be adequate. Also, it's important to note that the more hot water storage you have, the more hot water you can deliver in the first hour.

Three ways to get more hot water:

Interpreting the graph below, there are nine ways to get a 70 gallon first hour rating:

- Set the tank to a higher temperature (and use a mixing valve to avoid scalding if you are setting it above 130F)
- 2. Select a larger volume tank
- Select a higher power heat pump water heater that is 30amps
- 1. A full power 40 gal tank at 130F (no mixing valve needed).
- 2. A full power 50 gal tank at 120F
- 3. A half power 50 gal tank at 150F with mixing valve
- 4. A 120V 50 gal tank at 155F with mixing valve
- 5. A full power 60 Gal tank at 120F
- 6. A half power 60 gal tank at 135F
- 7. A 120V 60 gal tank at 145F with mixing valve
- 8. A half power 80 gal tank at 120F
- 9. A 120V 80 gal tank at 122 F



Approximate "first hour rating" (3gpm until the hot water runs out) based on the power of heat pump water heater, tank size and temperature setting.

Heating, Ventilation and Air Conditioning

The following guide gives an overview of heating and cooling electric systems that are used in single-family, multifamily and commercial buildings. They range in size from 9,000 BTUh to 600,000 BTUh and include central heat pumps, mini-split heat pumps, packaged terminal heat pump, vertical terminal heat pumps, "all-in-one" HRV heat pumps, geothermal heat pumps, and hydronic heat pumps. Cold climate products are indicated by a blue highlighted cell and bold text in the tables below.

Resources for Finding HVAC Products

- Air-Conditioning, Heating and Refrigeration Institute (AHRI)
 Directory of Certified Product Performance
 <u>https://www.ahridirectory.org/Search/SearchHome</u>
- Northeast Energy Efficiency Partnerships (NEEA) Cold Climate Air Source Heat Pump List https://neep-ashp-prod.herokuapp.com/#!/product_list/
- Energy Star Product Finder
 https://www.energystar.gov/productfinder/

Overview of Single-Family HVAC



What is considered "high efficiency" for space conditioning air-to-air heat pump?

SEER is used to rate air conditioner efficiency, while HSPF is used to rate heating efficiency. Typical efficiencies for a heat pump range from 14 SEER / 8.2 HSPF on the low end for ducted systems up to 38 SEER / 15 HSPF on the high end for ductless systems. If your home is striving for high performance goals, then seek a system above 20 SEER and above 10 HSPF. An important thing to note is that the most efficient furnace is only 97% percent efficient at converting fuel to heat, while the most efficient mini-split heat pump is 410% efficient at heating (HSPF \sim 14).⁹⁰ (Note this graphic is for *residential* sized HVAC systems)

SEER: (Seasonal Energy Efficiency Rating) has units of Cooling BTUs provided per

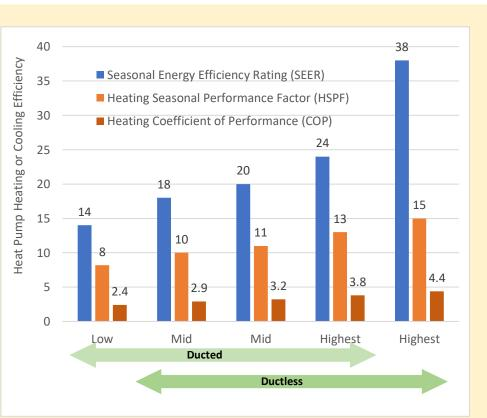


Figure 29: Typical heating and cooling efficiencies of heat pumps.

Watt-hour of electric use (SEER/3.412 = Seasonal cooling COP^{91}) HSPF: (Heating Season Performance Factor) has units of Heating BTUs provided per Watt-hour of electric use (HSPF/3.412 = Seasonal heating COP^{92})

Commercial: Air-to-Water Large Heat Pumps

These large heat pumps are for commercial applications and range in heating capacity up to 600,000 BTUh, and are generally used for space heating but can be applied to domestic hot water heating as well. Large heat pumps vary in function – from just heating, heating or cooling, and simultaneous heating and cooling, and with heat recovery. Heat recovery can greatly improve the efficiency of a system- but is not always applicable to all building types. Where heat recovery does make sense is in labs and hospitals, where a high air change rate is necessary so there is a lot of reheating of the air (with a hot water loop). The choice of heat pump depends on the building - if you have a building that is not going to have a lot of reheat then purchasing a single function heat pump that just does heating to replace the boiler and keeping the air cooled chillers on the roof can make financial sense.

There are more air to water heat pumps for smaller building and single family applications in a later section below.

Manufacturer and	Carrier	Carrier	Aermec	Mitsubishi
Product Image	AquaSnap	AquaSnap	CPS 0704	Pury-EP72TNU-A(-BS)
	61AF 030-105	30RQM / 30RQP	NRP0700+WWB0350	
		Size 160		
			ATME	
Description	Just heating High temperature monobloc with integrated hydraulic module	Multi-purpose High efficiency at part and full load heat pump with heating and cooling (Available in different sizes)	Multi-purpose, 4-pipe distribution. Space Heating and Cooling configuration type	Multi-purpose heat recovery heat pump with simultaneous heating and cooling
Voltage (V)	360 – 440 V	Range: 360-440V	-	208/230V
Dimension in (H/L/W)	-	Size 160: 90.4"/95"/91.4"	97"/156"/87" preliminary	-
Ref. Type	R-407C	R-410A	R-410A	R-410A
Ambient Temp. Range (F)	-4 (cold climate)	-	45	23 - 126
Power (W)	-	80,000	48,500	3,800
Max Outlet Water Temp. (F)	149	-	163	-
Heating Cap. (BTUh)	88,374 – 348,038	617,597	711,432	80,000
Cooling Cap. (BTUh)	-	525,469	552,000 (46 Ton)	72,000
Heating (COP)	3.99 – 4.26	3.75	TER – 7.67	Ducted COP: 3.81/- Non-Ducted COP: 4.37
Cooling (COP)	-	EER: 2.76	TER – 7.67	Ducted EER: 13.4 Non-Ducted EER: 15.4

Commercial: Air-to-Water Large Heat Pump Boilers Continued

	RBI	Oilon	Motivair
	HP0275	ChillHeat RE Heat Pumps	MHP-LA
Description	The RBI inverter air-to-water heat pump is equipped with variable speed inverter driven compressors, Enhanced Vapor Injection (EVI) compressor technology, and a high efficiency condenser. This allows for variable drive performance in extreme climates.	Best suited for heating and cooling of large residential buildings and industrial plants. Scroll Compressor technology is used, depending on the model the heat pump contains from one to three scroll compressors.	Modular air to water heat pump chiller/ scroll compressor For commercial spaces
Voltage (V)	460	400	460
Dimension (ft)	86H x 45W x 84L	8.86H x 2.98W x 5.15L	9.41L x 5.26W x 8.16H
Ref. Type	R 410a	R410A	R- 410 A
Ambient Temp. Range (F)	-20 - 120	-	5 - ?
Max Outlet Water Temp (F)	140	143.6	110
Power (W)	13,000-28,000	-	-
Amps (A)	60 MCA 70 MOPD	200-400	MCA 81 MOP 110 FLA 73
Heating Cap. (BTUh)	101,941- 288,226 @ 47F 66,345 - 188,981 @17F	716,549-143,399	218,000
Cooling Cap. (BTUh)	129,661 – 203,681	-	258,000
Heating (COP)	3.04 @ 47F Up to 2.14 @17F	-	-
Cooling (COP)	5.04 @IPVL	-	-

Commercial: Air-to-Water Large CO2 Heat Pumps

Similar to the heat pumps in the tables above, these heat pumps are typically used for the space heating of large commercial buildings or can be applied to large domestic hot water systems. These heat pumps vary from the ones above because they use CO2 as the refrigerant, allowing them to operate in low outdoor air temperatures and also produce hotter water, around 180F, which can be ideal to replace existing boilers.

Manufacturer	Lync	Mayekawa	Mitsubishi	Mitsubishi
and Product	Aegis A - CO2	Unimo "Eco Cute"	Heat20 (QAHV-	Q-ton
Image		HE-HWA-2HTC	N136TAU-HPB(-BS))	ESA 30EH-25
	Augs Augs Augustation and August Augu			
Description	CO2 Air Source Heat Pump for space conditioning and/or hot water	Air and Water source heat pump water heater	All-electric heat pump water heater	Just heating Combines rotary and scroll technologies making it the world's first two-stage compressor
Gallons	250, 350, 500	-	-	-
Voltage (V)	480V	480V	208/230V	380 – 415 V
Dimension (in)	Size 250: 72H x 104W x 41D Size 350: 75H x 138W x 50D Size 500: 75H x 138W x 50D	49.2W x 74.8L x 81.9H	70H x 48.063W x 29.94D	66.5H/53W/29.7D
Ref. Type	R744 (CO2)	R744 (CO2)	R744 (CO2)	R744 (CO2)
Ambient Temp.	-4 - 113	14 110	-13 - 109	-13 - 109
Range (F)	(Cold Climate)	14 – 110	(Cold Climate)	(Cold Climate)
Max Outlet Water Temp (F)	185°F	194°F	176°F	Intermediate season: 6,980 Cold Season: 10,730
Power (W)	Size 250: 16,100 W Size 350: 26,800 W Size 500: 41,900 W	22,600	40,000	140 - 194
Max Amps (A)	FLA Size 250: 35.4 A Size 350: 48.8 A Size 500: 73.8 A	120 A	30-27.2	Intermediate season: 102,364 Cold Season: 102,364
Heating Cap. (BTUh)	Size 250: 210,000 @ 77°F Air Size 350: 329,000 @ 77°F Air Size 500: 494,000 @ 77°F Air	200,634 @ 44.6°F Air 284,231 @ 77°F Air	136,480	-
Cooling Cap. (BTUh)	Size 250: 145,000 Size 350: 229,000 Size 500: 340,000	-	-	Intermediate season: 4.30 Cold Season: 2.80
Heating (COP)	Size 250: COP-3.8 Size 350: COP-3.6 Size 500: COP-3.5	COP-3.7@ 44.6°F Air COP-4.4 @ 77°F Air	4.11	-
Cooling (COP)	Size 250: TER - 6.4 Size 350: TER - 6.1 Size 500: TER - 6.0	-	-	-

Commercial: Water Source Heat Pumps

Water source heat pumps use the ground, a water source, or a water loop to grab heat from. They can also be paired with air source heat pumps in a cascading system, where heat is moved from the air into a water loop in the first stage, then the temperature is lifted again in the second stage with a water to water or water source heat pump.

Manufacturer and Product Image	Lync Aegis-W CO2	Multistack MR010XN	ClimateMaster Tranquility Modular TMW060	Nordic W Series (W-400)	The Whalen Company Closet Line Packaged
	1 1 1 1 1 1 1 1 1 1 1 1 1 1 1 1 1 1 1			R	
Description	Extremely efficient heat pump using an environmentally friendly refrigerant (CO2).	Modular heat pump with reverse valves. Ideal for closed-loop and ground-loop water source heat-pump applications.	High Efficiency and high-capacity modular heat pump with advanced features and operates quietly.	Ideally for large scale radiant in-floor heating applications, swimming pool heating, ice rink cooling. heating and cooling	Horizontal and vertical configurations, compact, perfect for commercial retrofits or new commercial applications.
Gallons	250, 350, 500	-	-	-	-
Ref. Type	R-744 (CO2)	R-410A (Available with R-134a)	R-410A	R-410a	R410A
Power (V)	480V	208V	208-230V 460V 575V	208-575V	208/230 1-Phase to 575 3-phase
Source Water Temp. Range (°F)	14 - 60	<32	20 - 130	-	Cooling: 60 -100 Heating: 60 - 80
Max Outlet Water Temp (F)	185	-	140	130	-
Heating Cap. (BTUh)	Size 250: 199,000 Size 350: 319, 000 Size 500: 477, 000	60,000	Water Loop HP: 72,700 Ground Water HP: 60,300 Ground Loop HP: 48,500	Ground loop: 291,700 Ground Water: 408,600	Water Loop: 7,500-72,000 Ground Loop: 4,600- 49,00
Cooling Cap. (BTUh)	Size 250: 145,000 Size 350: 229,000 Size 500: 340,000	60,000	Water Loop HP: 52,800 Ground Water HP: 56,600 Ground Loop HP: 55,600	Ground Loop: 365,300 Ground Water: 393,000	Water Loop: 6,000- 58,000 Ground Loop: 6,300- 59,000
Heating (COP)	3.7 3.6 3.5	Can exceed COP – 5.0	Water Loop HP: COP- 4.6 Ground Water HP: COP- 3.8 Ground Loop HP: COP- 2.9	Ground loop: COP – 3.43 Ground Water: COP – 4.61	Water Loop: 2.9-5.6 Ground Loop: 3.4-4.0
Cooling (COP or EER)	3.7 3.6 3.5	Can exceed EER - 15	Water Loop HP: EER – 14 Ground Water HP: EER – 20.3 Ground Loop HP: EER – 15.1	Ground loop: EER – 16.6 Ground Water: EER – 21.6	Water Loop: EER 13.5 - 17.00 Ground Loop EER: 14.5 - 19.00

Commercial: Chillers

A chiller's function is in its name, to chill water. They have been used in the commercial HVAC industry for a long time and are typically used along side a boiler for heating. The two main categories of chillers are air cooled and water cooled. In addition, some chillers are designed for heat recovery- which is not applicable to all buildings, but can be very beneficial in some. Where is not a lot of potential for heat recovery in a particular building, it can be beneficial to use two separate heat pumps – one for heating and one for cooling (aka a chiller).

Air Cooled Chillers

Manufacturer and	Swegon ⁹³	Trascom ⁹⁴	Cold Shot Chillers ⁹⁵	Drake ⁹⁶
Product Image	Cobalt Pro	Rawson Air-cooled Chiller	Stationary Air-Cooled	G800 800GLX
			Chiller <u>ACWC-24-QST</u>	Packaged Air-cooled Chiller, 180D-ZD
Description	Air-cooled water chiller unit with semi-hermetic screw compressors and shell and tube evaporators.	Air cooled chiller with master controller that allows for multiple chillers to operate as on entity	Standard, Reverse & Continuous Flow Air- Cooled Chillers that is equipped with all the necessary components	Packaged air-cooled 20 HP dual circuit digital scroll with tank
Voltage (V)	415	208-230, 460, 575	460	460
Dimension (L /W / H)	Not available	65" / 34"/ 65"	Not available	85"/40"/73"
Capacity (tons)	-	32	Not available	Not available
Ref. Type	R134a	R410a	R410a	R407C/R404A
Ambient Temp. Range (F)	Up to 113°F	-5 F to 90°F	Not available	- 10°F to 45°F

Manufacturer and Product Image	York ⁹⁷	Daikin ⁹⁸	Trane ⁹⁹
Description	With an environmentally friendly design that leads the industry, this high-efficiency unit uses innovative scroll compressor technology.	The first air-cooled screw chiller with IPLVs capable of exceeding 22 EER	The Series R helical rotary chiller is the workhorse of the Trane air-cooled portfolio a classic chiller with proven performance and reliability.
Ref. Type	R-410a	HFC-134a	R134-a
Power (V)	480	480	480
Ambient Temp. Range (°F)	Up to 125°F	Up to 130°F	25 F to 115°F
Capacity (tons)	500	565	500
Dimensions (L/W/H)	109"/44"/38"	179.3"/88"/100.1"	196"/86"/93.5"

Water Cooled Chillers

Manufacturer	Carrier ¹⁰⁰	Carrier	York ¹⁰¹	Advantage ¹⁰²	Trane ¹⁰³
and Product Image		AquaEdge			
Description	Ensures the most cost-effective, reliable solution for today's comfort cooling and process cooling applications	The AquaEdge chiller's two-stage positive pressure Equidrive back-to- back compressor, coupled with ASME (American Society of mechanical Engineers) constructed heat exchangers, ensures high-reliability.	From schools to data centers, this water- cooled, centrifugal chiller delivers flexibility, performance and efficiency to any facility.	Stationary units designed to provide chilling capacity to new or existing central chilled water systems.	Optimus chillers support a broad range of cooling capacities to meet the needs of a myriad of different buildings and applications
Ref. Type	HFC-134a	R-514A or R-314a	R-134a or R-513A	R-410A	R-134a or R-513A
Power (V)	480	460	460	460	460
Ambient Temp. Range (°F)	0 F to 140°F	40-104	Up to 90°F	20°F to 70°F	10°F to 140°F
Capacity (tons)	1600	300-700	500	180	450
Dimensions (L/W/H)	197"/75"/84.8"	-	Not available	85"/73"/130"	274"/90.5"/64"

Commercial: Heat Recovery Chillers

A heat recovery chiller is where the heat of the condensing process is absorbed by a water loop and then used for heating. Heat recovery chillers typically utilize less energy than other common sources and outputs significantly less heat.¹⁰⁴

Air Cooled

Manufacturer	Multistack	Carrier	Motivair	Climacool	Ecochillers	Ecochillers
and Product	ARA	AquaSnap 30RB	MHR-A	UCA	ECTWSWHR	ECTASHS
Image						
Description	4-pipe, simultaneous heating and cooling, integrated heat recovery heat exchanger	Optional integrated hydronic pump package (with or without VFD), optional desuperheater and optional high- efficiency variable	simultaneous cooling & heating. Includes dual screw compressors designed to recover up to 100% of the available heat to a closed- circuit hot water	Simultaneous heating and cooling heat pump with heat recovery.	heat recovery air-cooled chiller. Has VFD on compressor option	heat recovery option, inverter and digital compressors, VFD, electronic commutated motor fans, and pumps and water reservoir tank
		condenser fans.	loop.			build in.
Ref. Type	-	R-410A	R-407C or R134a	R-410A	R-134a medium Temp, R404A low Temp	R-410A or R-404
Power (V)	-	-	-	208, 230, 460, 575	-	-
Max Output Water Temp (F)	130°F +	131°F	140°F	135°F	-	-
Capacity (tons)	-	60 to 190 Tons	60-500 Tons	20, 30, 50, 70	1 to 600 ton	60 to 600 ton
Dimensions (L/W/H)	-	Size 060: (94"/88"/90") Size 120: (188"/88"/90") Size 300: (423"/88"/90") ****Note: up to 17 different sizes. Only 3 are listed here	Size 200: (140"/87"/83") Size 600: (264"/87"/83") Size 950: (482"/87"/99") *** Note: 12 different sized available. Only 3 shown here	Size 20 and 30 Ton: 83.75"W/ 92"H/ 39.75"D Size 50 and 70 Ton: 83.75"W/ 99.125"H/ 80.5"D	-	-

Water Cooled

Manufactur er and Product	Ecochillers ECTWSW	Ecochillers ECTWSWHR	Multistack	Carrier AquaSnap 30	Carrier AquaForce 30XW	Climacool UCH
Image						
Description	Easy to start up and operate water-cooled chiller with heat recovery and VFD compressor on options	Easy to start up and operate heat recovery air- cooled chiller. Has VFD on compressor option	Water-cooled MagLev chiller with oil-free, magnetic levitation bearings in a high-lift centrifugal compressor is a leader in efficiency, reliability, redundancy, sustainability, and serviceability.	packaged liquid and condenser less chillers feature a compact modular design that makes them ideal for easy replacement, retrofit, or new construction applications.	High-efficiency, indoor water-cooled chillers with a quiet, low vibration design featuring screw compressors. Low energy consumption during part load nd full load operation.	Simultaneous heating and cooling heat pump with heat recovery. Helps reduce energy consumption.
Ref. Type	R-134 medium Temp, R404A low Temp	R-134a medium Temp, R404A Iow Temp	-	R-410A	R-134a	R-410A or R- 134a
Power (V)	-	-	-	-	Available operational voltages: 200, 230, 380,460, 575	208, 230, 460, 575
Max Output Water Temp (F)	-	-	145°F	140°F	140°F	135°F (R- 410A) or 165°F (R134a)
Capacity (tons)	60 to 600 ton	1 to 600 ton	Starting @ 80 Ton	16 to 71 Nominal Tons	150 to 400 Nominal Tons	15, 25, 30, 50, 70, 85
Dimensions (L/W/H)	-	-	-	Module 016- 045: (55"/32"/62.5") Module 050- 071: (55"/32"/66.3") Distribution Panel: (55"/32"/70.25)	Unit width of 48" or less	Size 15,25,30,550, 70: 34.25"W/78" H/55.5"D Size 85: 34.25"W/84. 875"H/67"D

Commercial: Split Systems

Split systems are similar to the typical split systems in a residential setting, except larger. Some are cooling only, while others provide both heating and cooling.

Manufacturer and	Carrier	York	Lennox
Product Image	Gemini Split-System Heat	YD 30-50 Ton Split Condensing Unit	Elite ELP Series
	Pump 38AUQ	(Outdoor Unit)	7.5 & 10 Ton HP
	(Outdoor Unit)		(Outdoor Unit)
Description	All Gemini 38AUQ		Lennox Elite Series offers superior
	condensing unit and 40RU		comfort and energy savings.
	Fan coils (indoor units) use	The durable York YD 30-50 condensing units	Includes 2-stage cooling allow the
	environmentally sound	have a compact design and clean style. They	system to respond to changing
	Puron refrigerant. The	are ideal for rooftop or ground level	conditions efficiently and
	Condensing Unit can be	installation. In addition, the YD 30-50 is easy	effectively. Also operates at low
	rooftop or ground level	to install and operates quietly. (Cooling Only)	speeds most of the time offering
	installation.		quiet operation. Includes Merv 8
			filter and VFD.
Voltage		208/230-3-60	
	240, 480, 575	460-3-60	-
D ¹ · · · · · · · · · · · · · · · · · · ·		575-3-60	
Dimensions (in)		30 Ton : 128.5L x 88.5W x 37.5H	7.5 Ton : 44L x 40W x 49H
L x W x H	59L x 46W x 42H	40 Ton : 128.5L x 88.5W x 57.7H 50 Ton : 128.5L x 88.5W x 57.7H	10 Ton : 44L x 61W x 49H
Ref. Type	R-410A	R-410A	
Ambient Temp.			
Range (F)	35°F – 125°F	40°F – 125°F	<0°F
Power (kW)		30 Ton : 29.9 kW	
	6.4 kW	40 Ton : 37.4 kW	-
		50 Ton : 50.0 kW	
Heating Cap. (BTUh)			7.5 Ton : 87,000
	66,000 @47°F	-	10 Ton : 114,000
Cooling Capacity.		30 Ton : 333,000	7.5 Ton : 88.000
(BTUh)	70,000	40 Ton : 469,000	10 Ton : 115,000
		50 Ton : 576,000	-
Heating (COP)	3.30	_	7.5 Ton : 3.3
	5.50	-	10 Ton : 3.3
Cooling (EER/IEER)		30 Ton : 10/11.1	7.5 Ton : 11/13.6
	11/12.6	40 Ton : 10/10.8	10 Ton : 11/13.6
		50 Ton : 10/10.4	20.000 11/10.0

Commercial: Packaged Rooftop Units

Rooftop units contain all elements of a heating and cooling system- the heating and cooling elements, as well as the ability to move air in and out of the building. They are very common in mid-sized commercial buildings and typically use electricity for cooling but a gas furnace for heating. Most manufactures make heat pump versions that use electricity for both the heating and cooling, making electrification straight forward for building that use them.

	Carrier	Daikin	Johnson Series 5	KwiKool
Manufacturer and Product Image				
Voltage	208/230	460	208/230	460
Dimensions (in) L x W x H	74 x 47 x 33	91 x 56.8 x 96.5	82 x 44 x 32	66 x 66 x 60
Ref. Type	R-410A	R-410A	R-140A	R-407C
Ambient Temp. Range (F)	17 – 115 F	40 – 95 F	-10 - 60 F (cold climate)	30 - 110 F
Power (kW)	3.1	5.81	3.13	42.6
Heating Cap. (BTUh)	34,000	38,861	35,000	270,000
Cooling Capacity. (BTUh)	36,200	100,114	36,200	166,600
Heating (COP)	3.70		3.10	3.90
Cooling (COP)	2.25		2.15	2.15

Manufacturer and Product Image	Carrier WeatherMaker 50TCQ (17,24)	York Sun Core	Bryant Heating and cooling	Rheem Renaissance
Description	Units is pre-wired and pre charged	Smart Equipment controls aid in reliability and ease of use	Single and multi- stage cooling and heating models are available	The Renaissance series is compact and cost effective, with convertible airflow.
Voltage (V)	460/3/60	-	-	208/460/575
Ref. Type	R-410A	R410a	R-410A	R-410A
Ambient Temp. Range (F)	30 F -115 F	40 F-125 F	-10 F to 130 F (cold climate)	125 (high)
Power (W)	16.2-21.9	2.9 - 8.3 kW	17-43.5 Kw	-
Heating Cap. (BTUh)	160,000 – 220,000	84,000-108,000	34,000-116,00	86,000- 114,000 High Temp 48,000- 72,000 Low Temp
Cooling Cap. (BTUh)	180,000 – 240,000	36,400 – 101,000	39,000-119,000	89,000-114,000
Heating (COP)	2.30 - 3.30	3.2-4.7	2.4 -2.9	3.3 High Temp 2.3 Low Temp
Cooling (COP)	3.10 - 3.16	3.2-3.5	3.5-4.5	3.23

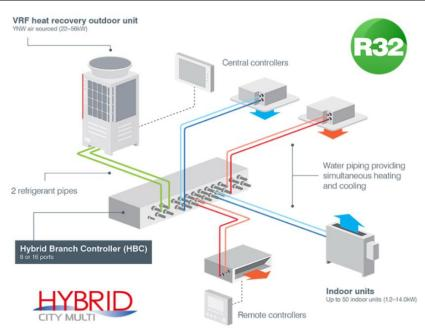
Variable Refrigerant Flow Heat Pumps (240V)

VRF systems are split heat pumps that transport heat through a building with refrigerant lines, the larger version of ductless mini-split systems. As such, they are typically used in commercial buildings or for community spaces in multifamily developments and can be useful in retrofits of mid-sized buildings when space for ducting is limited.

	Mitsubishi	Daikin	York	Carrier	Mitsubishi
	City Multi Y-Series	VRV IV Heat Pump	Gen II Heat Recovery	VRF 38VMH	Hybrid VRF
Manufacturer and Product Image					
Voltage (V)	208/230	208/230V - 460V	208/230V - 460V	208/230V	208-230V/460V
Dimension (ft)	5.4H x 5.7W x 2.4D	(66-11/16 x 36- 11/16 x 30-3/16) - (66-11/16 x 48-7/8 x 30-3/16)	66 ¼ x (38-3/8, 48- 5/8, 64) x 30-1/2	64-3/8 x 52-¾ x 31- 7/64	(71-5/8 x 36-1/4 x 29-5/32) - (71-5/8 x 68-29/32 x 29-5/32)
Ref. Type	R410A	R410A	-	R410a	R32
Ambient Temp. Range (H/C) (F)	-13 – 60 / 12 – 115 (cold climate)	-4 – 122 (cold climate)	-13 – 122 (cold climate)	-5 – 125 (cold climate)	-13-60/23-126
Power (W)	5,700 - 12,200	21kW - 135kW	-	-	22,000-56,000
Max Amps (A)	23 - 53	27.6 - 146	-	-	-
Heating Cap. (BTUh)	80,000 – 405,000	73,000 - 435,000	81,000 - 216,000	80,000 - 108,000	80,000 - 188,000
Cooling Cap. (BTUh)	72,000 – 360,000	73,000 - 372,000	72,000 - 192,000	72,000 - 96,000	72,000-168,000
Heating (COP)	3.56 - 4.22	3.4	2.05 - 4.25	-	3.76-4.09
Cooling (COP)	3.40 - 4.16	3.4	-	-	3.76-4.09

Product Highlight: What is a VRF Heat Recovery Hybrid system?¹⁰⁵

A VRF hybrid system is a, "unique 2-Pipe Heat Recovery VRF system that replaces refrigerant with branch circuit controller and the indoor units." It is an energy efficient simultaneous heating and cooling decentralized system In addition, it also minimizes leak detection services which are expensive as they can be on-going. It is a flexible and easy system to design and install utilizing the same control and network as traditional VRF systems. The hybrid VRF provides the figure below shows the Mitsubishi R32 Hybrid Heat Recovery VRF system.



Central Ducted Heat Pumps (240V)

Ducted heat pump and air conditioning systems are usually driven by a central compressor that pumps air through ducts to vents in different areas throughout the building. These systems pair an outdoor air to air heat pump unit with an indoor evaporator coil and air handler unit.

	York	Goodman	Daikin	Carrier
	YZH02412C	GSZC180481C	DZ14SA0483	Infinity
	and the second second			25VNA036A003
Manufacturer and Product Image				
Dimension (in) (WxDxH)	42 x 23 x 34	35 x 35 x 38	29 x 29 x 34	35 x 28 x 44
Crankcase Heater	No	Yes, with switch	Factory-installed	Internal, Factory Installed
Ref. Type	R410a	R410a	R410a	R410a
Ambient Temp.	-10 - 115	-5 – 115	-10 - 65	-4 - 68
Range (H/C) (F)	(cold climate)	(cold climate)	(cold climate)	(cold climate)
Power (W)	2,500 – 3,412	4,830 – 4,840	3300	1,050 - 1,240
Heating Capacity (BTU/h)	18,000 - 59,000	22,000 – 59,500	44,500	25,000
Cooling Cap. (BTU/h)	19,000 – 58,000	23,000 – 56,500	45,000	36,000
Heating (COP)	2 -4	1.47 – 6.77	3.95	2.3 - 4
Cooling (COP)	4-4.4	3.66 - 4.10	4.1	4-4.4
Price (\$)	\$ 2,000	\$ 2,500	\$ 2,000	\$ 3,200

Energy Consequences of Uncontrolled Crank Case Heaters

Traditional ducted Heat Pump and Air Conditioner Compressors are often heated with a crank case heater (or sump heater), which keeps the lubricant warm enough to not mix with refrigerant – preventing it from becoming "milky" and resulting in a noisy, inefficient heat pump. These can use a significant amount of electricity if uncontrolled (e.g., 100W on 24/7/365 becomes 876 kWh/year which can double the energy use of a smaller home), but can be designed to use much less energy, and only when needed. Some HVAC heat pumps do not use them at all due to different lubricants or modified design. One should consider this non-rated, but real, energy use when choosing a heat pump.

Many manufacturers have devised strategies to avoid or reduce the use of a crank case heater:

Using lubricant that does not mix with refrigerant

A recycling pump that stores refrigerant away from the compressor lubricant during shut down

Temperature sensors that only turn on the crank case heater when the refrigerant gases are approaching liquid state and could mix with lubricant

While crank case heaters are not always clearly identified in product specification sheets, asking for information from the Contractor or their Distributor will clarify whether you may have a heat pump that performs as advertised or an unidentified, potentially large "phantom load."



Figure 5: "Belly Band" crankcase heater (heating wire wrapped around compressor).



Figure 6: Insertion crankcase heater (heating element inside compressor).

120V Air Handlers

Typical air handlers for furnaces are 120V, but typical air handlers for heat pumps are 240V. Supplying 240V electricity for a fan is overkill, and a relic of the era before 2009 inverter-controlled heat pumps allowed heat pumps to avoid resistance heat when the temperature dropped below freezing. This is no longer needed and some manufacturers, like Mitsubishi¹⁰⁶, Mr. Cool, and Fujitsu supply 240V power via a wire from the outdoor 240V compressor/condenser. However, below are 120V heat pump air handlers that can use the existing furnace fan wiring, avoiding the need to run a new wire.

Manufacturer and Product Image	Advanced Distributor Products B Series Air Handler ¹⁰⁷	Stelpro SCV-P-1411 ¹⁰⁸	King Electrical Mfg. Co. AH1/5-120V ¹⁰⁹
Price (\$)	Not public	\$925	\$965
CFM	800	1400	1000
Size (in) LxWxH	22 x 15 x 44	24.75 x 22 x 22	20 x 16 x 30.5

Cold Climate Back Up: Electric Resistance for Air Handlers

Nate Adams of Energy Smart Ohio:

"Most unitary (standard split heat pump) systems have electric resistance back up option. It's very important for dehumidification in humid climates, but also serves to backup the heat pump in very cold temps, allowing for more aggressive sizing. Our heat loads in Cleveland are ~2X cooling loads. So we usually size between the two and lean on resistance. Without TOU rates, this is the best customer centric strategy."

"A 200-amp service is the best recommendation for houses 3000 square feet and under (basically that can run on one HVAC system.) We've done 2 electrifications on 100-amp panels though, one even had an EV. We had to use smaller heat strips."

"If they have a 100-amp panel we use a 3 stage 3/6/9 kW backup heat strip." "If they have a 200-amp panel we use a 3 stage 5/10/15 kW backup heat strip."

Manufacturer and Product Image	Mr. Cool Universal Series Air Handler Electric Heat Kit	LG Electric Heater ANEH033B1
Power (kW)	5 kW, 8 kW, 15 kW	3, 5, 8, 10, 15
Size (HxWxL) in	5 x 9 x 9	
Cost	\$70 - 160	\$140 - 290

Mini-Split Heat Pumps (240V) Mini-Split systems are comprised of a compressor outside the building and a fan inside the building. Mini split systems can also have many fans inside the building, commonly referred to as multi systems, where one split outside unit serves multiple fans or zones inside the building. Having multiple zones in the building allows for a more controlled, versatile arrangement of installations and temperature settings



gure 30: An example of a ductless mini-split heat pump outdoor compressor¹¹⁰ mounted to stay above the snow and a wall-mounted indoor fan coil¹¹¹.

compared to a typical split HVAC system. Zones can be at different temperature settings while still being served by one outside unit. Multi/mini-split systems can be ductless (where refrigerant lines move heat around the building) or they can have mini ducts where air is moved around the building. Having no ducts prevents duct leakage energy losses but having many refrigerant lines running through the building can cause problems if they leak. In general, mini/multi split systems are more efficient than typical HVAC systems. No ducting also has an advantage because of reduced fan loads.

The Complete Cost of Mini-Split Systems

The following section gives an overview of the costs associated with hiring a contractor to install ductless heat pumps. The first table show the pricing for leading manufacturers for single-head and multi-head systems. Below is a 2019 interview with Jonathan Moscatello of the Heat Pump Store in Portland, Oregon, a description of the mark up on heat pump prices, and a description of costs for short ducted or mini-duct systems.

Single-Head							
	9k BTU	12k BTU	15k	BTU	18k BTU		24k BTU
Daikin	\$4,200	\$4,450		\$5,000		n/a	n/a
LG	\$4,400	\$4,500		\$4,800	\$5 <i>,</i>	000	\$5,200
Panasonic	\$4,400	\$4,600		\$5,800		n/a	n/a
Fujitsu	\$4,600	\$4,800		\$5,100	\$5 <i>,</i>	700	\$5,900
Mitsubishi	\$4,900	\$5,400		\$5,800	\$6,	100	\$6,400
		Mult	i-Head	<u>.</u>			
	2 Zone	3 Zon	е	4 2	Zone	5	Zone
Daikin	\$6,80	0 ^a	\$8,500ª		\$10,500ª		n/a
LG	\$6,20	0 ^a	\$7,800ª		\$9,400ª		n/a
Panasonic	\$6,20	00	\$7,100		\$8,100		\$10,200
Fujitsu	\$7,40	0 ^a	\$9,000ª		\$11,200ª		\$12,500
Mitsubishi	\$8,500	Da	\$10,500ª		\$12,900ª		\$15,500°
 Multifamily installations, where the labor is onsite all day and able to accomplish 4-6 installations, cost ~30% less Indoor units involving simple installation method, the outdoor and indoor unit sharing an exterior wall with 15' of interconnecting line sets and electrical Indoor unit is of the high-wall mounted type S500 increase per indoor unit is typical when the refrigerant line set length increases to 25' or longer to cover the additional labor and materials to add refrigerant to the system Up to \$1,000 increase per indoor unit when the indoor unit is located on ar interior wall, necessitating that the refrigerant line set be installed through an attic or crawlspace 							

Interview on Heat Pump Pricing with Jonathan Moscatello of the Heat Pump Store in Portland, Oregon

The following section summarizes the correspondence between Sean Armstrong of Redwood Energy and Jonathan Moscatello of the Heat Pump Store in Portland, Oregon. Jonathan had just returned from China, where he has direct import relationships for ductless mini-split heat pumps, with decades in the business.

A lot of people are not clear about how heat pumps are sold in the market. Could you explain to us?

Sure, it's not that complicated, but it's true that most people aren't exactly sure how it works. The process starts with the Manufacturer--they sell to Distributors. I don't know what the Manufacturer pricing is, and generally it's not possible to buy directly from the Manufacturer. When you are a Contractor who wants to install a heat pump, you buy from the Distributor. Then you sell it the Client, and at each step there is a markup of 25 to 50%.

If the contractor is fair and the labor is well-trained and fairly paid, what is the total cost of installing a ductless mini split with one fan coil?

The lowest cost for a 1 ton, with one fan coil, that you'll see where someone can stay in business is \$4,200 to do an individual house. For a 2-ton, \$5,500 is the lowest price you would see. In multifamily, where a contractor could have a property owner or a general paying for electrical AND where the installers could be onsite for a week (operating in a highly productive installation - 4 to 6 systems per day) - we regularly see \$3,000 per system installation—about 30% less than an individual home. I did this business for a number of years, and contractors take a lot of risks and work hard in difficult work environments.

How much does it cost to buy just the materials for a 1-ton mini split heat pump?

What the Contractor pays from the Distributor is \$800 to \$1,400 a ton, with the average around \$1,200. Mitsubishi is an example of a \$1,400 per ton product, while \$1,200 a ton is found in products from Daikin, Panasonic, LG, and Aurora. What the contractor charges a client is 40% to 50% more than their price. So, \$800-\$1400 to the Contractor is \$1100--\$2100 to the Client, plus labor and additional materials.

Can you tell us about the cost for buying and installing a heat pump with multi-zone system, where there are 2-5 fan coils scattered in different rooms?

Well, if a 1-ton mini-split cost about \$1,200, a 1.5 ton with two fan coils cost \$1,600 to \$1,800, and a 2-ton compressor with three fan coils cost about \$3,200. Of course, this is marked up 40%-50% when sold to a client. The inside fan coils each cost about \$450, while the compressor goes up in cost at about \$800/ton.

What about the Labor costs for installing a ductless mini split?

Labor is a constrained resource. For a full-time job, labor is paid \$25 an hour to \$35 an hour, and sold to the client at \$42 an hour to \$60 an hour. To install a 1-ton heat pump by market leading contractors takes 2 to 4 hours, and for contractors who do not typically install ductless systems - that same work takes 4 to 8 hours because of contractor inefficiency, likely due to their relative inexperience.

Cost Breakdown of Overhead Minisplit Heat Pumps

Pricing of ductless heat pump installations vary widely due in large part to the margin goals of the installation company involved. Typically, installation companies fall into three margin categories based on attributes relating to their overhead and size. Below is an example of marked up costs and the breakdown of overhead pricing.

Labor	\$300 (5 hours x \$60 per hour)
Equipment	40% of sale price or \$1,200 (and up to \$2,400 depending on equipment)
Materials	Approximately 5% of sale, roughly \$300
Subcontractor (electrical)	\$600-1000
Permits	\$100-150
Subtotal	\$2,500 /.6 (40% Margin)
Total	\$4,166

Table 1: Example of "Marked Up Costs" Pricing Model of Simple Installation of a Single Zone System.

Table 2: Cost breakdown of how overhead costs for mini split heat pumps.

Margin Categories	Attributes related to Overhead and Size	Gross Profit
	Staff size: less than 5	
	Business location: Work out of home	
Low	Years in business: "New Entrants", less than 5.	25-35%
	Type of work: Almost all installation sales.	
	Annual revenue: under \$1.5 million.	
	Staff size: 5 to 15	
	Business location: Small shop with limited office space.	
Medium	Years in business: 5 to 15.	35-45%
	Type of work: installation, with limited service and maintenance sales.	
	Annual revenues: \$1.5 to \$3.5 million.	
	Staff size: 15 to 50+	
	Business location: Professional office space, warehouse, loading dock.	
High	Years in business: over 15 years, often multi-generational.	>45%
	Type of work: Commercial and residential, installation, sales, and service.	
	Annual revenue: over \$3.5 million	

What can you tell us about the installation costs of Short Ducted Heat Pumps?

The pricing of so-called short run ducted mini-split systems varies widely, due in large part to the unique requirements of each installation. In general, the cost of equipment (only) used in short-run ducted split systems is comparable in cost to ductless split systems (when the comparing the cost of equipment per unit of BTU of output). The variability in installed cost comes from the labor and materials needed to install a ductwork system. In most installations, the ductwork system is newly installed instead of being reused from an older installation. In this way, the new ductwork system will satisfy the engineering requirements of the equipment and the space being conditioned.

The labor and materials involved in ductwork, insulation, air sealing and grills/registers should not be discounted. When ductwork is installed in attics and crawlspaces, the labor costs can increase when conditions make these spaces difficult to work in. When ductwork is installed within the conditioned space by attaching to the existing ceiling, there will be additional costs to install a "drop ceiling" to hide the ductwork. Many installers have found that when pricing short-run ducted systems, the ductwork materials can cost much more than the wholesale cost of the equipment.

Given all the variability in labor and materials required to install a short-run ducted split system, most contractors price each installation as the opportunity arises. They do this by estimating the labor hours required in the prospective job, ask their distribution partner to provide a quote for all the materials and equipment needed, ask subcontractors for a quote, and finally enter all these costs into a spreadsheet whereby they apply a mark-up to satisfy their companies margin goals.

This method of marking up all the unique costs has many benefits to the installation company: it provides the installers with a materials and equipment list, and the company with a proforma model that they can manage by within should the company win the job. However, this pricing system doesn't provide government and utility programs with any simple pricing model to use.

Ductless Mini-Split Heat Pumps (120V)

•	near Pullips (1200	·		a ·	
Interior Wall-	GE	Mitsubishi	Gree	Carrier	Haier
Mounted Fan Coil	Caliber Series	MZ-JP12WA	LIV (09,12)	38MAR	· · · · · · · · · · · · · · · · · · ·
	AS12CRA		HP115V1B		
Description	1 Indoor Fan Coil	1 Indoor Fan Coil	1 Indoor Fan Coil	1 Indoor Fan Coil	1 Indoor Fan Coil
Dimension (in) (HxWxD)	21 x 31 x 10	22 x 32 x 11	33 x 21 x 13	32 x 21 x 13	28 x 35 x 14
Ref. Type	R410a	R410a	R410a	R410a	R410a
Ambient Temp. Range (H/C) (F)	-4 - 115	-4 - 115	0 - 115	-13 - 122	-4 - 115
Crankcase Heater	Not Inc	licated	Not Indicated	Not Indicated	Not Indicated
Power (W)		800 - 1,300	1,955	1,725	2,100
Max Amps (A)		11.8	17	15	18
Heating Cap. (BTU/h)	12,000	12,200	9,600; 12,500	12,000	16,000
Cooling Cap. (BTU/h)	12,000	12,000	9,000; 12,000	12,000	12,000
Heating (COP)	2.92	2.9	3.3	2.03 - 3.80	3.2
Cooling (COP)	2.92	2.9	4.67	3.8	3.75
Price (\$)	\$860	\$1200	\$790	\$1800	

Ductless Mini-Split Heat Pumps (240V)

Interior Wall-	HAIER	, Fujitsu	Mitsubishi	MrCool	LG ¹¹²
Mounted Fan	Arctic Next Gen	Halcyon Series	HyperCore FH50	MDUO180(24-60)	Multi F MAX LGRED
Coil	Haler				
Description	1 Indoor Fan Coil	1 – 4 indoor Fan Coils	1 – 4 indoor Fan Coils	Pre-charged, 2 - 5 Fan Coils	2 - 5 Fan Coils
Dimension (in) (HxWxD)		39 x 38 x 14	36 x 9 x 12	56 x 38 x 13	54 x 24 x 15
Ref. Type	R410a	R410a	R410a	R410a	R410a
Ambient Temp. Range (H/C) (F)	-31 / 95	-15 – 75 / 14 – 115	-13 / 115	-22 / 110	-13 – 64 / 14 – 118
Crankcase					
Heater	Not Indicated	Not Indicated	Not Indicated	Not Indicated	Not Indicated
Heater Power (W)	Not Indicated 230 – 2,160	Not Indicated 1,330 – 2,700	Not Indicated 1,380 – 1,480	Not Indicated 1090 – 3070	Not Indicated 970 – 6,020
Power (W)		1,330 – 2,700	1,380 - 1,480	1090 - 3070	970 – 6,020
Power (W) Max Amps (A) Heating Cap.	230 - 2,160	1,330 – 2,700 16.4 - 26	1,380 - 1,480 13.6	1090 – 3070 14.8	970 – 6,020 23
Power (W) Max Amps (A) Heating Cap. (BTU/h) Cooling Cap.	230 – 2,160 23,000	1,330 - 2,700 16.4 - 26 9,000 - 36,400	1,380 - 1,480 13.6 10,900 - 30,700	1090 – 3070 14.8 24,000 – 54,000	970 - 6,020 23 15,840 - 61,000
Power (W) Max Amps (A) Heating Cap. (BTU/h) Cooling Cap. (BTU/h)	230 – 2,160 23,000 14,000	1,330 - 2,700 16.4 - 26 9,000 - 36,400 9,000 - 35,200	1,380 - 1,480 13.6 10,900 - 30,700 8,500 - 26,600	1090 - 3070 14.8 24,000 - 54,000 24,000 - 54,000	970 - 6,020 23 15,840 - 61,000 14,400 - 58,000

Ducted Mini-Split Heat Pumps

	•		-	
Attic Fan Coil and	Senville	Carrier	Gree	Mitsubishi
Ductwork	SENA/18HF/ID	38MGQC183	MULTI18HP230V1BO	MXZ3C24NAHZ2
Indoor Unit Dimension (in)	34.7 x 28.5 x 8.27	36.2 x 8.3 x 25.0	35.4 x 7.9 x 24.2	37.4 x 16.4
Outdoor Unit Dimension (in)	33.3 x 14.3 x 27.64	33.3 x 27.6 x 12.6	38.0 x 27.6 x 15.6	41.3 x 37.4 x 13.0
Ref. Type	R410A	R410A	R410A	R410A
Ambient Temp. Range (F)	-22 (cold climate)	4 - 122	-4 – 118 (cold climate)	-13 – 115 (cold climate)
Crankcase Heater	Not Indicated	Not Indicated	Not Indicated	Not Indicated
Max Amps (A)	25	20	25	40
Heating Cap. (BTU/h)	18,000	18,500	19,000	25,000
Cooling Cap. (BTU/h)	17,000	17,500	18,000	22,000
Heating (COP)	3.0	2.8	2.6	2.6
Cooling (COP)	4.2	4.2	4.1	4.5
Per Indoor Unit Piping Length (ft)	98	98	65	82
Price for Outdoor Unit (\$)	\$ 1,400 (includes 50 ft refrigerant line)	\$ 1,760 (no refrigerant lines)	\$ 1,930 (no indoor units or refrigerant lines)	\$ 3,110 (no ducting or refrigerant lines)

Attic Fan Coil and	Pioneer	Mitsubishi	LG	Fujitsu
Ductwork	YN012GMFI22RPD	MXZ2C20NAHZ2	LD127HV4	12RLFCD
Indoor Unit Dim. (in)	27.5 x 17.8 x 7.9	16.4 x 37.4	7.5 x 27.6 x 38.3	7.8 x 27.6 x 24.4
Outdoor Unit Dim. (in) (HxWxD)	27.5 x 17.8 x 7.9	41.3 x 37.4 x 13.0	33.0 x 21.5 x 12.6	24.5 x 31.1 x 11.3
Ref. Type	R410A	R410A	R410A	R410A
Ambient Temp Range (F)	-13 – 122	-13 – 115	-4 - 118	-5 - 115
Ambient remp kange (F)	(cold climate)	(cold climate)	(cold climate)	(cold climate)
Crankcase Heater	Not Indicated	Not Indicated	Not Indicated	Not Indicated
Max Amps (A)	15	29.5	15	15
Heating Cap. (BTU/h)	12,000	13,700	16,000	16,000
Cooling Cap. (BTU/h)	12,000	18,000	11,600	12,000
Heating (COP)	3.37	2.79	3.1	3.4
Cooling (COP)	4.35	3.6	4.18	4.2
Per Indoor Unit Piping Length (ft)	82	82	66	66
Price for Outdoor Unit	\$ 1,200 (includes 25ft refrigerant lines)	\$ 2,780 (no refrigerant lines)	\$ 2,050 (no refrigerant lines)	\$ 1,660 (no refrigerant lines)

Packaged Terminal Heat Pumps (240V and 120V)

PTACs and PTHPs are all-in-one HVAC units that are used to heat and cool 1 to 3 rooms. These types of units are ductless and can be hung from a wall and ducted through (e.g., Innova, Sakura), mounted in a window or placed into a cutout in the wall. Packaged units deliver heating or cooling directly to the space, avoiding energy losses from ductwork but introducing potential leaks around the product if it is not sealed.

(120V) Tackaged Terri							
Manufacturer and	Innova	Olimpia	Frigidaire	Friedrich	Gree		
Product Image	HPAC 2.0	Maestro	FFRH1122UE	YS10N10C	26TTW09HP115V1A		
	50	Cr PRIM					
Description	Twin ducts through the wall, dehumidification, Resistance back-up	Twin ducts through the wall, dehumidification	Heat pump with Resistance (ER)	Heat pump model – no back up Resistance	Heat pump model with Resistance (ER)		
Voltage (V)	120	120	120	120	120		
Dimension (in)	1.8H x 3.3W x 0.5D	-	15H X 22W x 23D	15H x 25W x 29D	15H x 26W x 16D		
Ref. Type	R410a	R410a	R410a	R410a	R410a		
Min. Heat Pump	-14	5	40	40	20		
Operating Temp (F)	(cold climate)	(cold climate)	40	40	29		
Power (W)	545 – 730	830-850	780 – 1,290	917 - 978	830 - 1,150		
Heating Capacity (BTU/h)	3,100 - 10,000	10,600 (Heat Pump only)	9,900 (HP) 3,500 (ER)	8,000	6,600 (HP) 3,900 (ER)		
Cooling Cap. (BTU/h)	2,600 - 10,000	11,600	11,000	10,000	9,000		
Heating (COP)	2.84 - 3.22	3.8	2.63	2.6	3		
Cooling (COP)	3.12 - 3.28	3.8	2.87	3.19	2.87		
Price (\$)	\$1950	\$1700-\$2300	\$ 700	\$ 1000	\$ 700		

(120V) Packaged Terminal Heat Pumps

(240V) Packaged Terminal Heat Pumps

Manufacturer and	Amana	Friedrich	Gree	LG
Product Image	AH (093,123,183)	Y (S12, M18, L2)	W (07,09,12)	LP (073,093,123,153)
Description	Heat nump model	Heat pump model –	Heat pump model with	Heat Pump with ER, but HP
	Heat pump model	no back up ER	ER + dehumidification	functions in cold climates
Voltage (V)	208/230	230/208	230	208/230
Dimension (in)	16H x 26W x 27D	20H x 28W x 35D	15H x 26W x 16D	16H x 42W x 21D in
Ref. Type	R410a	R410a	R410a	R410a
Ambient Temp.	61 - 86	60 - 115	29 - 125	-4 - 75 / 54 – 115
Range (H/C) (F)	08 - 10	00 - 115	29 - 125	(cold climate)
Power (W)	920 – 3,680	1,100 - 2,400	680 – 3,500	2,300 - 4,700
Amps (A)	4.2 - 16.0	4.9 – 19.5	3.0 - 15.2	15,20, 30-amp cord
Heating Capacity	10,700 – 9,000 (ER)	11,300 – 22,000	3,900 – 11,000 (ER)	6200- 13,400
(BTU/h)	8,100 – 16,00 (HP)	11,500 - 22,000	6,600 – 11,400 (HP)	8200-13,400
Cooling Cap. (BTU/h)	9,200 – 17,300	12,000 - 24,00	7,200 - 11,700	7,100 – 14,900
Heating (COP)	2.6 - 2.9	2.6 -2.7	2.9 - 3.1	3.1 – 3.5
Cooling (COP)	2.63 – 2.93	3.02 - 3.19	2.81 - 3.11	3.28 - 3.90
Price (\$)	\$ 700 - 1,250	\$ 1,000 - 1,500	\$ 930	\$ 1,000 – 2,000

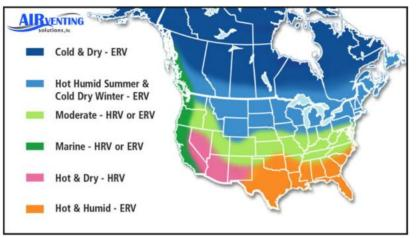
Vertical Terminal Air Conditioner and Heat Pumps (VTAC/VTHP)

VTAC's sit vertically in a closest and provide heating and cooling through ducting to a space without having visible units hanging on the wall.

Manufacturer	IceAir SPXC	Amana	GE	Islandaire	Friedrich
and Product	(12,18,24)	AVH123H	AZ75H (09,12,18)	EZ (09,12,15,18)	VRP
Image		25A,35A,50A	EAC		
Description	Air to Air	Air to Air	Air to Air	Air to Air	Air to Air
Voltage (V)	208	208 / 230	208 / 230 or 265	208 - 277	230/208 - 265
Dimension (in)	24 x 33 x 23	32 x 23 x 23	32 x 23 x 23	23 x 29 x 24	31 3/4" x 29 7/8"
(HxWxD)					x 77 1/4" (largest
					size)
Ref. Type	R410a	R410a	R410a	R410a	R410a
Ambient Temp.		AHRI Certified to	25F switches to	38F shuts off,	
Range (H/C) (F)	-5 - 95	47F Heating	electric heat	optional resistance	0 - 70
				can turn on	
Power (W)	884 - 2200	2,100 - 5,000	1510 - 4910	685 - 1510	991 - 2570
Max Amps (A)	18.8	15 - 29	21.8		4.3 - 14.2
Heating Cap. (BTUh)	7,600 – 25,900	7,000 – 17,000	8,400 – 15,700	8,400 – 15,500	11,400 – 28,500
Cooling Cap. (BTUh)	9,700 – 25,600	-	9,500 – 17,500	8,900 – 17,500	12,00 - 33,400
Heating (COP)	3.5	3.0	2.5 - 3.6	3.3	2.2 - 2.4
Cooling (COP)	3.8	-	2.9 - 3.1	3.0	3.2
Price		~\$1900	\$1650-1850	-	\$2800

Heat and Energy Recovery Ventilation (HRV and ERVs)

Heat Recovery Ventilators (HRV) and Energy Recovery Ventilators (ERV) are the same systems but with a different heat exchanger core. The ERVs heat exchanger allows water droplets to be transferred with the heat. The key difference is that an ERV will make your home more humid in winter, and less humid in summer, compared with an HRV.113 The goal with an HRV is rid the house of its stale, moist air while transferring the maximum amount of heat into the clean incoming air. This keeps your heat and money inside while filtering contaminated air out. The location of the project will generally determine need for an HRV or ERV.



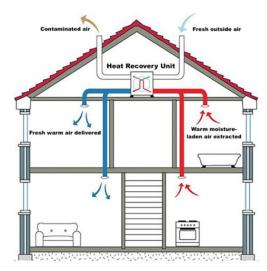


Figure 31: Choosing an HRV or ERV system based on location map.¹¹⁴

Figure 32: Heat Recovery ventilation system example.¹¹⁵

The unit operates continuously, sucking air through ducts that are positioned in prime generation locations of moisture and odor ex. bathrooms and kitchen. As the air flows out to an exterior vent, it passes through a metal box containing a matrix of crimped aluminum plates, full of air channels. At the same time, fresh outdoor air is being sucked into the building, passing through the same box on its way to outlets located in two central locations. The two airstreams never mix, but as they pass each other, heat migrates from the warm outbound stream to the cool inbound, preheating it and reducing load on the heating plant. There is no running cost to this process as all of its operations are done by the laws of physics. In the summer, the system works in reverse, using the house's cooler conditioned air to strip off some of the incoming fresh air's heat, precooling it and reducing load on the air-conditioning system.

Manufacturer and Product Image	Fantech VHR70 Fresh Air Appliance	Fantech FLEX 100H ES Fr. Air Appliance	BLAUGER ERV EC D(R) 150	Zehnder ComfoAir Q350	BLAUGEG KOMFORT EC D5B180(-E)	BLAUBERG KOMFORT EC SB5506	
Max air flow	57 CFM	104 CFM	181 CFM	206 CFM	220 CFM	441 CFM	
Home size	1-to-3- bedroom homes	3 to 4 bedrooms homes	Apartments to small homes	Medium to large homes	Large apartments and homes	Large homes	
Ambient / Transported air temp [°F]	-13 to 32 heating	-12 to 32 heating	-13 to 32 heating	-4 to 104	-13 to 140	-13 to 140	
Voltage	120	120	120	240	120	120	
Max Amps (A)	0.4	1.6	2.5	1.42	0.71	2.3	
Sensible Recovery Efficiency (%)	61-72% from -13°F to 32°F	62% - 65% from -12°F to 32°F	77% - 82% from -13°F to 32°F	86.5%	88-98%	88-98%	

Single Family Multifamily Sized:

A Pocket Guide to All-Electric *Retrofits* of Commercial Buildings | Redwood Energy

Commercial Heat Recovery Ventilation

Description of Ventacity Strategy

Ventacity provides energy management for small to mid-sized commercial buildings through upgrading HVAC systems with improved ventilation and controls. The company pursues several retrofit strategies which increase occupant health along with energy efficiency. One of these strategies is to separate ventilation from heating and cooling systems – while it may seem logical to combine these systems, the duct system for heating and cooling is oversized for ventilation, and each system has different preferred supply and exhaust locations. Another effective strategy is to remove aging RTUs and installing new, more efficient VRF and HRV systems. This allows buildings to meet heating and cooling needs with smaller systems, that use significantly less energy and result in lower indoor concentration of CO2.

Manufacturer and Product Image	Carrier Performance HRVCRSVU	Lifebreath RNC5-TPD Residential	Broan B6LCDPRN	GeneralAire HRV 8160, HRV 8220
Description				
Voltage (V)	115V	120V	120V	120V
Dimension (ft)	24.625"H x 23.625"W x 15"D	17 ¼ "H x 22 ¾ "W x 14"D	24"H x 34"W x 28"L	(23.875 D x 21.5 H x 11.375 W) - (23.875 D x 21.5 H x 16.5 W)
Airflow	157 cubic feet/minute	136 CFM	470 – 720 CFM	30 – 220 CFM
Heating Recovery Efficiency	78% at 32F	68% at 32F		
Ref. Type				
Max Inlet Temp (F)			150F	
Power (W)		69 - 147W		130-150W
Amps (A)		1.2A	5.7A	1.5A

Single Family Sized ERV, HRV, and Heat Pump Combined Products

Manufacturer and Product	CERV-2	Minotair Pentacare V12	ephoca xK92NSGx
Image		MINOTAIR	
Description	Ducted Ventilation and Heat Pump – HRV Combo	Ducted Heat Pump, HRV, and Ventilation (MERV-15) Combo with 5kW resistance heat	Ducted Ventilation, Heat Pump, ERV, MERV-13 filtration
Unit Dim. (in) (HxWxD)	38 x 25.5 x 40	16 x 18 x 40	39 x 38 x 10
Refrigerant	R410a	R410a	R410a
Ambient Temp Range (F)	No low temperature cutoff	No Low Temperature cutoff, resistance heater is controlled for efficiency	-5F
Voltage	120V	120V / 240V	240V (120V available)
Max Amps (A)	12A	6.6A (HP-only), 27A Max	15
Heating Cap. (BTU/h)	9,720 (17F) – 11,262 (47F)	5,600 (17F) – 8,700 (47F)	10,300 – 16,600 (47F)
Cooling Cap. (BTU/h)	7,544 (95F)	11,200 (95F)	3,100 – 10,500
Heating (COP)	2.8 - 3.6	2.4 (17F) – 3.0 (47F)	4.0
Cooling (COP)	3.2	3.3 (95F)	3.6
Price for Unit	-	\$6000	-

Through-Wall ERV Heat Pumps



Manufacturer/Model	Ephoca/AIO
Unit Dim. (in) (HxWxD)	39.7 x 6.5 x 21.9
Refrigerant	R32 or R410a
Lowest Rated Temp (F)	13
Heating Cap. (BTU/h)	3,000 - 14,900
Cooling Cap. (BTU/h)	3,200 - 15,100
Heating (COP)	1.77-3.52
Cooling (COP)	3.30-3.42

Some manufacturers of heat pump technology have developed a single, indoor unit that can provide heating and cooling to single family homes, such as Ephoca's wall mounted AIO model pictured above. The unit accesses outdoor air through ventilation ducts cut directly through the wall at the location of mounting and performs an Air-to-Air heat transfer to provide HVAC services. The design is low impact and requires minimal installation costs or hardware. It is advantageous in situations where an external unit is not possible to install or where decentralized HVAC is preferred. However, this model is not suited for larger spaces or non-residential use and its higher operating temperatures mean it is not ideal for cold climates. *This model is well-suited to apartments and small commercial spaces or distributed in multiple rooms of a house. *

Portable Heat Pumps (120V)

Heat pumps can come on wheels for those who want to electrify their space heating but may not have the budget or permission from the landlord to install a permanent, whole house solution.

These retrofit-ready heat pumps can plug into any outlet in a home and come with ducts that fit into an open window. The ducts allow outside air to be pulled in as a heat source or sink and then exhausted while the heat pump heats or cools the inside air. They can do additional work as powerful dehumidifiers, with a storage tank and/or condensate drain line.



Whynter Manufacturer and **Edge Star** Black + Decker Haier ClimaTemp Product Image **BPACT12HWT** ARC-14SH HPND14XHT CPTH-12 Voltage 120V 120V 120V 120V 115V Power (W) 1250W (cool)/ 1500 cooling 1250W 1260W (cooling) 1200W (heat) 1200 heating Max Amps (A) 9A 10.8A 11.4A 15 -Dehumidifying 85 pints/day 101 pints/day 88.8 pints/day Capacity **Heating Capacity** 14,000 10,000 and 11,000 13,000 10,000 10,300 (BTU/h) **Cooling Capacity** 14,000 14,000 14,000 14,000 11,500 (BTU/h) **Temperature Range** 61 - 100 (can go below F (Output) 61 - 89 55 - 81F 61 - 89 freezing at lower 55 -80 capacities) Refrigerant R410a R410a R32 R410a R-410A **Dimensions (in)** 35 x 19 x 16 28 x 17 x 14 36 x 19 x 16 29 x 15 x 17 41.7 x 19 x 26.5 (HxWxD) \$697 \$575 \$670 Price TBA -

A short study was conducted by Redwood Energy to compare the leading brands of portable heat pumps, for roughly a month in Arcata, CA during the months February and March. In summary the Whynter performed the best, however it discharged a large amount of water each day which became a hassle to dump every few hours (keep in mind the weather in Arcata is very humid).The Whynter used roughly 15 kwh/day and was so effective at heating the space the gas furnace was not turned on during its test period and the homeowner decided to keep it after the test period was over.

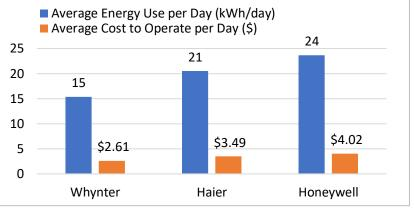


Figure 34: Test results comparing three leading brands of portable heat pumps, tested for a few weeks in Arcata, CA during February-March.

Hydronic Heat Pump Systems (Air-to-Water) (240V)

Air-to-water (ATW) heat pumps are utilized to perform the duties of both an HVAC and DHW system for residential and commercial building needs. These systems utilize heated or cooled water to provide HVAC services by running waterlines through the walls and floors of a home. The industry standard for these models also have designated hot water lines for DHW needs, some with the capacity to even heat swimming pools or hot tubs. The system commonly consists of an outdoor heat exchanger and a component indoors that controls fluid flow and storage but can also come as a singular outdoor unit. For some models, a separate storage tank for DHW is required while in others it is integrated into the internal or external heat exchanger.

Manufacturer and Model	Spacepak SIS	Aermec AN (030,045,050)	Chiltrix CX34	Arctic 020A	Enertech EAV60	Mitsubishi Ecodan + Thermo-Plus Hydrotank
External Component Image				NANGTION A		
Description	Split ATW heat pump and water heater, high operating temp range and output	ATW heat pump with automated VMF system	Air to Water Heat Pump	Hydronic Heating, Domestic Hot Water, Pools and hot tubs	ATW heat pump with compressor resilient COP	ATW heat pump with integrated water storage and remote temperature variability
Dimension (in) (HxWxD)	54.7 x 35.5 x 15.6	50 x 58 x 18	38.15 x 43.9 x 16.74	33 x 18.5 x 45	44.5 x 50.3 x 24.1	31.9 x 28.1 x 11.8
Hydronic Heat Exchanger		No External Heat Exchanger	Optional Booster Heat Exchanger	No External Heat Exchanger		
Dimensions (in) (HxWxDx)	29.5 x 17.3 x 13.6	N/A	N/A	N/A	54.0 x 28.1 x 13.5	63.0 x 28.3 x 28.3
Ref. Type	R410a	R134a	R410a	R410a	R410a	R32
Lowest Rated Operational Temp (F)	-20 (cold climate)	-4 (cold climate)	-4 (cold climate)	-15 (cold climate)	17	5
Power (W)	230	2,810 - 4,520	360 - 2,360	2,710 - 3,000	14,960 - 18,400	N/A
Max Amps (A)	15	45	15	15	80	N/A
Heating Cap. (BTU/h)	20,500 - 71,600	37,670 – 57,598	4,000 - 33,800	35,826	55,000	8,900 – 23,000
Cooling Cap. (BTU/h)	30,000 - 62,400	30,120 – 48,240	4,000 - 30,000	25,600	37,900	10,000-22,000
Heating (COP)	3.09	3.1-4.4	3.92	3.14	4.83	2.8-3.55
Cooling (COP)	3.66	N/A	6.75	2.5	3.44	4.1-4.74
Maximum Water Temperature (F)	120	113	122	140	140	130
Price		\$5500-\$7500	\$4300	\$3750	-	

A Pocket Guide to All-Electric *Retrofits* of Commercial Buildings | Redwood Energy

Manufacturer and Model	Hi-Sense Hi-Therma	Stiebel EltronWPL (15,20,25) (AS, ACS)	Nordic ATW-25-HACW-P-1T	Nyle C25A – C250A
External Component Image				Ne Free
Description	ATW heat pump	Split system tankless ATW heat pump with DHW	Hydronic heating, fan coils air-conditioning	Multi-home/ Commercial Air to Water Heat Pump
Dimension (in) (HxWxD)	31.5 (54.3 for larger unit) x 47.4 x 14.6	41 x 59 x 23	38.1 x 33.8 x 22.1	24.8 x 45.3 x 30.3
Hydronic Heat Exchanger				No External Heat Exchanger
Dimensions (in) (HxWxDx)	N/A	15.6 x 14.5 x 4.6	29 x 28 x 28	N/A
Ref. Type	R32	R410a	R410a	R134a
Lowest Rated Operational Temp(F)	-4 (cold climate)	-4 (cold climate)	-7 (cold climate)	35
Power (W)	7,000 – 16,000	1,090 -7,530	1,190 – 2,500	5,500 - 24,000
Max Amps (A)	N/A	7.9 - 30	15 - 30	28 - 150
Heating Cap. (BTU/h)	23,800-54,500	8,525 – 46,500	4,280 – 22,700	27,500 – 272,500
Cooling Cap. (BTU/h)	22,100-46,000	7,330 – 58,000	17,400	21,200 - 218,000
Heating (COP)	4.5-4.74	1.85-5.09	1.38 - 4.94	4.58 - 5.33
Cooling (COP)	2.53-3.0	2.39-3.76	1.57 - 5.84	3.88 - 4.33
Maximum Water Temperature (F)	140	92	120	160
Price	N/A	N/A	\$5000	N/A

Geothermal Heat Pumps (Ground/Water-to-Air/Water) (240V)

Geothermal Heat Pumps rely on the constant temperature in the ground or a large body of water to deliver conditioned air to a home year-round, typically their coils are buried in the ground and can have various configurations (vertical, horizontal, etc.). In the winter when the temperature above ground is lower than the temperature below the ground, the heat from the ground is transferred into the building for space heating, and vice versa in the summer for cooling. Geothermal heat pumps can provide space heating, space cooling, domestic hot water heating and/or pool heating. For domestic hot water, a desuperheater (which is a small heat exchanger) uses the heat generated form the compressor to heat water for the home. For pool heating, either the heat from the ground can be transferred to a compressor (with refrigerant lines) to then heat the water further. Each unit pictured works with ground loops, water loops or ground water loops with optional hot water.

Manufacturer and Product Image	Nordic R Series Residential	Water Furnace 7 Series - 700A11	York York Affinity YAF	Geostar Aston Series	Bosch Green Source ES Model
Voltage (V)	208/230	208/230	208/230	208-230	208-230
Dimension (in) (HxWxD)	66 x 36 x 44	58 x 32 x 26	25x31x58	25x31x58	21x26x54
Ref. Type	R410a	R-410a	R-410A	R_410A	R-410a
Ambient Temp. Range (H/C) (F)	23 - 110	45 – 85 / 45 – 100 (air) 20 – 90 / 30 – 120 (water)	45-100/45-85(air) 30-120/20-90(water)	(45-100) air (30-120) water	50-100
Power (W)	1203- 1,764	-	-	-	-
Max - Amps (A)	7.8	32 - 46	-	-	-
Heating Cap. (BTU/h)	15,200 – 23,000	13,000 – 78,000	14,000-85,000	16400-19500	20,500-80,000
Cooling Cap. (BTU/h)	20,100 - 26,800	11,000 – 60,000	11,000-66,000	21000-26000	18,000-72000
Heating (COP)	3.7 - 4.9	3.5 - 7.6	4.6-5.9	3.4-5.88	3.6-4.1
Cooling (COP)	5.7 - 9.6	4.7 – 15.6	3.8-5.2	4.8-7.032	41-7.6

Electric Cooking

Overview: Full Scale Commercial Kitchen Equipment:

There are commercial kitchen options for all cooking traditions--Tandoor ovens for Pakistani dishes, induction woks for Chinese dishes, high-temp ovens for traditional Italian pizza, and exacting ovens for perfect French pastries. Below you will find commercial kitchen equipment types and the manufacturers who provide them.






Griddles Evo, Garland, Keating, Lang, Vulcan, Accutemp	Kettles Cleveland, Groen, Market Forge, Vulcan	Pasta Cookers Arbobaleno, Keating, Pitco	Dome Pizza Ovens Beech Oven, Marra Forni, Zesti

	Revent.		
Plancha/Teppan Griddle Jade, Montague, Vulcan, Woodstone, Adventys (Equipex)	Rack Ovens Baxter, Doyon, LBC Bakery, Revent	Heavy Duty Induction Ranges Cooktek, Lang, Vollrath, Garland	Hot Plate Ranges Imperial, Wells

	Cortand		
Electric Resistance Ranges Garland, Imperial, Lang, Vulcan	Induction Ranges for Service/Buffet Cooktek, Garland, Hesten, Montague, Spring, Vollrath, Adventys (Equipex)	Stock Pot Ranges Garland, Imperial	Rotisseries Alto Shaam, Henny Penny, LBC, Rotisol





A Pocket Guide to All-Electric *Retrofits* of Commercial Buildings | Redwood Energy

Induction Ranges

Southbend	Garland	Lang	Fisher & Paykel	AGA	Bertazoni
				<u>33 35555 55</u>	

Single Burner Countertop Induction Cooktops

Manufacturer and Product	Update International	Eurodib C1813	Waring WIH200	ChangBERT	Vollrath 6950020	Breville The Control
Image						Freak
Price	\$200	\$90	\$150	\$250	\$610	\$1,499.95
Temp. Range	140°F-460°F	150°F-450°F	Up to 450°F	NA	NA	77°F -482°F

Two Burner Countertop Induction Cooktops

Manufacturer	Cooktek	Hatco	Waring	Volltrath
and Product Image	Ces ces			

Four or more Burner Counter Top Induction

Vollrath	Cooktek – 6 burner induction	Viking
0.0.0.0		

Commercial Electric Ranges

Manufacturer	Bertazzoni	Garland	Vulcan	AGA Elise	Lang	Garland
and Product	PRO304INMXE	SS686	EV36S4FP1HT2	AEL48IN-SS	R36C-APA	SS684
Image						
Price	\$3,000	\$6,490	\$8,440	\$7,050	\$10,100	\$10,400
Amp/Wattage	45.5 / 12.4	78/19	13kW	50 / 14.9	103.8/21.6	33kW
Volts	240	240	208	240	208-240	208-240
Heating Type	Induction	Radiant	Radiant	Induction	Radiant	Radiant
Temp. Range	NA	150°F - 550°F	200°F-500°F	NA	150°F - 450°F	150°F - 550°F
Burner	7" (2x)/ 5"/ 8"	6 ½" (x3)/ 8 ½" (x3)	NA	Flattop	24" griddle/8"	NA

Commercial Ovens (208V)

Manufacturer	Bakers Pride	Vulcan	Blodgett	Garland
and Product	BCO-E1	VC5ED-11D1	BDO-100-E	SUME-100
Image				
Price	\$3,324	\$3,715	\$3,810	\$4,630
Kilowatts	10.5kW	12kW	11kW	10.4kW

Commercial Electric Griddles

	APW Wyott	Avantco	Cecilware Pro	Garland
	EG-24S	EG30N 30"	EL1636	36ER38 36"
Product	10.0		2 - 1 2 2 1	
Temp Range	150-450	150 - 570	N/A	100-450
(Degrees F)	150-450	150 - 570	N/A	100-450
Frequency (Hertz)	60	60	60	60
Voltage (V)	208/240	208/240	240	208/240
Max Power	0.000	4 500	2 600	21 500
Consumption (W)	9,000	4,500	3,600	21,500
Oven Included	No	No	No	Yes
Price (USD)	\$1,430	\$479.99	\$912.45	\$10,218

Electric Induction Woks (240V / 15A)

Manufacturer	Spring	Garland	APW	Vollrath	Garland
and Product	SM-351WCR-8	GI-SH	Wyott IWK	6958301	GI-SH/WO/IN
Image			- Care		
Price	\$1,470	\$1,760	\$1,950	\$2,200	\$2,440
kW	3.5	3.5	3	3	5

Electric Fryers

Manufacturer	Dean	Imperial Range	Frymaster	Anets	Garland	Vulcan
and Product	SR114E	IFS-40-E	RE14C-SD	AEH14X	36ES11	CEF40
Image						VULLAN :
Amp/Wattage	14kW	14kW	39A/14kW	58.3A/14kW	51A/12kW	47A/17kW
Volts	208V	208-240V	208V	240V	240V	208V
Price	\$1,650	\$1,820	\$5,280	\$4,140	\$5,960	\$4,340

Induction Catering / Buffet Equipment

Manufacturer	Garland	Spring USA	Vollrath	Bon Chef	Bon Chef
and Product	GI-HO 1500	QS7230 Warming	7552280	50120 Induction Buffet	50102 96" Buffet Table
Image	Induction Warmer	table	60" Buffet Table	Case	
Price	\$2,250	\$5,700	\$6,520	\$11,630	\$16,120
Amp/	NA / 1500W	20A/650W	11.25A / 1350W	50A/NA	30A / 3200W
Wattage					
Voltage	120	120V	120V	220V	110 V

Rapid Cook Pizza Oven

Manufacturer and Product Image	TurboChef	MerryChef	TurboChef	Vollrath
Amp/ wattage	800-900 watts	30amps / 6200 watts	3700-4800 watts	15amps/ 3600 watts
Volts	208/240 v	208/240	208/240	240
dimensions	16/25/21 inches	28/27/23	19/18/21	28/26/21
Price	\$6,162	7,663	\$5884	1,141

Food Steamers

Electric Food	Cleveland	Cleveland	Vulcan	Cleveland	
Steamers					
Voltage	240	208 3 phases	208	240 3 phase	
Amps	59.5	29.8	94 amps	79.8 amps	
Wattage	14.28 Kw	10.725 kw	30 kilowatts	32.6 Kilowatts	
Capacity	6 pans	12 pans	10 pans	10 pans	
Dimensions	21x 32 x 30 inches	25 x 36 x 67 inches	24 x 35 x 71 x inches	24 x 33 x 65 inches	
Price	\$ 9,970	\$ 21,699	\$ 18, 752	\$ 20,246	

Electric Coffee Roasters





Residential



The LED "flame" of a Samsung induction stove (at left) is an example of how intuitive it can be to transition to cleaner, faster, and safer all-electric cooking. Gas stoves cause unhealthy levels of Nitrous Oxides that would be illegal if it were from a gas power plant. After just twenty minutes of cooking and a sunny window, a kitchen can have actual smog and trigger asthma and lung ailments. Gas cooking

appliances are 25-40% efficient, while electric cooking appliances are 70-95% efficient, meaning electric kitchens use 1/3rd

as much energy and require only 1/3rd much cooling. Using electric as appliances avoids the construction costs and costs to run extra gas venting equipment. In addition to being more efficient, induction cooking appliances are faster, provide more temperature control and cause less kitchen fires than gas ¹¹⁶stoves. 🕮 Below are products that facilitate both retrofits and new construction with high performance cooking equipment. Countertop products do not require any installation retrofits and plug into a standard wall outlet. Drop-in cooktops, on the other hand, are

	IMER Reports I of 8 Ranges for 2020 wer				
		Consumer Reports			
Fuel	Model	Rating	Cost		
Induction	GE Profile PHS930SLSS		36	\$2,432	99 11 11 1 999
Induction	Kenmore Elite 95073		34	\$1,525	32-32
Gas	LG Signature LUTD4919SN		34	\$3,000	
Induction	LG LSE4617ST		32	\$2,500	
Induction	LG LSE4616ST		32	\$1,700	Sector Sector
Smoothtop	Whirlpool WGE745c0FS		32	\$1,000	
Gas	Samsung NY58J9850WS		31	\$2,725	
Induction	Frigidaire Gallery FGIF3036TF		31	\$1,035	-

Figure 35: Consumer Reports prefer induction, the top 6 of 8 ranges for 2020 were induction.

installed into a cut-out of the countertop and hard-wired to a 120V or 240V outlet. Electric cooking comes in a variety of technologies, standard electric, glass top radiant electric, and induction.

Manufacturer and	Amana	Whirlpool	Frigidaire	GE Appliances
Product Image	AER6303MFS	WFE320MOES	FFEF3052TS	JBS60DKBB
Max Power (Watts)	1,800	3,000	100-3,000	3,100
Price	\$450	\$550	\$550	\$550
Oven space (cu. ft)	4.8	4.8	4.9	5.3

Glass Top Radiant Range (\$550 or less)

Glass Top Radiant Range (Greater than \$500) (240V using a 40amp circuit)

Manufacturer and	Samsung	GE	LG	Bosch
Product Image	NE59M4310SS/AA	JB480DMBB	LSSE3026ST	800 Series
Max Power (Watts)	9,600	10,500	13,500	14,800
Price	\$700	\$950	\$1,800	\$2,200
Oven Space (cu. ft)	5.9	5.0	6.3	4.6

A Pocket Guide to All-Electric *Retrofits* of Commercial Buildings | Redwood Energy

Slide-In Induction Range (Lowest Cost, 240V, 40 amp)

Manufacturer	Frigidaire	LG	Frigidaire	Samsung	GE
and Product	FFIF3054TS	LSE4616ST	Gallery	Virtual Flame	Profile
Image			FGIH3047VF	NE58K9560WS	PHS930SLSS
Price	\$1,000	\$1,900* limited	\$2,000	\$2,400	\$2,440
		rebate from LG			

Slide-In Induction Range (240V, 40 amp)

Manufacturer	KitchenAid	Bosch	Café	Bertazzoni	Fisher & Paykel
and Product Image	KSIB900ESS	HII8056U	CHS900P2MS1	Professional PROF304INSROT	Series 9 OR36SCI6R1
	Eccard 1				
Price	\$2,970	\$3,400	\$3,420	\$4,990	\$7499 (50 amp)

Residential 48" Induction Range

Manufacturer and	AGA Elise	AGA Mercury	EverHot
Product Image			
Price	\$7,049	\$7,049	\$13,319 (£9,530.00)
Range Width	47 9/16 th inch	47 9/16 th inch	-
Total Width	48	48	47.2
Number of Burners	5	5	5
Oven Wattage	2,500	2,500	

Retro Induction Ranges

Manufacturer	Smeg Range Cooker	Retro Collection	Elmira Northstar	Ilve Majestic II	AGA Classic
and Product	Victoria TR4110IPG	BCRI30	1954P	Collection	ATC3
Image				UMDI10NS3MBP	
Price	\$3,500	\$5,100	\$5,800	\$9,100	\$22,000
Max Power (W)	8,400	2,500	2,500	12,000	9,600

A Pocket Guide to All-Electric *Retrofits* of Commercial Buildings | Redwood Energy

Single Burner Countertop Induction (1800W, 120V and using a 15amp circuit)

Manufacturer	Aicok	Avantco	Avantco	NuWave	Vollrath
and Product		ICBTM-20	IC1800	PIC Platinum	Mirage Cadet
Image		Light Duty	Heavy Duty		59300
Price	\$40	\$50	\$120	\$200	\$270
Temp. Range	140°F - 460°F	140°F - 460°F	140°F - 460°F	100°F-575°F	100°F - 400°F

Single Burner Drop-In Induction (1800W, 120V and using a 15amp circuit)

Manufacturer	True Induction	Avantco	Adcraft	Spring	Bon Chef
and Product	TI-1B	DC1800	IND-DR120V	SM-651R	12083
Image					
Price	\$140	\$170	\$190	\$440	\$500
Temp. Range	150°F-450°F	140°F-464°F	Up to 464°F	145°F-185°F	150°F-450°F

Double and Triple Burner Countertop Induction (1800W, 120V and using a 15amp circuit)

Manufacturer	Eurodib	True Induction	NuWave	Inducto	Duxtop
and Product	S2F1	TI-3B	PIC Double		9620LS
Image					
Price	\$200	\$525	\$200	\$150	\$190
Temp.	150°F -450°F	140°F -460°F	100°F – 575°F	176°F -460°F	140°F -460°F
Range		(Three Burners!)			

Four+ Burner Induction Stovetops (9600W, 240V using a 40amp circuit)

Manufacturer	Empava	Bosch	Samsung	Frigidaire	Elica
and Product	IDC-36 36"	NETP068SUC 30"	NZ36K7880UG 36"	FPIC3677RF 36"	ENS436BL 36"
Image					
Price	\$900	\$1,300	\$2,300	\$2 <i>,</i> 500	\$4,410

Cooking Energy Use with High Efficiency Cookware

Five types of cookware were compared to find the lowest possible use of cooking energy. Three are insulated; a Crock-Pot slow cooker, a COSORI pressure cooker and an Air Core insulated pot and two non-insulated; a SUNAVO electric hotplate and a Avantco countertop induction range. The standard cooking material used for each type of cookware was chickpeas. One cup of dried chickpeas was soaked for 8 hours, and drained. It was then added to the cookware with 4 cups of room temperature water. The chickpeas were declared fully cooked when the color change was consistent all the way through but not so far as the chickpea would become saturated and lose it structure. For both stovetop methods the pot of water was brought to a boil then left to simmer until the chickpeas cooked to the required texture. Time and energy use in kWh were taken from a P3 P4400 Kill A Watt Electricity Usage Monitor.

Insulating your cookware saves energy by dramatically reducing heat loss during cooking. This study concluded that the ideal cookware to reduce energy consumption are the pressure cooker or slow cooker. Time is always a factor when it comes to the convenience of cooking, so pressure cooker is a great way to limit cooking time while getting similar low energy use as a slow cooker. For a traditional cooking experience, the induction stove top is a great alternative to the electric resistance cooktop. This method saves about 40 minutes in cooking time and uses about 22% less energy.

Manufacturer and	Crock-Pot	COSORI	Avantco	SUNAVO	Air Core
Product Image	SCR200-R slow	C3120-PC	IC1800	1500W	insulated pot w/
	cooker	pressure cooker	countertop	electric resistance	SUNAVO
			induction range	cooktop	electric resistance
	unativ				
Price	\$10	\$70	\$110	\$50	\$50
Cooking time (hours)	2.76	0.34	1.21	1.87	0.34
Energy use (kWh)	0.19	0.19	0.64	0.82	0.31
Cost (cents)	3.2¢	3.2¢	10.7¢	13.7¢	5.2¢

*Cost is calculated from the Californian 2019 average of 16.7 cents per kWh.

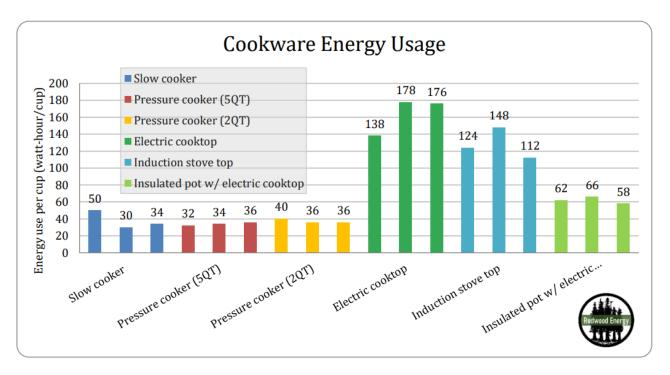


Figure 36: The results of the low power cooking study, the lowest energy use per cup were the pressure cooker and slow cookers.

Countertop Ovens (120V)

Are you looking it cook a full rotisserie chicken, but live in a tiny home or small electrified apartment? Well look no further, you can live large on a small circuit - countertop kitchen ovens are widely popular and can satisfy your oven cooking needs. The collection below represents the largest countertop ovens on the market that have various functions like convection and air fry technology.

Manufacturer	Luby Large	Aobosi	Galanz Airfry	Oster
and Product	Toaster Oven	Convection Toaster Oven	Toaster Oven	Countertop Oven
Image				
Oven Size (ft ³)	1.9	1.6	1.5	1.3
Dimensions (DxWxH) (in)	16.1 x 22.0 x 14.4	26.2 x 19 x 18.5	19.3 x 21.8 x 13.0	22.0 x 19.5 x 13.0
Power (W)	1800	1500	1800	1525
Price	\$133	\$169	\$199	\$220
Remarks	Mfr. Claims to be able to roast a 20 lb. turkey	Has rotisserie as well as upper and lower heating element settings	"Toast function" French doors	French door design allows for single door to be opened when checking on food. Dials or digital touch interface.

Manufacturer	Black and Decker	KitchenAid	Breville	Hamilton Beach
and Product	Toaster Oven	Dual Convection	BOV900BSS Smart Oven Air	Convection Oven
Image		Countertop Oven		
		Reducted		
Oven Size (ft ³)	1.1	1	1	-
Dimensions (DxWxH) (in)	21.5 x 14.5 x 11.2	16.4 x 18.5 x 13.0	17.5 x 21.5 x 12.7	20.6 x 16.5 x 13.1
Power (W)	1500	1800	1800	1500
Price	\$105	\$280	\$400	\$130
Remarks	Airfry setting Can fit a 9"x 13" pan	Built in temperature probe "Can bake 2 whole chickens (based on 3.6 lb. weight)	14 lb. turkey, LCD display, 6 independent heating elements, 13 cooking functions	Rotisserie, convection

Kitchen Hoods (Low Sound, High Air Flow)

To evacuate pollution from cooking properly, a quiet yet high air flow kitchen hood is essential. The effectiveness of kitchen hoods is so important that California is instituting a new policy in their building energy code - kitchen hoods for electric stoves must have a flow rate of 110 to 160 cfm and gas stoves must have a flow rate of 180 to 280 cfm, depending on the size of the unit. Venting pollution from gas cooking requires a higher flow rate because gas creates more pollutants when burned (like NO2, which is regulated by the EPA to

Proposed minimum range hood capture efficiency (CE) requirements, and proposed alternative airflow compliance requirements for demand-controlled range hoods

Dwelling Unit Floor Area (ft²)	Hood Over Electric Range	Hood Over Natural Gas Range
>1500	50% CE or 110 cfm	70% CE or 180 cfm
1000 - 1500	50% CE or 110 cfm	80% CE or 250 cfm
750 - 1000	55% CE or 130 cfm	85% CE or 280 cfm
<750	65% CE or 160 cfm	85% CE or 280 cfm
Or	ninimum of 300 cfm (no change from 20 kitchen ACH50 (applies to enclosed kitch	

maintain high outdoor air quality). The kitchen hood must also be at a sound level of 3 sones or less, so residents can use them comfortably. The following kitchen hoods meet this requirement in California, and are considered products for best practices for efficient, comfortable, and all-electric buildings.

Quiet Kitchen Hoods

	ProLine	Zephyr Power	KOBE	KOBE	FOTILE
	PLJW 125 series	Typhoon Series	Brillia CHX91 SQB-1	Premium RA38 SQB-1	JQG7501
Manufacturer and Product Image		AK2100BS			
Noise (sones)	1.5 @ 385 CFM 7.5 @ 900 CFM	2.5 @ 300 CFM	3 @ 300 CFM	3 @ 300 CFM	2.64 @ 510 CFM
Air Flow (CFM)	900	850	680	680	850
Width (inches)	30, 36	30, 36, 42, 48	30, 36	30, 36	30
Cost (\$)	\$719 (30 in) \$740 (36 in)	\$679 (30 in) \$629 - \$709 (36 in)	\$593 (30 in) \$600 (36 in)	\$539 (30 in) \$575 (36 in)	\$1,099.00

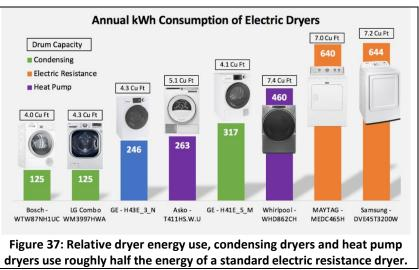
Quiet Low-Cost Hoods Compliant with 2022 Code

Manufact urer and Product Image	Broan QS136AA	Broan RP136WW	Broan	Whirlpool WVU57UC0FS	KitchenAid KVUB400GSS 30"	BV Range Hood
Noise (sones)	5.0 @ 210 CFM 5.0 @ 220 CFM 5.0 @ 230 CFM	0.5 @ 120 CFM* 7.0 @ 440 CFM	1.2 @150 CFM 3.0 @ 200 CFM 5.5 @ 280 CFM	0.5 @ low speed 5.2 @ 350 CFM	0.1 @ low speed 5.2 @ 400 CFM	1.5 @ 200 CFM 7.5 @ 750 CFM
Air Flow (CFM)	210/230 vertical, 220 horizontal	440	300	350	400	750
Width (inches)	36"	36"	30″	30"	30"	30"
Exhaust Method	Ducted & Ductless	Ducted	Ducted & Ductless	Ducted & Ductless	Ducted & Ductless	Ducted
Cost	\$85	\$170	\$200	\$220	\$365	\$340

*compliant airflow for a dwelling unit of 1500 ft^2 or less floor area

Electric Laundry Dryers

As our building systems become more efficient, the energy use of appliances becomes more apparent. Laundry loads can sometimes be the largest load, so ensuring that the most efficient equipment is used is important. More surprising may be that the first cause of high consumption convenience-households with in-unit is laundry run twice as many loads as households with only access to a central laundromat.¹¹⁷ While washing machines and clothes dryers use about the same amount of motor energy per load, boiling the water out of wet laundry uses 81% of all the energy in an average laundry load in 2010,¹¹⁸ assuming one is using a standard



~30% efficient gas dryer, rather than a ~250% efficient electric heat pump dryer.

Energy Star, a program led by the US Environmental Protection Agency (EPA), aims to inform consumers and businesses on how to cut down on operating costs by listing and ranking energy efficient products¹¹⁹. Until recently, both residential and commercial/coin-operated clothes drying machines were excluded from the list of Energy Star rated appliances because of their consistently high-power demand between all products available on the market. Innovative technologies like moisture sensors, heat pump drying and condensation drying have led to a rise in the availability of residential-grade Energy Star rated dryers.¹²⁰

Condensing Washer & Dryer—A combined appliance

Condensing Washer/Dryers combine both space and energy efficiency, and are ventless—laundry water instead goes down the drain. They are most common in retrofitted apartments in Europe, and run on 120V outlets, using as much energy as a hair dryer on medium and stresses fabrics less. After washing the clothes, the same machine dries the laundry using a condenser. A laundry cycle, from loading to unloading, takes 2-4 hours, depending on the fabric and load size.

"Oh my God, it's a dream come true. Set it and forget it is best thing since sliced bread... we throw our laundry in when we go to bed and wake up to a fresh ready batch. I'll never go back to the disappointment of opening up to wet laundry." – Sierra Martinez, a satisfied condensing combined washer/dryer user

	Magic Chef	Haier	Summit	Deco	Whirlpool	LG
Manufacturer	MCSCWD20W3	HLC1700AXW	SPWD2201SS	DC4400CV	WFC8090GX	WM3998HBA
and Product Image						
Price	\$720	\$1,000	\$1,000	\$1,200	\$1,500	\$2,000
Energy Use (kWh/year)	85	65	65	96	180	120*
Drum Capacity (cu. ft.)	2.0	2.0	2.0	3.5	2.8	4.5
Volts/Amps	120V/12A	120V/10A	115V/12A	110V/15A	240V/30A	120V/10A

Combination Condensing Washer & Dryer (120V)

*energy based on older model

Heat Pump Dryers

Heat pump dryers are also ventless but maintain a higher temperature than a condensing dryer and lower than that of electric resistance, and therefore dry clothing at a rate between the two. Note that smaller drum sizes hold less clothes, and consequently take less time to dry. Hybrid heat pump dryers combine resistance elements and heat pump technology to improve overall energy efficiency.

Heat	Pump	Dryers	(240V)
			,

Manufacturer and Product Image	Samsung DV22N685H	Blomberg DHP24400W	Kenmore Elite 81783	Beko HPD24412W	Whirlpool Hybrid WHD560CHW	Miele TWI180WP
Price	\$1,000	\$1,100	\$1,100	\$1,300	\$1,250	\$1,900
kWh/year	145kWh/year	149kWh/year	-	149kWh/year	460kWh/year	133kWh/year
Drum Capacity (cu. ft.)	4.0	4.1	7.4	4.1	7.4	4.1
Cycle Time (min)	60	46	-	46	70	35

Standard Electric Dryers

Energy Star ranked Laundry Dryers use a variety of strategies to better eliminate water from clothes, such as fans, humidity sensors and heating technologies. Electric resistance dryers require a vent, while condensing dryers do not. The following products use electric resistance to dry clothes.

Standard Electric Dryers (240V)

	Samsung DV45K76E	LG DLE1501	GE GTD65EB	Maytag MED3500W	Whirlpool WED75HEFW	Electrolux EFME417
Manufacture r and Product Image						
Price	\$400	\$450	\$500	\$650	\$650	\$700
Drum						
Capacity	7.4	7.4	7.4	7.4	7.4	8.0
(cu. ft)						
kWh/year	607	607	608	608	608	608

Electric Vehicles

In California, the greatest percentage of smog and greenhouse gas emissions in the state come from fuel burning vehicles. Electric vehicles create no direct air pollution, rely on a grid in California that is 50% renewables, use just 1/3rd the energy of gas engines. Electric vehicles are the key to reducing the carbon impact of driving, and their battery systems can provide resilience to your home by running critical electric loads when the power goes out—see below discussion of Vehicle to Home charging. The below section provides a list of 2022 model electric vehicles with their specifications, provided by Menlo Spark.³ For inspiration is also an example of a 1946 pickup truck electrification.



Manufacturer	Audi	BMW	BMW	Chevrolet	Chevrolet	Ford
Model	e-tron	i4	iX Drive 50	Bolt EV	Bolt EUV	F-150 Lightning
Passengers	5	5	5	5	5	4
Doors	5	5	5	5	5	2
MSRP (from) ¹	\$43,900	\$55,400	\$83,200	\$37,495	\$37,495	\$52,974
Federal Tax Credit ²	\$7,500	\$7,500	\$7,500	N/A	N/A	\$7,500
Car Body	Hatchback/SUV	Coupe	SUV	Hatchback	Hatchback	Truck
EPA Range (miles)	241	270	324	259	247	230
MPGe City / Highway	100/89			257/309	270/324	
MPGe Combined	95			281	293	
Battery Capacity (from)	82 kWh	83.9 kWh	111.5 kWh	65 kWh	66 kWh	98 kWh
Horsepower	295	170	181	200	200	563
0-60 Speed	7.9 seconds	5.5 seconds	4.4 seconds	6.5 seconds	7 seconds	4.5 seconds
Charge Time (240 volt)	7.5 hours	11-15 hours	9-12 hours	7 hours	7 hours	
DC Fast Charge Time ³	5%-80% in 38 min	80% in 31 min	80% in 35 min	100 miles in 30 min	100 miles in 30 min	15%-80% in 1:31
Max Cargo	53.1 cu ft	45.56 cu ft	61.8 cu ft	56.9 cu ft	57 cu ft	52.8 cu ft
Additional Notes						production to start in Spring 2022 on 2023 model



Manufacturer	Hyundai	Hyundai	Jaguar	Kia	Kia	Lucid
Model	Ioniq EV	Kona Electric	I-Pace S	Niro EV	EV6	Air Grand Touring
Passengers	5	5	5	5	5	5
Doors	4	4	5	4	4	4
MSRP (from) ¹	\$39,700	\$34,000	\$69,900	\$40,900	\$39,990	\$139,000
Federal Tax Credit ²	N/A	\$7,500	\$7,500	\$7,500	\$7,500	???
Car Body	Hatchback	SUV	SUV	Crossover	SUV	Sedan
EPA Range (miles)	220	258	234	239	232	469
MPGe City / Highway	132/98	132/108	80/72	136/100	123/102	121/122
MPGe Combined	114	120	76	117	112	121
Battery Capacity (from)	58.2 kWh	64 kWh	90 kWh	58kWh	64 kWh	112 kWh
Horsepower	139	195	197			
0-60 Speed	5	7.9	4.5 seconds	7.5 seconds	8 seconds	3.0 seconds
Charge Time (240 volt)	6 hours, 5 minutes	6 hours, 10 minutes	13 hours	9 hours	7.5 hours	
DC Fast Charge Time ³	80% in 54 min	80% in 54 min	80% in 45 - 85 minutes	80% <mark>i</mark> n <1 hour	80% in <1 hour	
Max Cargo	56.2 cu ft	39.3 cu ft	25.3 cu ft	49.6 cu ft	45.9 cu ft	
Additional Notes			2020 model			



Manufacturer	Mercedes Benz	Mini	Nissan	Nissan	Polestar	Porsche
Model	EQS	Cooper SE	Leaf S	Leaf e+ S	Polestar 2	Taycan
Passengers	5	4	5	5	5	4
Doors	4	2	4	4	5	4
MSRP (from) ¹	\$102,310	\$29,900	\$29,900	\$36,550	\$45,900	\$82,700
Federal Tax Credit ²	\$7,500	\$7,500	\$7,500	\$7,500	\$7,500	\$7,500
Car Body	SUV	Hatchback	Hatchback	Hatchback	Sedan	Sedan
EPA Range (miles)	340	114	149	226	270	200
MPGe City / Highway	92/99	119/100	123/99	118/97		76/84
MPGe Combined	95	110	111	108		79
Battery Capacity (from)	115 kWh	32.6 kWh	40 kWh	62 kWh	100 kWh	79.2 kWh
Horsepower	329	181	147	215		
0-60 Speed	5.9 seconds	6.9 seconds	7.4 seconds		7 seconds	5.1 seconds
Charge Time (240 volt)	8 hours	4.25 hours	8 hours	10 hours	7 hours	
DC Fast Charge Time ³	80% in 23 minutes	80% in 39 min	80% in 40 min	80% in 43 min	80% in 31 min	
Max Cargo	62.5 cu ft	7.45 cu ft	30 cu ft	30 cu ft	14.27 cu ft	14.37 cu ft
Additional Notes						other models with higher range/power



Manufacturer	Rivian	Tesla	Tesla	Tesla	Tesla	Volkswagen	Volvo
Model	R1T	Model S	Model X	Model 3	Model Y	ID.4 Pro	C40 Recharge
Passengers	4	5	5 to 7	5	5 to 7	5	
Doors	5 or 7	4	4	4	4	5	
MSRP (from) ¹	\$67,500	\$94,990	\$104,990	\$44,990	\$58,990	\$40,760	\$58,750
Federal Tax Credit ²	\$7,500	N/A	N/A	N/A	N/A	\$7,500	\$7,500
Car Body	Truck	Sedan	SUV	Sedan	SUV	SUV	SUV
EPA Range (miles)	314	405	348	272	330	260	226
MPGe City / Highway	74/66	124/115	107/97	138/126	127/117		94/80
MPGe Combined	70	120	102	132	122		87
Battery Capacity (from)	135 kWh	100 kWh	100kWh	60 kWh	80 kWh	82 kWh	80 kWh
Horsepower		518	502.9+258.8	283			
0-60 Speed	3 seconds	3.1 seconds	3.8 seconds	5.8 seconds	4.8 seconds	7.7 seconds	4.7 seconds
Charge Time (240 volt)		8.75 hours	5.75 - 8.75 hours	5.75 hours			
DC Fast Charge Time ³	80% in 41 min	80% in 40 min at Supercharger	80% in 50 min at Supercharger	80% in 30 min at Supercharger			
Max Cargo	11.65 cu ft	58.1 cu ft	81.21 cu ft	12 cu ft	66 cu ft	55.6 cu ft	11
Additional Notes		other models with higher ranges	other models with higher ranges	other models with higher ranges	other models with higher ranges		

EVs and Outdoor Recreation Inspiration



Gas to EV Conversions

Story from Amy Dryden of Franklin Energy "Commuting by bike in Oakland and inhaling the exhaust of a 1950s Chevy made it crystal clear I could not put our fixer-up dream truck, a classic 1946 Ford pickup, back on the road with a gas engine. The climate friendly solution? Electrify it! After a couple of years of puttering and painting, we have an all-electric antique with a maximum cruising and parading range of 30 miles—plenty enough. The Motor went from 400lb flat V-8 engine with 160lbs of fuel, 560lbs total, to a 60lb motor with 300lbs of batteries-360lbs, 200lbs lighter than before. Level 1 charging is accessed under gas tank cap and Level 2 at front of truck. The battery design includes



Figure 38: Electrified 1946 Fork Pickup truck.¹²¹

handmade battery racks, hood latch, and weatherproofing -- a labor of love that can share the road with bicyclists."

Electric Cargo Bikes

The first cargo bikes were human powered and constructed specifically to transport loads by tradesmen delivering mail, bread, milk, and other goods. Today, electric cargo bikes integrate an electric motor which assists the rider with propulsion and operate like hybrid vehicles, where the electric motor combines battery propulsion with pedal power instead of internal combustion engine power. By emitting no CO2, replacing car trips with E-cargo bike rides helps reduce CO2 emissions. Batteries are rechargeable and can travel up to 15-25 mph on average. The design includes cargo areas in the front, back, or sides of the bike. Many models include not only cargo areas for the transport of goods, but leash hookups for pets and seating with seat belts for children. The popularity of E-cargo bikes is on the rise and growth is projected to be exponential in the next few years as the reserves of crude oil declines leading to a high demand of vehicles that run on alternative energy. According to Persistence Market Research, "The global electric cargo bikes market is estimated to be valued at US\$ 402.7 Mn by the end of 2018 and reach US\$ 1,095.2 Mn by the end of 2026."

	Co - Co			
Name	Radwagon 4 – Rad Power Bikes	The Original – Bunch Bikes	The Coupe – Bunch Bikes	The K9 – Bunch Bikes
Payload Capacity	350 lb	350 lb	350 lb	350 lb
Battery	48V 14Ah	48V 13.6Ah	36V 20Ah	48V 13.6Ah
Motor	750W	500W	250W	500W
Range	25-45+ miles per charge	25-35 miles per charge	Up to 75 miles per charge	25-35 miles per charge
Charge Time	3-7 Hours	4-6 Hours	2-3 Hours	4-6 Hours
Max Speed	20 mph	15-20 mph	20 mph	15-20 mph
Price	\$1,699	\$4,499	\$5,999	\$4,699

Name	The Preschool – Bunch Bikes	GSD S00 - Tern Bicycles	Cargo XL – Urban Arrow	E- classic X2s -Xtracycle
Payload Capacity	350 lb	440 lb	418-606 lb	400 lb
Battery	48V 13.6Ah	Single 500 Wh or Dual 1000 Wh	400Wh – 500 Wh	1000Wh (Two dual 500Wh packs)
Motor	500W	36V/250W	250W	250 W
Range	25-35 miles per charge	500Wh 32-62 miles 1000Wh 620125 miles	20-40 miles per charge	50-100 miles per charge
Charge Time	4-6 Hours	4.5 Hours	3-4 hours	4-5 hours
Max Speed	15-20 mph	20 mph	15 mph	28 mph
Price	\$4,999	500Wh - \$4,999 1000Wh - \$5,799	\$6,699	\$6,414.50
	C. C.	Cere O		
Name	Electric Supermarche - Yuba	Packa - Blix	Payload - Magnum	XP Step-Thru – Letric
Payload Capacity	300 lb	400 lb	350 lb	330 lb
Battery	36V	1171 Wh	46V 13Ah	48V 10.4Ah
Motor	250V	750W	500W	500W
Range	20-55 miles per charge	70 miles per charge	25-55 miles per charge	45+ miles per charge
Charge Time	4.5 Hours	5 Hours	6 Hours	4-6 Hours
Max Speed	20 mph	20 mph	20-25 mph	20 mph
Price	\$5,500	\$1,599	\$2,499	\$899

Electric Vehicle Supply Equipment (EVSE)

EV Charging standards have been developed under the EVSE protocol. There are three levels, Level 1, Level 2, and Level 3 (aka DC Fast Charging). These levels are associated with how much power can be delivered to your car. The EV charger can be connected to the grid via a hardwired connection to an electrical panel, done by an electrician, or a NEMA (National Electrical Manufacturer's Association) standardized outlet. For Level 1 this will be the standard 120-volt and 15 to 20-amp socket found on your kitchen counter, bathroom, or bedroom outlet. For Level 2 chargers, depending on the power requirement you may see a typical 30-amp electric clothes dryer outlet, also called NEMA 14-30, or a typical 50-amp electric oven outlet, called NEMA 14-50; or else the charger may be hardwired by an electrician. DC Fast Chargers use DC power, as opposed to AC power coming from the grid, to charge the battery of your car. Level 3 chargers are almost never found in single-family homes, due to the amount of power needed.

	Level 1 ¹²²	Level 2 ¹²³	Level 3
Electrical	120 Volts, 15 to 20 Amps	240 Volts, 20 to 40 Amps, 30	DC Fact Charging 12kW/ or greater
Specifications	maximum	Amps is common	DC Fast Charging, 12kW or greater
Grid Connection, NEMA Receptacle	NEMA 5-15, NEMA 5-20	NEMA 14-30, NEMA 14-50, Hardwired	Always Hardwired, very rare outside of Multifamily and Commercial applications
Connector Types	SAE J1772 aka CCS	SAE J1772 aka CCS	CHAdeMO, SAE J1772 aka CCS + 2 pins, Tesla proprietary

EVSE Level 2 EV Chargers

	SolarEdge	Juicebox ¹²⁴	Chargepoint ¹²⁵	Siemens
	LJ40P-KIT-SA-EV-S	JuiceBox 40	ChargePoint Home Flex	VersiCharge
	A	or Contraction		
Connector	SAE J1772	SAE J1772	SAE J1772	SAE J1772
NEMA Types ¹²⁶	NEMA 6-50	Hardwired or Plug (NEMA14-50P)	Hardwired or Plug (NEMA 6-50 or 14-50)	Hardwired or Plug (NEMA 6-50)
Output Amps	40	40	50	30
Output Power (kW)	Up to 9.6	Up to 9.6	3.8 - 12	1.8 - 7.2
Mounting Method	Wall-mounted	Wall, Column, or Pedestal	Wall, Column, or Pedestal	Wall-mounted
Input Amps (240V)	40A	40A	50A	32
Breaker Size (Amps)	50, 2-phase	50, 2-pole	50, 2-pole	40, 2-pole
Input Voltage	240 AC	208-240 VAC, 1-phase	208-240 VAC, 1-phase	208-240 VAC
Input Power	-	10,000W	10,000W	7,700W
Price	\$550	\$599 (base)	\$699	\$730

Vehicle to Home and Vehicle to Grid Charging

Vehicle-to-Home Charging was developed in Japan after the 2011 tsunami closed the nation's nuclear power plants. Nissan pioneered the concept of **"Vehicle-to-Home" (V2H)** which uses a charger to isolate a home from the grid and draws on the vehicle's battery power for its electrical needs when utility grid power is not available. Nissan estimates that its all-electric Leaf can power an average home in Japan for two to four days without solar,¹²⁷ and with rooftop solar the system is sufficient for off grid living most of the year. The term **"Vehicle-to-Grid" (V2G)** describes the situation where the car's excess electricity is provided to the utility grid. The International Energy Agency estimated that in 2030 there will be 130 million electric vehicles on the road, which will contain almost ten times the amount of energy storage needed for a renewably powered grid.¹²⁸

Available Soon in the United States

	Wallbox ¹²⁹	Ossiaco ¹³⁰	Nuvve ¹³¹	Fermata Energy ¹³²
	Quasar	dcbel	PowerPort	ź
Vehicle-to-Home	X	Х	Х	Х
Vehicle-to-Grid			Х	Х
Other Capabilities	 It charges and discharges through a CHAdeMO vehicle connector Max power of 7.4 kW 	 Also operates as a solar inverter and home energy management system 	 Max 3-phase power of 99kW Max single-phase power of 19kW for commercial use 	 Commercial and residential capabilities Coming to the US market in 2021

Not Available in the United States

A plethora of companies outside the United States have V2H and V2G chargers, demonstrating that the market is ready for this technology. Using a car's battery to power your home or to give back to the grid will be an essential service in our all-electric future.

Vehicle to Bu	Vehicle to Grid (V2G) Chargers					
Honda	Mitsubishi	Nissan	Nissan	Endesa	OVO	Princeton
		LEAF to Home NISSAN Officer address	Nissan		6	Power Systems

Energy Management Systems

This section focuses on products that can monitor energy in the home as well as control it. The smart panels and smart circuit splitters shown below can avoid power upgrades by prioritizing different electric loads, like pausing EV charging, allowing the dryer to run, the restarting EV charging. Other products allow scheduling loads, connecting with solar PV, and home battery charging optimization, among many other features. See above for the Ossiaco product.

Whole House Panels

	Span ¹³³	Eaton ¹³⁴ Pow-R-Command	Koben ¹³⁵ GENIUS Smart Panel	Koben Genius Smart Panel 50 mm (21.6 in) 23 mm (9.32 in) 60 mm (3.8 in)	Leviton Smart Load Center
Cost	installation costs	ТВА	\$3,495	\$5,545	ТВА
Size	100-200 A	120/240 V System (1A) and 480/277 V System (2A)	Up to 200A at 240Vac, up to 200A at 120Vac (including one additional source of 100A), Up to 240A per phase for 3 phase	Up to 500A at 240Vac, Up to 250A at 120Vac (including one additional source of 100A), Up to 200A per phase for 3 phase	100A to 225 A Loads
Number of Circuits	-	Can add expansion panels up to 168 controllable circuit breakers	UP to 18 circuits	UP to 24 circuits	20 to 66 circuits
Max Amps	225A bussing (whole panel)	Continuous Current Rating 100-600 A (whole panel)	maximum of 50A continuous (circuits)	maximum of 50A continuous to support 60A breaker	-
Solar	4 KW system	-	Yes	Yes	-
Description	Plug in play solution for rooftop solar, battery storage and EV charging	Designed to optimize power distribution systems by decreasing electrical equipment footprint and consolidating protection devices within a single enclosure	Can integrate EV Charging, Solar, Battery Storage, Generator, and your utility whether you are planning for the new energy era or have already installed your new energy technology	Can integrate EV Charging, Solar, Battery Storage, Generator, and your utility whether you are planning for the new energy era or have already installed your new energy technology	-

Subpanels

Juppaneis			
Eaton ¹³⁶	 Programmable breakers to 	Lumin ¹³⁷	Real time balancing of battery use
Energy Management	prioritize loads in power	Smart Panel	and EV charging
Circuit Breaker (EMCB)	outage scenarios, control		 Manages renewable generation,
	shedding of lighting and plug		energy use and storage
	loads		 Dynamic switching of loads based
	• Remote cycling of HVAC,	8	on time of use rates
	WH, to offset energy	lumîn. *	 Off-grid mode sheds non-critical
	demands and save money		loads and islands
E.T.N.	Can connect with solar		• Can pair with batteries to create an
	monitoring, home networks		integrated energy management
Available for purchase	and demand response	\$2,500 – 4,000 Single	system, removes requirement of a
	In the future could simplify	Family home Install	subpanel or protected loads panel
	EV charging		 Programmable schedules to
			automatically control loads
			• Max size: (x6) 60A, (x6) 30A

Smart Circuit Splitters (EV Charging and Appliances)

There are a few types of smart circuit splitters shown in the table below. Smart circuit breakers allow two devices (typically high power) to share a circuit, which can avoid an electrical panel upgrade (For example, like an EV charger and a Dryer). A more sophisticated version of this (DCC and EVduty) will actually monitor the whole home's power consumption then adjust EV charging accordingly. The Neo Charge and the Dryer Buddy both come with built in plugs for attaching to the wall and two appliances, so they are easy to install. Both products also have two options for power sharing – the first, power is supplied to one device or another, and the second, power is supplied to two devices simultaneously. The SimpleSwitch is typically hardwired and just has the first option of powering one device at a time. The Thermolec DCC products and the EVduty will both monitor a whole homes power consumption – however the DCC products will turn EV charging off when the load on the home panel exceeds 80% of its rated capacity, versus the EVduty that will determine the left-over power space on the panel, then supply this to the EV for continuous charging.

(more on the next page)

SimpleSwitch ¹³⁸ 240MEV Circuit Switch				
Cost (\$)	ТВА			
Switch On/Off Between Two Devices	Yes			
Continuous Power to Two Devices	Yes, when total demand of panel is below 80% capacity			
Monitors Whole House Loads	yes			
NEMA Outlet	Hardwired			
(NEMA-Amps)	(Level 2 charger: NEMA 14-30, 14-50, 10-30, 10-50, 6-50)			
Additional Notes	SimpleSwitch 240MEV changes the charging current to the EV in real-time in response to the apartment/condo's varying loads. The main circuit breaker's total power consumption does not exceed 80% of the full allowable load. SimpleSwitch 240MEV will only allow power to be delivered to the EV charger if the total demand of the panel is below its 80% capacity.			

	Neo Charge ¹³⁹	BSA	SimpleSwitch ¹⁴¹	Splitvolt ¹⁴²	Thermolec ¹⁴³	EVduty ¹⁴⁴
	Smart Splitter	Electronics 140 Dryer Buddy	240V Circuit Switch	Splitter Switch	DCC	Smart Current Sensor
	Ju			Q		C duty
Cost (\$)	\$500 (Appliance) \$550 (Dual Car)	\$200 – 365 (several outlet versions)	\$649 (240V) \$729 (EV) \$550 (120V)	\$319	\$1,050 (DCC-9), \$945 (DCC-10)	\$500
Switch On/Off Between Two Devices	Yes	Yes	Yes	Yes	NA	NA
Continuous Power to Two Devices	Yes	Yes	No	No	NA	Yes, shares power between appliance circuit and EV circuit
Monitors Whole House Loads	No	No	No	No	Yes, if total panel exceeds 80% rated load, turns off EV charging. Reconnects automatically	Yes, monitors a unit/home's current draw, left over current will be used to charge EV
NEMA Outlet (NEMA-Amps)	10-30, 14-30, 14-50, (10-50 for portable))	10-30 to 10- 30, 10-30 to 14-50, 14-30 to 14-30)	Hardwired, Optional Plugin	10-30, 14-30, 14-50	Hardwired	Hardwired, or NEMA 6-50, 14-50 outlet
Additional Notes		digital display that shows the draw of each load.	120V version as well	Full color display screen	Multifamily and Single Family, DCC-10 uses one double pole breaker slot	Multifamily and Single Family.

Solar Photovoltaic Panels

The cost of installing solar on a home depends on the amount of electricity a homeowner wants to generate. In addition, the state you are in, how much energy you use, your roof's sunlight exposure and complexity, panel manufacturer, and size of the system all contribute to the costs of a solar array. Over the last 10 years residential photovoltaic systems have dropped more than 60% for a commonly used 6 kW system from \$50,000 to about \$20,000 or less. There is a 22% tax credit from the Federal Government on installing solar in homes in the year 2021 and by the year 2022 there will only be available tax credit of 10% to commercial buildings. About 47% of the cost of solar systems is solar equipment, 35% of cost on installation and permits, and 18% of cost is operation and maintenance. Below are some of the leading manufacturers of solar panels with their associated cost from August 2020. Unshaded good exposure solar arrays produce power that ends up costing only 6-8 cents per kWh over the life of the system. It pays to own the system and to maximize the power output by going **large** and **efficient** to decrease the amount of grid power you need to buy. Think of solar panels as the way to make electrification extremely cost effective and saving hundreds of dollars over the course of the solar array's lifetime.

	SunPower	Q Cells	REC	LG	Winaico
	Maxeon [®] Gen5	Q. Peak DUO ML-G9	Alpha	Neon 2	WSP-340MX
					19.4% EFFICIENCY UP TO 340W 60 CELLS
Туре	Monocrystalline	Monocrystalline	Monocrystalline	Monocrystalline	Monocrystalline
Power Output (W)	400	390	370	345	340
Efficiency	22.3%	20.8%	21.2%	20.1%	19.4%
Size (in) (LxWxD)	Contact	72.4 x 40.6 x 1.3	67.8 x 40 x 1.2	66.9 x 40 x 1.6	67.2 x 40.5 x 1.4
Price (\$)	SunPower	\$240	\$360	\$310	Contact Winaico

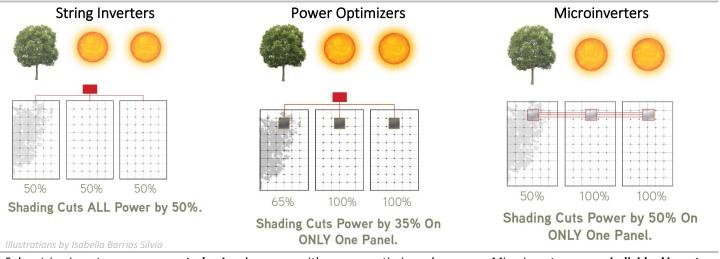
	Solaria PowerXT-370R-PD	Panasonic HIT		Canadian Solar	Jinko Solar
Туре	Monocrystalline	Monocrystalline	Monocrystalline	monocrystalline	monocrystalline
Power Output (W)	370	340	275-315	237-255	455
Efficiency	19.4%	20.3%	19.2%	19.9%	20.6%
Size (in) (LxWxD)	63.8 x 43.9 x 1.6	62.6 x 41.5 x 1.6	65.0x 39.1x 1.38	81.8x39.1x1.38	85.91x40.51x1.59
Price (\$)	\$360	\$340	contact	contact	Contact

Solar Inverters and Solar Array Sizing

Solar inverters are one of the most important parts of solar panel а system - they take energy from solar panels and convert it from DC power to AC power to use within a building. offset the То average energy use of a typical 1,200 square foot house,



the solar array will be about 200 square feet and 4 kW of DC power. For an average 2,000 square foot house, the solar array will be about 400 square feet and about 8 kW of DC power. Each panel is about 20 square feet and about 400 Watts per panel. To power an average electric car for a year (12,000 miles), it requires an additional 2 kW solar array using 100 square feet of roof space.



Solar string inverters use **one central inverter** connected to all solar panels in a **single circuit**, such that one panel's shading affects the power produced by all panels. The circuit may have multiple wired ("strings") connecting the panels.

Advantages: lower installation and maintenance costs

Disadvantages: warranty will be shorter (10-12 years) compared to micro-inverters (25-year warranty).

A solar array with power optimizers has **one central circuit / inverter making** wiring easier to install, and **multiple system optimizers** on each solar panel allows **each panel to provide maximum power** without being affected by other panels negatively.

Advantages: similar advantages as microinverters but at a lower cost and have a 20–25year warranty.

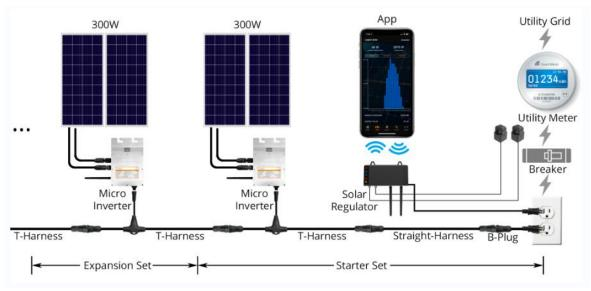
Disadvantages: higher maintenance costs since they are exposed to the environment on the roof. Central inverters only have a 10-12-year warranty. Microinverters are an **individual inverter and circuit on each solar panel**, allowing them to operate independently to provide maximum power and to **not be negatively affected by other panels**.

Advantages: can track production of each panel individually, making it easier to detect if panels need maintenance. Disadvantages: more hardware the on roof requires more maintenance compared to a string inverter.

Solar Array Size and the Watt Diet

The size of your electrical panel will cap the size of your solar array – because the code limits the maximum solar circuit to 20% of the size of the panel, a 100 Amp electric panel is limited to 20-amp solar circuits. Because long duration loaded circuits cannot be loaded to their maximum for safety reasons, this means only 16-amps are available (the "80%" rule). A typical solar array for a home is 240 volts, so this multiplied by 16-amps gives you a 3.8 kW max of AC power. However, most inverters allow for "clipping" which means you can install a solar array that is larger than 3.8 kW DC. Each inverter company allows a different "inverter load ratio" or how much an inverter can be overloaded. For the state-of-the-art Solar Edge and Enphase inverters, this ratio is 1.6, meaning you can have a max solar array DC size of 6.0 kWdc. When the solar array is producing more than the 3.8 kW AC the inverter can process, the excess energy is "clipped". However, this allows for the max amount of energy allowed by the inverter for more hours of the day, instead of just at around noon. Using DC coupled battery storage can also mitigate clipping by moving excess energy into storage instead of clipping it. With today's low solar panel prices and comparatively higher grid power prices it often makes good sense to install solar panels up to the inverter's load ratio, which can result in a cost less than 8 cents per kWh.

SolarRegulator by Legion Solar The grid-tied Solar System, А technology that enables you to contain generated energy behind your meter where the utility company does not own to allow you to generate your own electricity unrestricted. The system is scalable starting as small as



300W and can expand in stages of 300W depending on your budget and needs. Once your system is large enough to have excess energy to store during daylight, you can add expansion sets for nighttime consumption, this expansion set enables the solar panels to charge the batteries, solar panels to supply power to the micro inverters, and batteries to supply power to the micro inverters. No permit needed, plugs in the wall, solar alternative to a backup generator, and a bill saver.

Solar Edge –	Combined EV	/ Charger	and Solar	Inverter
Joidi Lage		Charger	und Solui	III V CI LCI

9 solar 200	Model	SE3800H-US	SE7600H-US	
	Maximum Ac Power Output (VA)	3,800 @ 240V	7,600 @ 240V	
	AC Output Voltage Range (Vac)	240	240	
	AC Frequency (Hz)	59.3-60-60.5	59.3-60-60.5	
	Max DC Charger Power (W)	9,600		
	EV Charger Connector Type	SAE-J1772-2009, aka CCS		
$\mathbf{\bigcirc}$	Maximum DC Power (W)	5,900	11,800	

Enphase - Microinverters

	Model	IQ7	IQ7X	IQ7	IQ7A
	Price (\$)	147	175	155	179
	Max Output AC Power (VA)	295	320	250	366
	DC Input Power (W)	235 - 440	320 - 460	235 - 350	350 - 460
	Max DC input Voltage (V)	60	79.5	48	58

Solar Edge – Single Phase Inverters

	SE3800H-US	SE6000H-US	SE7600H-US	SE10000H-US	SE11400H-US
	· · · · · · · · · · · · · · · · · · ·				
Maximum Ac Power Output (VA)	3,800 @ 240V	6,000 @ 240V	7,600 @ 240 V	10,000 @ 240 V	11,400 @ 240 V
AC Output Voltage Range (Vac)	240	240	240	240	240
Max Total PV Input Power (240V DC)	7.6 kW	12 kW	15.2 kW	22.0 kW	22.8 kW
Max. PV Input Current per String @ 240V (dc)	10.5 A / 2520 W	16.5 A / 3960 W	20A / 3720 W	30.5 A / 7320 W	30.5 A / 7320 W
Smart EV Charger AC Max (Grid/Battery/PV) (W)	9600W (Level 2)	9600W (Level 2)	9600W (Level 2)	9600W (Level 2)	9600W (Level 2)
Min Electrical Service Size (Amps), OR:	100A	200A	200A		
Minimum Busbar Rating (Amps)	100A	125A	125A		

Solar Edge – Three Phase Inverters

	SE3800H-US	SE5000A-US	SE6000H-US	SE11400H-US	SE10000A-US
Maximum Ac Power Output (VA)	3,800 @ 240V	5,450 @ 240 V	6,000 @ 240V	11,400 @ 240 V	10,950 @ 240 V
AC Output Voltage Range (Vac)	240	240	240	240	240
AC Frequency (Hz)	59.3-60-60.5	59.3-60-60.5	59.3-60-60.5	59.3-60-60.5	59.3-60-60.5
Max. Input Current @ 240V (dc)	10.5 A / 2520 W	15.5 / 3720 W	16.5 A / 3960 W	30.5 A / 7320 W	30.5 A / 7320 W
Min Electrical Panel Size (Amps)		100A			

Low-Cost Resilience

A full home sized solar array and battery system can be costly, so this section aims to provide products that can help improve your home's resilience, but for an affordable cost. When the power grid goes down, having a back up power for lighting and phone charging at a minimum is essential. This section also provides a solution to propane fueled camp stoves.

Electric Generators

Electric generators are high-capacity batteries that can provide power to range of devices (devices with 12V car ports that use DC power or devices with 120V plugs typical in a home). To recharge the internal battery, you can use solar, car batteries, or directly from the grid. The batteries go up in cost as their capacity increases which is measured in Watt-hours. For example, the Goal Zero Yeti 500X could power a 10-Watt lightbulb for 50 hours or could charge a 12W smart phone 42 times. The largest two batteries shown below, have a higher rate of power supply (amperage) which enables them to power more energy/power consuming devices. As another example, the Goal Zero Yeti 6000X could run an average full-sized fridge (100W) for 60 hours.

	Pecron S200	Rockpals	RIVER 600	Goal Zero Yeti 500X	Goal Zero Yeti 1500X	Goal Zero Yeti 6000X
Picture						
Price	\$170	\$220	\$350	\$700	\$2000	\$5000
Solar charging	Yes	Yes	Yes	Yes	Yes	Yes
Battery Capacity (Wh)	193	288	288	500	1500	6000
Output Voltage (V)	5, 12 (VDC) 120 (VAC)	5, 12 (VDC) 120 (VAC)	5, 12 (VDC) 120 (VAC)	5, 9, 12, 20 (VDC) 120 (VAC) / 2.5A	5, 12, 20 (VDC) 120 (VAC) / 16.5A	5, 12, 20 (VDC) 120 (VAC) / 16.5A
Full charge time with 120VAC input (hrs)	6-7	6-7	1.6	4.5 (120V/1A)	7 (120V/2A)	12 (120V/5A)

Electric Cooking on Small Batteries

Electric cooking devices such as induction stovetops are viable alternatives to natural gas cooking options because they eliminate the risks of burning natural gas. However, typical induction stoves require a lot of power and can use up battery storage quickly. The alternative cooking devices shown below can be powered by electric generators more efficiently and use a typical car outlet (which are in all electric vehicles as well). For example, the RoadPro car frying pan can run for 8.3 hours using the Goal Zero Yeti 1500X. Keep in mind only the larger electric generators will pair with these cooking devices because of their amperage draw.

	RoadPro	RoadPro	RoadPro
	Car Frying Pan	Car Oven	Crock Pot
Price	\$30	\$35	\$50
Watts	180	144	150
Voltage	12V DC	12V DC	12V DC
Amps	15	12	12
Run time with Goal Zero Yeti 1500X (hr)	8.3	10.4	10

Back-up Battery Light Bulbs

These Light bulbs are equipped with backup batteries that stay charged while power is being supplied as normal and get discharged when power goes out. This is a viable option for areas that require constant lighting and cannot be disturbed even during power outages.

Picture of the LED Light Bulb + Battery			At and an and and an and and an and	
Model	GE - A21	YKDtronics	JackonLux	Neporal
Lighting Hours on Battery Power (hrs)	5	3-4 3-4		4-5
Wattage (W)	8	5	9	15
Lumens	760	500	850	800
Lumens/Watt	95	100	94.44	53.33
Price	\$15	\$8	\$9	\$11

Electric Camp Stoves and Grills

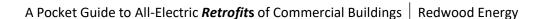
Biolite CampStove 2 is a camp stove that burns twigs found at any campsite with a battery-powered fan that creates a vortex of hot, smokeless fire. Biolite cooks food quickly while simultaneously recharging the battery from the heat, which is transformed into electricity and can additionally charge a headlamp or cellphone. This Biolite is perfect for backpacking because it is lighter than the average butane canister. An additional grill attachment also available, shown in the image on the right above, for cooking small meals. This model also provides the option of USB charging for small electronics. The specs for the stove are below:

- Charge phones, lights, and more with 3W generated power
- Burn twigs, sticks, wood scraps, or <u>pellets</u>
- Boil Time: 1L in 4.5 min
- Battery Capacity: 2600 mAh
- Packs down to size of a 32oz wide mouth water bottle
- Weight: 2.06 lbs



BioLite FirePit: Enjoy the warmth, smell, crackle, and feel of a wood campfire, but fan-assisted to reduce smoke. With capacity for up to 4 standard firewood logs, the BioLite FirePit creates hyper-efficient flames with patented airflow technology and gives you a front-row seat to the magic thanks to the X-Ray mesh body, enabling 360 views. Lift the fuel rack and toss in charcoal to transform it from a fire pit to a portable hibachi style grill, complete with an included grill grate. Control the size of your flames manually or remotely with the free Bluetooth app.

- Fuel: Burns firewood or charcoal
- Burn time: 24hr on low, 10hr on medium, 5hr on High
- Dimensions:
 27" x 13" x
 15.8"
- Weight: 19.8 lbs



Electric Battery Storage

Battery storage provides resiliency during disasters and shorter power outages, can be sold to utilities as a resource for their grid management, or allow you to go off-grid in more rural regions. Solar electric panels, with rare examples of residential wind turbines and micro hydro turbines, are paired with batteries and often an energy management system to make it easy for occupants to live within their energy budget. An innovation discussed above, vehicle to home charging, gives the possibility of delivering more power to a home with an electric car, a needed alternative to the too-common practice of using gas generators to meet loads during the least sunny parts of a winter. Owners and builders can include the full solar plus energy storage when they build or remodel, or pre-wire for the capability to add these systems later. The Clean Coalition has developed the "Electrification and Community Microgrid Ready" (ECMR) document to guide the easy and inexpensive installation of prewiring for grid interactive solar plus energy storage systems.¹⁴⁵

Battery Systems

Battery system prices have dropped 87% in price over the last decade, from \$1100/kWh in 2010 to \$156/kWh in 2019, helping drive the rapid international growth in affordable electric vehicles and home batteries.¹⁴⁶ Home batteries can be modest and scaled to a reduced set of power needs during outages, or large and able to take your home "off--grid" altogether. Home batteries are now so common that you can pick up a Yeti battery power pack as an alternative to a home generator at Home Depot.¹⁴⁷ Sunshine is roughly 1/5th as strong on Winter Solstice as Summer Solstice, which makes powering a home off grid with just solar panels a challenge without significant efficiency efforts, resorting to fossil fuel generators, or getting power from a grid-charged electric car (see below Vehicle to Home section). Home batteries are made with a variety of chemicals and minerals, but leading products currently all incorporate Lithium, which is highly reactive, lightweight, and relatively common, found on every continent in rocks of volcanic origin and mined heavily in Chile, Australia, and China. Some manufacturers such as Sonnen include inverters Wi-Fi integration and in the cabinet as a standalone unit.

	DC Batteries			AC Batteries			
DC Battery	Blue Planet Energy	LG RESU 10H	SimpliPhi Power 2.4	Tesla Powerwall	Panasonic EVDC-105	Sonnen Eco	Sonnen EcoLinx
				TESLA		Ω	Q
Capacity (kWh)	8, 12, 16	9.3	2.4	13.5 (combinations up to 135)	5.7, 11.4, 17.1	5 – 20 (2.5 kWh steps)	10, 12, 14, 16, 18, 20
Round Trip Eff.	98%	94.5%	98.0%	98%	89%	90%	86%
Chemistry	Lithium Iron Phosphate	Lithium-ion	Lithium Iron Phosphate	Lithium Nickel Manganese Cobalt Oxide	Lithium-ion	Lithium Iron Phosphate	Lithium Iron Phosphate
Price		\$5,520		\$7,600 (+ \$2,500 install)	\$12,700, \$15,300 \$18,500	\$9,000 (5kwh)	

Electrically Heated Swimming Pools and Hot Tubs

Utilizing a heat pump can be an efficient way to address the energy demands of heating a pool. In addition, solar thermal can an efficient way to heat pools or supplement pool heating.

Contractor perspectives on heat pump pools:

- **They are simpler**: Heat pump pool heaters are relatively new to most contractors on the market in the Bay Area, but a common consensus is that heat pump pool heaters are simpler to install than gas pool heaters in new single-family construction because of the challenges of running gas lines compared to the simplicity of a 40-Amp electrical wire in residential settings.
- **They work well**: Heat pump pool heaters work well year-round, and Hayward and AquaCal are the locally favored brands due to their contractor technical support. AquaCal is especially favored for integration into automatic of pool covers. The AquaCal HeatWave SuperQuiet lives up to its name and is especially quiet.
- They cost less to operate: Heat pump pool heaters save pool owners on their utility bills compared to gas because they collect 5 or more units of heat for every 1 unit of electricity, while gas pool heaters use 6 times as much energy, collecting only 0.8 to 0.9 units of heat for every 1 unit that is burned. ¹⁴⁸ See cost calculations in the Appendix for further detail.
- Winter pools should be paired with efficiency measures: Pool covers dramatically reduce heat loss, and contractors also advocate for automatic pool covers. Floor return lines, which prevent stratification (cold water at the bottom of the pool and hot water at the top) are common in older pool designs and are an important efficiency measure. See the schematic in the Appendices. Large outdoor pools that are kept warm during the winter can use multiple standard heat pumps that are designed to be integrated together to meet the higher heating demand. Generally these are plumbed in parallel, with a logic system for automation such as Hayward Omnilogic¹⁴⁹, and no storage tank.
- More skilled contractors are needed in the pool industry: EPA 608 Technician¹⁵⁰ Certification is recommended for pool contractors to service the refrigeration components of heat pump pool heaters, and indicates a level of training similar to HVAC professionals. There are workarounds, including partnering with an HVAC professional who has the certification, but that can add additional delays to the repair due to scheduling. EPA 608 is not necessary to install most new construction heat



Figure 40: Pacific Companies Zero Net Energy apartment complexes built in 2014 with heat pumps for the hot tub and swimming pools. (left King Station Apartments, King City, CA and right Belle Vista Senior Apartments, Lakeport, CA.)

Sizing a heat pump pool heater

To right-size a heat pump pool heater, assume the heat pump must produce **4 to 6 BTUs/Hour for each gallon** of heated pool water, with higher productivity needed when the incoming water is colder in the winter. Most heat pumps are sized for back yard pools ($10' \times 20' \times 5.5' = 8,228$ gallons, $15' \times 30' \times 5.5' = 18,513$ gallons, $20' \times 40' \times 5.5' = 32,912$ gallons).

Right-sized heat pump pool heaters are designed to run without interruption and can modulate their heat output to match both large and small demands. By contrast, gas-fueled pool heaters will cycle on and off rather than overheat, particularly during summer weather when only a small amount of heat is needed to maintain the pool temperature relative to winter use. In addition, a heat pump can also cool the water in your pool where a gas heater cannot. A well-sized pool heat pump can raise and maintain the temperature of the water +30 degrees above the source water temperature. The source water temperature depends on where you live – the ground temperature is roughly equal to the last months average air temperature. For example, if the previous month's average air temperature was 50 degrees you can assume this month's ground temperature is 50 degrees and you can heat the water in your pool up to around 80 degrees. Aquacal provides an excellent heat gump pool heater sizing estimator that also performs cost-of-use estimates: https://www.aquacal.com/sizing-and-savings-calculator/

The benefit of using pool covers:

- Reduces the need for pool cleaning and can help reduce energy bills
- Using a pool cover properly can halve your pool heat pump sizing by preventing heat from escaping.
- Pick a dark-colored, solid material for improved solar heat absorption.¹⁵¹
- Automatic pool covers are a convenient and aesthetic option.
- A traditional, manual pool cover made of vinyl will achieve the same efficiency benefit as an automatic pool cover if used properly.



One of the author's brother enjoying a heat pump pool in New York.

Heat pumps significantly reduce construction costs compared to solar thermal while providing the same ~80% offset of energy use by using ambient heat in the air, while working all 12 months of a year, compared to 5 to 8 months of renewable pool heating with solar thermal panels. The key technology involved in heat pump operation at low temperatures is pairing an **inverter** with the compressor, which allows the compressor to operate at multiple speeds depending on the output needed due to environmental conditions. Inverter-compressor units are often called "Variable Speed" or "VS". Below is a sample of heat pump pool heaters.

	Hayward	Pentair	AquaCal	AquaCal	AquaCal	Arctic
	HeatPro VS	UltraTemp	HeatWave	Heatwave SuperQuiet	Great Big	060ZA/B
	Variable	110 Heat	SuperQuiet	Variable Speed	Bopper	
	Speed	Pump	SQ166R ICEBREAKER	SQ150VS		
						arm la
Price	\$3,000	\$3,270	\$4,800	\$5,700	\$40,000	\$4,400
Heating Capacity (BTUh)	90,000	108,000	126,000	115,000	527,000	88,030
Inverter Driven?	<u>YES</u>	<u>NO</u>	<u>YES</u>	<u>YES</u>	unknown	<u>YES</u>
Heating COP	5.1	5.8	5.6	5.0	6.6	6.2
Temp. Range	30°F Air*	45°F Water*	25°F Air*	25°F Air*	40°F	-4°F

*The lowest operating weather condition specification is based on conversations with manufacturers but has not been verified by AHRI or other third-party testing programs, and operating any pool heater (including gas) below freezing will produce inconsistent results.

Electric Sauna Heaters

The following section offers alternatives to gas powered saunas: electric resistance and infrared. Electric resistance saunas offer an experience just like traditional saunas – electric resistance coils warm up rocks so that water can be poured over them to create steam. Infrared saunas have made improvements to traditional steam saunas. This style of products uses low intensity infrared lights to increase body and air temperature, which is better for the lifetime of the wood rooms and creates an enjoyable experience comparable to steam.



Model	Finlandia FLB30-ESH	Finlandia FLB80-ESH	Polar HNVR 45SC	Harvia HPC-HTR61	Harvia HNC-HTR105
Picture					JENV2.
Capacity (kW)	3.0	8.0	4.5	6.8	10.5
Price	\$630	\$780	\$910	\$1,070	\$2,040

120V: Infrared, Full Room



Electric Landscaping



Powerful electric landscaping equipment uses lightweight batteries and efficient motors that are half as loud as gas equivalents, produce no local air pollution, and are easier to maintain. Modern batteries now offer comparable length of operating time to gas tanks, and batteries are safer to store than gasoline, oil and rags.

Blower	Chain Saw	Pole Pruner	Trimmer	Hedge Trimmer	
BGA 45	MSA 120C	HTA 65	FSA 56	HAS 56	RMA 460
(\$130)	(\$350)	(\$660)	(\$150)	(\$280)	(\$420)
					STILL SCORE
320iB	120i	536LiP4	336LiLC	115iHD55	LE121P
(\$230)	(\$260)	(\$400)	(\$250)	(\$230)	(\$450)
	Bitaon		0		
RY40411	RY40530	P4361	P2080	P2660	RY48110
(\$170)	(\$200)	(\$140)	(\$130)	(\$130)	(\$2700)
	A ROA		No.	- Ber	
	BGA 45 (\$130) 320iB (\$230) 8(\$20) 8(\$20)	BGA 45 (\$130) MSA 120C (\$350) Image: Second system Image: Second system 320iB (\$230) 120i (\$260) Image: Second system Image: Second system RY40411 (\$170) RY40530 (\$200) Image: Second system Image: Second system Image: Second system Image: Second syst	BGA 45 (\$130) MSA 120C (\$350) HTA 65 (\$660) 320iB (\$230) 120i (\$260) 536LiP4 (\$400) (\$230) (\$260) 536LiP4 (\$400) RY40411 (\$170) RY40530 (\$200) P4361 (\$140) Image: Signal state s	BGA 45 (\$130) MSA 120C (\$350) HTA 65 (\$660) FSA 56 (\$150) 320iB (\$230) 120i (\$260) 536LiP4 (\$400) 336LiLC (\$250) 120i (\$260) 536LiP4 (\$400) 336LiLC (\$250) 120i (\$260) 536LiP4 (\$400) 336LiLC (\$250) 120i (\$200) 536LiP4 (\$400) 336LiLC (\$250) 120i (\$200) 536LiP4 (\$400) 336LiLC (\$250) 120i (\$200) 536LiP4 (\$400) 336LiLC (\$250) 120i (\$200) 120i (\$200) 120i (\$140) 120i (\$120) 120i (\$120) 120i (\$140) 120i (\$10) 120i (\$200) 120i (\$140) 120i (\$10) 120i (\$10) 120i (\$130)	BGA 45 (\$130) MSA 120C (\$350) HTA 65 (\$660) FSA 56 (\$150) HAS 56 (\$280) 320iB (\$230) 120i (\$260) 536LiP4 (\$400) 336LiLC (\$250) 115iHD55 (\$230) RY40411 (\$170) RY40530 (\$200) P4361 (\$140) P2080 (\$130) P2660 (\$130) RY40411 RY40530 (\$200) P4361 (\$140) P2080 (\$130) P2660 (\$130)

*Prices will vary – visit retailers for the most current cost information.

	Blower	Chain Saw	Pole Pruner	Trimmer	Hedge Trimmer	
	BGA 100	MSA 160 C-BQ	HTA 85	FSA 130 R	HAS 94 R	RMA 510
	(\$350)	(\$350)	(\$490)	(\$400)	(\$500)	(\$520)
STIHL ¹⁵⁵	225		First strates	and a second sec		STILL STORE
	550iBTX	T536Li XP	536LiPT5	536LiLX	536LiHD60X	LE221R
	(\$500)	(\$400)	(\$500)	(\$300)	(\$430)	(\$430)
Husqvarna ¹⁵⁶		Bitoan				
	RY40440	P549	RY40561	RY40250	RY40610A	RY48ZTR100
	(\$270)	(\$200)	(\$200)	(\$160)	(\$150)	(\$4100)
RYOBI ¹⁵⁷	RTOBI 145	A TYDAI	And	and and and		

*Prices will vary – visit retailers for the most current cost information.

Electric Fireplaces

Swirling, fire-like mist lit with LEDs and а campfire's worth of heat: these are electric fireplaces. They are less expensive to purchase and install than gas stoves, safer, cleaner, and plug into a normal 120V wall outlet. They provide heat in a more efficient and smokeless way - an electric fireplace can warm a room and look great doing it. From convincing to dramatic, electric fireplaces are



igure 41: A Dimplex Opti-Myst cassette within a commercial space.¹⁵⁸

Figure 42: AFireWater fireplace in a home.

ready to match the tastes of any owner. Outdoor electric space heaters are similarly versatile and ready to replace headache-inducing propane burners.

What is a water vapor fireplace?

An ultrasound vibrator breaks water into ultra-fine water vapor, with small fans and LED lights producing extremely realistic mist "flames." The LED lighting allows for both natural and artistic colors of flames. The height of the flames can be customized as well by adjusting the opening where the water vapor comes out. Opti-Myst and AFireWater have many different styles of LED water vapor fireplaces to provide ambiance in residential, commercial, and high-rise buildings.

Why buy a water vapor and LED fireplace?

These mist-and-LED are the safest and cleanest electric technologies to put within a home or office. Unlike real fireplaces, they are not emitting soot, smoke, carbon monoxide or other combustion byproducts into a space, and can be controlled via a smart phone for optimal aesthetics. Fireplaces can now be safely enjoyed by pregnant mothers and small children without worry about health impacts from air pollution.

Manufacturer	Dimplex Opti-Myst	Dimplex Opti-Myst	AFireWater	Dimplex Opti-Myst	Dimplex
and Product	(CDFI 500-PRO)	(CDFI 1000-PRO)		(GBF 1000-PRO)	Opti-Myst
Image			Antonio antonio dia ana Galeria antonio dia Galeria	ladisteris	(GBF 1500-PRO)
Price (\$)	\$1,430	\$2,640	\$3,460	\$3,630	\$5,640
Power (Watt)	230	460	60-180	1400	1460
Amps	1.91	3.8	Not Available	11.67	12.17
Voltage (V)	120	120	120	120	120
Heating (BTU)	785	Not Available	Not Available	4981	4981

Electric Outdoor Heaters

Keeping warm outside does not need to come from odorous and polluting propane outdoor heaters, there are many electric equivalents that range from wall mounted high power 240V to free standing 120V options for your outdoor heating needs.

Wall Mounted			
Manufacturer and Product Image	Bronic	Sunheat	Heatstrip
Power (W)	2300	4500	6000
Voltage (V)	240	240	240
Price	\$985	\$450	\$800
	Infratrech	RADtec	Heatstrip
Power (W)	6000	1500	1500
Voltage (V)	240	120	120
Price	\$800	\$150	\$200

Free Standing

Manufacturer and Product mage	Ener-G+	Fire sense	Aura
Power (W)	1400	1500	1500
Voltage (V)	120	120	120
Price	\$300	\$300	\$400

Electric Barbeques

Electric BBQ grills heat up much more quickly than charcoal or gas grills and distribute heat more evenly over the entire grill area. With no charcoal fumes and no propane gas burning, they are safer and can be used indoors in inclement weather. Electric grills are cheaper to operate, clean up easier, need little maintenance and can also be used in high rise buildings where typical combustion grills are not allowed due to fire code restrictions.

Manufacturer	Electri Chef	Electri Chef	Electri Chef	Kenyon	Kenyon
and Product	The Safire 115V	Emerald 24"	Ruby 32" Built-in	B70590	B70060
Image					
Cooking					
Surface	224	336	448	115	115
(sq. in.)					
Price	\$700	\$3,600	\$3,500	\$1200	\$650
Voltage	115V	220V	220V	120V	120V

Manufacturer and Product	Weber 55020001	Char-Broil 804142	Kuma Profile 150	Americana 9359U8.181	Maverick E-50S
Image					er de
Cooking Surface (sq. in.)	280	240	145	200	173
Price	\$320	\$200	\$220	\$245	\$180
Voltage	120V	120V	110	120V	120V

Manufacturer and Product	Fire Magic E250S-1Z1E-P6	Char-Broil Patio Bistro 240	Weber Q 2400	Meco Easy Street	Kenyon Floridian
Image		Patto Bistro 240		Lasy Silver	
Cooking Surface (sq. in.)	240	240	280	200	240
Price	\$1400	\$190	\$246	\$248	\$710
Туре	Patio Post	Mobile	Mobile	Mobile	Built-in
Voltage/ Amp	120V / 20A	120V / 15A	120V / 13A	120V / 12.5A	240V / 5.5A
Heat Output	1800W	1750W	1560W	1500W	1300W

Electric Snowblowers

There is a wide range of electric snowblowers on the market ranging from a few hundred up to about 800 USD. Their lack of a need for maintenance makes them extremely convenient. This equipment does not require oil changes, filter changes, new spark plugs, or any gasoline. This also makes storage and usage safer for the operator. Electric snowblowers, on average, are significantly quieter than their gasoline counterparts making blowing before work in the morning much more bearable for you and your neighbors. This clean, quiet, and efficient alternative to gas now also is readily available as battery powered rather than corded, giving you all the freedom of a gas-powered engine without the hassle.



Manufacturer	EGO	Snow Joe	PowerSmart	Earthwise	Toro	Snow Joe
and Product	SNT2102	iON18SB	DB2401	SN74018	38381	Ultra SJ620
Image						
Lbs. of snow/ minute	1500	500	700	500	700	650
Terrain conditions	Paved & Gravel	Flat/Paved	Flat/Paved	Flat/Paved	Flat/paved	Flat/paved
Snow handling	Heavy wet to fluffy light	Heavy wet to fluffy light	Moderate dry to fluffy light	Heavy wet to fluffy light	Fluffy light	Fluffy light
Battery requirements	(2) 56-Volt 5.0Ah Lithium- Ion	40-Volt 4.0- Ah Lithium- Ion	40-Volt 4.0 Ah Lithium- Ion	40-Volt 4.0 Ah Lithium- Ion		
Run time	15 minutes	65 minutes	25 minuets	30 minuets		
Motor Type					15 Amp Series Wound Electric	13.5 Amp
Throwing distance	35ft	20ft	30ft	30ft	30ft	20ft
Clearance	21" wide & 10"	18" wide & 8"	18'' wide & 11''	18'' wide & 12''	18" wide & 8"	18" wide &
	deep	deep	deep	deep	deep	10" deep
Weight	70 lbs.	32 lbs.	18.5 lbs.	35 lbs.	25 lbs.	31.5 lbs.
Price	\$604*	\$300*	\$270*	\$250*	\$280	\$150

*batteries and charger included

References

¹ Energy Information Administration. "2012 Commercial Buildings Energy Consumption Survey." https://www.eia.gov/consumption/commercial/data/2012/ 2 Dan, Charles. "To Fight Climate Change, and now Russia, Zurich Turns Off Natural Gas." April 20, 2022. National Public Radio. https://www.npr.org/2022/04/20/1092429073/to-fight-climate-change-and-now-russia-too-zurich-turns-off-natural-gas 3 Tobias, Michael. "New York City Bans Natural Gas Heating in New Buildings." December 28, 2021. Nearby Engineers. https://www.ny-engineers.com/blog/newyork-city-bans-natural-gas-heating-in-new-buildings#:":text=The%20requirement%20only%20applies%20for, 25%2C000%20sf%2C%20starting%20from%202024. 4 Nadel, S., and C. Perry. 2020. Electrifying Space Heating in Existing Commercial Buildings: Opportunities and Challenges. Washington, DC: American Council for an Energy-Efficient Economy. aceee.org/research-report/b2004 5 Federal Office of Energy Efficiency and Renewable Energy. "Purchasing Energy Efficiency Commercial Fryers." Accessed April 15, 2022. https://www.energy.gov/eere/femp/purchasing-energy-efficient-commercial-fryers 6 Flouris, Adreas D, et al. "Workers' health and productivity under occupational heat strain: a systematic review and meta-analysis." The Lancet. December 1, 2018. https://www.thelancet.com/journals/lanplh/article/PIIS2542-5196(18)30237-7/fulltext 7 Chef's Pencil Staff. "How Much to Dine Out at a Top Michelin-Starred Restaurant." Sept 29, 2021. https://www.chefspencil.com/top-michelin-starred-restaurantsprices/ 8 Interview with Chef Grant Achatz of Alinea. December 3, 2008. Wired Magazine. https://www.youtube.com/watch?v=_wMhvJMI9qM 9 Leber, Rebecca. "A TikTok food star on why gas stoves are overrated." Dec 9, 2021. Vox. https://www.vox.com/22744866/tiktok-food-star-gas-stoves-induction 10 Merino, Davy. "DIY Pool Heater Maintenance." Oct 30, 2020. https://blog.intheswim.com/diy-pool-heater-maintenance/ 11 Eskeland, Eric. AquaCal Commercial Pool & Spa Heaters, Great Big Bopper Pool Heater and Geothermal Spa Heater. May 4, 2014. https://www.youtube.com/watch?v=BTmd7zJyFQk 12 Kevin Harm and Joe The Maintenance Supervisor. AquaCal AutoPilot in operation at The Tamarack Club at Holiday Valley, Ellicottville, NY. March 20, 2010. https://www.youtube.com/watch?v=1oKt0E7C8N0&t=5s 13 Sampson, Hannah. "Travel companies are vowing to go "net zero." Here's what that means." November 17, 2021. Washington Post. Washingtonpost.com/travel/2021/11/17/net-zero-pledge-climate-change 14 Itron (2014). California Commercial Saturation Survey. http://calmac.org/publications/California_Commercial_Saturation_Study_Report_Finalv2.pdf 15 Itron (2014). California Commercial Saturation Survey. http://calmac.org/publications/California_Commercial_Saturation_Study_Report_Finalv2.pdf 16 Itron (2014). California Commercial Saturation Survey. http://calmac.org/publications/California Commercial Saturation Study Report Finalv2.pdf ¹⁷ Itron (2014). California Commercial Saturation Survey. http://calmac.org/publications/California Commercial Saturation Study Report Finalv2.pdf 18 Zero Cities Project Data & Analysis. Architecture 2030. Accessed Jun 18, 2022. https://achieving-zero.org/zero-cities-project/data/ 19 Variable Refrigerant Flow (VRF) Market Strategies Report. Northeast Energy Efficiency Partnerships. January 1, 2019. https://neep.org/variable-refrigerant-flowvrf-market-strategies-report#:~:text=In%20Europe%20and%20Asia%2C%20market,%E2%80%93%20but%20rapidly%20growing%20%E2%80%93%20market. 20 Peninsula Clean Energy and Silicon Valley Clean Energy (2020). All-Electric New Construction System Options https://allelectricdesign.org/wpcontent/uploads/2020/09/All-Electric-New-Construction-System-Options_2020-09-23.pdf 21 Peninsula Clean Energy and Silicon Valley Clean Energy (2020). All-Electric New Construction System Options https://allelectricdesign.org/wpcontent/uploads/2020/09/All-Electric-New-Construction-System-Options_2020-09-23.pdf 22 Integral (2022) Berkley Mental Health Services Building https://www.integralgroup.com/projects/berkeley-mental-health-services-building/ 23 Integral (2022) Berkley Mental Health Services Building https://www.integralgroup.com/projects/berkeley-mental-health-services-building/ 24 Ehdd. (2022). Sonoma Clean Power Headquaters. https://www.ehdd.com/project/sonoma-clean-power-headquarters 25 Ehdd. (2022). Sonoma Clean Power Headquaters. https://www.ehdd.com/project/sonoma-clean-power-headquarters 26 Ventacity Systems (2020). Ventacity's Law Office Retrofit - Customer Testimonial. https://www.youtube.com/watch?v=hNp89NWNu4c&ab channel=VentacitySystems 27 Ventacity Systems (2020). Ventacity's Law Office Retrofit - Customer Testimonial. https://www.youtube.com/watch?v=hNp89NWNu4c&ab_channel=VentacitySystems 28 High Performing Buildings (2018). Powering an Alaska Village, Sitka, Alaska: https://www.hpbmagazine.org/powering-an-alaska-village-sitka-alaska/ 29 Taylor Engineering (2012) Dual Maximum VAV Box Control Logic. https://tayloreng.egnyte.com/dl/soFjuQ62Ts/ASHRAE_Journal_-_Dual_Maximum_VAV_Box_Control_Logic.pdf_ 30 Mycom. (2020). Heat Pumps. https://mayekawa.com/products/heat_pumps/ 31 Lync by Watts. (2022). Aegis A. https://lyncbywatts.com/products/hvac-hot-water-solutions/engineered-solutions/heat-pumps/aegis-a 32 Center for the Built Environment. https://escholarship.org/uc/item/3qs8f8qx 33 Transom and Redwood Energy. (2022). Hot Water Heat Pumps for Cold Climate Extrememes: Yohan Martensson, Transom. https://www.youtube.com/watch?v=sLH2sJwMJwk&ab channel=RedwoodEnergy 34 Gill, Brandon P.E. (2021). Solving the Large Building All-Electric Heating Problem. ASHRAE Journal. https://tayloreng.egnyte.com/dl/hHl2ZkZRDC/ASHRAE_Journal_-_Solving_the_Large_Building_All-Electric_Heating_Problem.pdf_ 3 Gill, Brandon P.E. (2021). Solving the Large Building All-Electric Heating Problem. ASHRAE Journal. https://tayloreng.egnyte.com/dl/hHl2ZkZRDC/ASHRAE_Journal_-Solving the Large Building All-Electric Heating Problem.pdf 36 City of Vancouver. Vancouver City Hall. https://vancouver.ca/files/cov/city-hall-heat-pump-case-study.pdf 37 Gilles, David and Gunther, Megan (2021). Case Study: Laboratory opts for electrification. https://www.csemag.com/articles/case-study-laboratory-opts-forelectrification/ 38 Stanford University. Stanford Energy System Innovations Documentation. https://sustainable.stanford.edu/sesi/technical-documentation ³⁹ https://sustainable.stanford.edu/sites/default/files/Stanford%20SESI%20General%20Information%20Brochure%20%28rev%206%29.pdf 40 Stagner, J. (n.d.). Stanford Energy System Innovations (general overview - Silicon Valley Clean Energy). ⁴¹ Case studies pulled form a presentation by Scott Shell of EHDD 42 https://www.nyle.com/water-heating-systems/custom-skid/ ⁴³ https://ftp-llc.com/wp-content/uploads/2019/09/Colmac-ASPE.pdf

** https://ftp-lic.com/wp-content/uploads/2019/09/Colmac-ASPE.pdf

⁴⁴ https://www.lyncbywatts.com/products/water-heating-solutions

 $^{45}\ https://www.steffes.com/origin/#:~:text=surrounding\%20air\%20conditions.-$

,The%20Origin%20by%20Steffes%20utilizes%20CO2%20technology%20in%20the%20heat,generally%20associated%20with%20heat%20pumps.

⁴⁶ https://www.smallplanetsupply.com/waterdrop

47 C&I Case Studies in Beneficial Electrification (2018): Agribusiness: Dairy Water Heating. Retrieved from: www.cooperative.com/programsservices/bts/documents/techsurveillance/ts-beneficial-electrification-dairy-water-heating-april-2018.pdf

⁴⁸ https://www.youtube.com/watch?v=zujfsGgsKd4&t=3s&ab_channel=LightingDesignLab

49 Ecotope (2021). Commercial Heat Pump Water Heaters; Engineering Deep Dive Part 2:

 $https://www.lightingdesignlab.com/sites/default/files/pdf/SCL_CHPWH\%20 Engineering\%20 Dive\%20\%20 Session\%202.pdf$

50 Ecotope (2021). Commercial Heat Pump Water Heaters; Engineering Deep Dive Part 2:

 $https://www.lightingdesignlab.com/sites/default/files/pdf/SCL_CHPWH\%20Engineering\%20Deep\%20Dive\%20\%20Session\%202.pdf$

⁵¹ Zebx (2021). Decarbonization of a Commercial Domestic Hot Water System. <u>https://www.zebx.org/decarbonization-of-a-commercial-domestic-hot-water-system/</u>

⁵² Image reference: Reliance Properties. 1075 West Georgia. <u>https://www.relianceproperties.ca/commercial/1075-west-georgia/</u>

53 https://www.wpl.scarp.ubc.ca/student-projects-in-plan-597/

 $^{54}\ https://northwestschool.org/about-the-school/campus-and-facilities$

⁵⁵ Image reference: Apartments.com. Bayview Tower https://www.apartments.com/bayview-tower-seattle-wa/jyfszt5/

⁵⁶ Advanced Water Heating Initiative (2021). Bayview Towers demonstrates CHPWH technology, inclusion, environmental stewardship, and energy savings.

https://www.advancedwaterheatinginitiative.org/chpwh-project-spotlight

57 https://www.youtube.com/watch?v=2r01RbWvsqM

⁵⁸ https://communityrootshousing.org/building/elizabeth-james-house/

⁵⁹ https://www.bpa.gov/-/media/Aep/energy-efficiency/emerging-technologies/co2-heat-pump-water-heater-final.pdf

60 Colmac Water Heat https://colmacwaterheat.com/

⁶¹ Interview with Chef Grant Achatz of Alinea. December 3, 2008. Wired Magazine. https://www.youtube.com/watch?v=_wMhvJMI9qM

⁶² "Inside The Fat Duck with Heston Blumenthal." March 20, 2017. 50 Best Restaurants TV. https://www.youtube.com/watch?v=db56yGznfqo&t=115s

⁶³ Ulla, Gabe. "Chef Rasmus Kofoed on the Keys to the Bocuse d'Or and His Goals for Geranium." February 14, 2013. Eater.

https://www.eater.com/2013/2/14/6480115/chef-rasmus-kofoed-on-the-keys-to-the-bocuse-dor-and-his-goals-for

⁶⁴ "Top Seafood Restaurant Switches to Induction and Believes It Will Stop Chefs From Quitting." February 25, 2019. Foodservice Equipment Journal.

⁶⁵ Hrin, Erin. "'McDonalds of the future' nearly complete." June 21, 2018. Times West Virginian. https://www.timeswv.com/news/mcdonald-s-of-the-future-nearlycomplete-photos/article_2d23e6c8-750a-11e8-9e94-a32f9ea61e1b.html

⁶⁶ Forbes. "Meet the billionaire couple behind Panda Express who run nearly 2000 restaurants and sell 90 million pounds of orange chicken a year." April 3, 2018. https://www.businessinsider.in/miscellaneous/meet-the-billionaire-couple-behind-panda-express-who-run-nearly-2000-restaurants-and-sell-90-million-pounds-oforange-chicken-a-year/slidelist/63587753.cms

⁶⁷ Southern California Edison. "Induction well for food service application." September, 2011. https://www.etcc-

 $ca.com/sites/default/files/reports/et10sce1430_induction_well_for_food_service_apps_final.pdf$

68 Benihana entry. Wikepedia accessed 1/6/21. https://en.wikipedia.org/wiki/Benihana

69 Property Reporter. "The new Carbon Challenge: Major Expansion to Achieve Building Carbon Neutrality by 2030. September 23, 2021. https://property-

reporter.com/the-new-carbon-challenge-major-expansion-to-achieve-building-carbon-neutrality-by-2030/

⁷⁰ Sustainability at Stanford 2020-21 Year in Review. https://sustainability-year-in-review.stanford.edu/2021/

⁷¹ Depending on factors such as relative humidity, temperature, sun exposure, and wind speed.

⁷² For Homeowners wishing to estimate the amount of water in a pool, calculate the volume of the pool in cubic feet and convert it to US gallons. One cubic foot is equal to 7.48 US gallons. Generally, you can take the average of the shallowest and deepest depths, i.e. (3 + 8) / 2 = 5.5 feet. For more complicated pool shapes, use methods found <u>here</u>.

73 https://www.hayward-pool.com/shop/en/pools/omnilogic-i-auomni--1

⁷⁴ <u>https://s3.amazonaws.com/AWSProd/sites/raypakcom/documents/6000.56.pdf</u>

⁷⁵ Eskeland, Eric. AquaCal Commercial Pool & Spa Heaters, Great Big Bopper Pool Heater and Geothermal Spa Heater. May 4, 2014.

https://www.youtube.com/watch?v=BTmd7zJyFQk

⁷⁶ Harm, Kevin and Joe The Maintenance Supervisor. AquaCal AutoPilot in operation at The Tamarack Club at Holiday Valley, Ellicottville, NY. March 20, 2010. https://www.youtube.com/watch?v=10Kt0E7C8N0&t=5s

⁷⁷ Zogg, Martin. History of Heat Pumps: Swiss Contributions and International Milestones. May, 2008. Swiss Federal Office of Energy.

https://heatpumpingtechnologies.org/publications/history-of-heat-pumpsswiss-contributions-and-international-milestones-2/

⁷⁸ https://www.jekyllclub.com/about/jekyll-island-history/

⁷⁹ Itron (2014). California Commercial Saturation Survey. http://calmac.org/publications/California_Commercial_Saturation_Study_Report_Finalv2.pdf

⁸⁰ Refrigeration Kings. (2019). "Protect Your Heat Pump From the Harsh Atlantic Weather" <<u>https://www.kingsrefrigeration.com/residential/heat-pump-accessories</u>>
⁸¹ Sanden. (n.d.) Heat Pump Water Heater. <<u>https://www.sandenwaterheater.com/sanden/assets/File/SANDEN_CO2WaterHeaterG3_3_17.pdf</u>>

⁸² Transcom. (2020). <https://www.transomcorporation.com/products/hatch-air-source-heat-pump/>

⁸³ Revision Energy. (2021) https://www.revisionenergy.com/solar-power-for-your-home/solar-powered-water-heating/

⁸⁴ SANCO2 Water Heater. (2020). Twitter, <<u>https://twitter.com/sandenco2hpwh?lang=en</u>>

⁸⁵ John Miles. SANCO2 performance curves at cold temperatures [email correspondence]. Message to: Sean Armstrong. 2020 Oct 29.

⁸⁶ SANCO2 Water Heater. (2020). Twitter, <<u>https://twitter.com/sandenco2hpwh?lang=en</u>>

⁸⁷ SANCO2 Water Heater. (2020). Twitter, <<u>https://twitter.com/sandenco2hpwh?lang=en</u>>

⁸⁸ Harvest Thermal (2022). Why Harvest Thermal? < https://www.harvest-thermal.com/product>

89 Water Heater Timer. (n.d.) What size indirect water heater do you need? Accessed: http://waterheatertimer.org/What-size-indirect-heater.html

90 The Carrier Infinity 24 Heat Pump with Greenspeed Intelligence (25VNA4) is being marketed with a cooling efficiency up to 24 SEER and a heating efficiency up to 13 HSPF. This heating efficiency corresponds to 3.8 COP. Although gas and electric efficiency differ on a more technical level, this simplified version of comparison is considered effective at communicating the difference in efficiencies of the two heating technologies.

91 < https://en.wikipedia.org/wiki/Seasonal_energy_efficiency_ratio>

92 <<u>https://en.wikipedia.org/wiki/Heating_seasonal_performance_factor</u>>

93 https://www.swegon.com/globalassets/_products-documents-archive/chillers-and-heat-pumps/_en/cobalt.pdf

94 https://www.transomcorporation.com/wp-content/uploads/2020/09/Transom-Rawson-Air-Cooled-Modular-Chiller-A1910.pdf

⁹⁵ https://www.waterchillers.com/chiller-specifications-water-cooled-air-cooled.html

⁹⁶ https://static1.squarespace.com/static/5714cf8340261dc8baec17c2/t/5e74d922de809866ced50b80/1584716067332/Pact180d-zd+ref.pdf

97 https://www.york.com/commercial-equipment/chilled-water-systems/air-cooled-chillers

⁹⁹ https://www.trane.com/commercial/north-america/us/en/products-systems/chillers/air-cooled-chillers/seriesr-rtac.html

¹⁰⁰ https://www.carrier.com/commercial/en/us/products/chillers-components/water-cooled-chillers/19xr/

¹⁰¹ https://www.york.com/commercial-equipment/chilled-water-systems/water-cooled-chillers/YK_CH#resources

¹⁰² https://www.advantageengineering.com/centralChillers/wcChooseNoReservoir.php

¹⁰³ https://www.trane.com/commercial/north-america/us/en/products-systems/chillers/water-cooled-chillers/series-r-rtwd-rtud.html

¹⁰⁴ advantageengineering.com/centralChillers/wcChooseNoReservoir.php

¹⁰⁵ https://mitsubishi-electric.co.nz/hvrf/r32-hvrf-what-is-hybrid-vrf.aspx

¹⁰⁶ Page 44, shows the multi-position air handling unit that pairs with the Mitsubishi outdoor compressor heat pump <https://www.mitsubishipro.com/pdfs/m-seriescatalog.pdf>

¹⁰⁷ Advanced Distributer Products Air Hander < https://www.carrierenterprise.com/b-series-air-handler-2-ton-cu-multi-position-cased-painted-r-410a-ac-txv-hotwater-heat-with-pump-120v-bcrma3624s3p3>

¹⁰⁸ Stelpro Air Handler https://www.homelectrical.com/120v-air-handler-psc-built-control-1400-cfm-62-amp.stp-scvp1411.1.html

¹⁰⁹ King Electrical Mfg. Co. <https://www.gordonelectricsupply.com/p/King-Ah1-2-120V-Air-Handler-1-2-Hp-120V-Job-Htr/6499432?ID=/King-Electrical-Mfg-Co/mfr-1IFU>

¹¹⁰ Quadomated. (2012). Fujitsu 15RLS2 Heat Pump Installed – My Initial Thoughts. <<u>http://www.quadomated.com/house/fujitsu-15rls2-heat-pump-installed-my-initial-thoughts/</u>>

¹¹¹ Beuerlein, K. Is Ductless Heating and Cooling Right for You? HGTV. <<u>https://www.hgtv.com/remodel/mechanical-systems/is-ductless-heating-and-cooling-right-for-you></u>

¹¹² LG (2019). Residential/Light Commercial Systems Counter Quick Reference Guide. <

https://www.victordist.com/content/PI Home Comfort Solutions Reference.pdf>

 $^{113}\ https://www.thisoldhouse.com/milton-house/21015136/the-case-for-installing-a-heat-recovery-ventilator$

¹¹⁴ The difference between an HRV and an ERV - AVS - the Best Choice. (2020). < http://www.airventingsolutions.com/how-to-choose-between-hrv-erv-home-ventilation-systems-usa-canada>

¹¹⁵ How Do Heat Recovery Systems Work?. (2017). < https://www.bpcventilation.com/blog/do-heat-recovery-systems-work>

¹¹⁶ See the Induction Cooking Fact Sheet by Tom Lent: <<u>https://docs.google.com/document/d/1qiGX6-tFdawfA6Nqp8SYifRbtucX9RzqAdjZ_5NdwBE/edit></u>

¹¹⁷ Baylon et. al. (2013). "Residential Building Stock Assessment: Multifamily Characteristics and Energy Use." Ecotope, Inc. for NEEA.

¹¹⁸ Korn & Dimetrosky. (2010). "Do the Savings Come Out in the Wash? A Large-Scale Study of In-Situ Residential Laundry Systems." The Cadmus Group. ACEEE Summer Study on Energy Efficiency in Buildings

¹¹⁹ U.S. Department of Energy. (2017). "Saving Energy and Money with Appliance and Equipment Standards in the United States"

<https://www.energy.gov/sites/prod/files/2017/01/f34/Appliance%20and%20Equipment%20Standards%20Fact%20Sheet-011917_0.pdf>

¹²⁰ Janeway, K. (2014). "Finally, the lowly dryer can reach for Energy Star" <<u>https://www.consumerreports.org/cro/news/2014/05/finally-the-humble-dryer-can-reach-for-energy-star/index.htm</u>>

¹²¹ Truck restoration story and photos courtesy of Amy Dryden of Franklin Energy.

¹²² Lectron Level 1 EV Charger (n.d.) < <u>https://ev-lectron.com/products/lectron-portable-electric-car-charger-</u>

<u>16a?variant=31869379477550¤cy=USD&utm_medium=product_sync&utm_source=google&utm_content=sag_organic&utm_campaign=sag_organic&gclid=Cj_OKCQjw&rT8BRCbARIsALWiOvTPOzVj9F1DMDM8zMMz6K8Sfk3-kREz2Cr7Y62B_OpG2ewdtcmFhhUaAkjMEALw_wcB > </u>

123 <https://ev-lectron.com/products/lectron-portable-electric-car-charger-

40a?variant=31879961313326¤cy=USD&utm_medium=product_sync&utm_source=google&utm_content=sag_organic&utm_campaign=sag_organic&gclid=Cj wKCAiAi_D_BRApEiwASslbJ9axEuKodVZMhOuDFAEXcGTcxjY1jFlZhxISmfrd9u1wulj5zTRkeRoCOAQQAvD_BwE>

124Inside EVs. (2021). "Enelx Juicebox Smart EV Charger Review" < <u>https://insideevs.com/news/402950/enelx-juicebox-smart-ev-charger-review/</u>>

125 Chargepoint Home Flex. (2021). "Chargepoint Home Flex" < https://www.chargepoint.com/drivers/home/chargepoint-home-flex/?gclid=Cj0KCQiA5vb-

BRCRARIsAJBKc6KZWI3-tz92cM3FqHwL9J70Tj4G3k6UvqOcmmCRmQzN59JrCARydFsaAmaoEALw wcB>

¹²⁶ NEMA Sockets For EV Charging (n.d) < <u>https://www.splitvolt.com/nema-sockets-for-ev-charging-at-home/ ></u>

¹²⁷ Gerdes, J. (2019). Will Your EV Keep the Lights On When the Grid Goes Down? Green Tech Media. <<u>https://www.greentechmedia.com/articles/read/will-your-ev-keep-the-lights-on-when-the-grid-goes-down</u>>

¹²⁸ McMahon, J. (2019). All The Energy Storage The Grid Needs Will Soon Be Under Our Noses. Forbes. <<u>https://www.forbes.com/sites/jeffmcmahon/2019/11/12/all-the-grid-batteries-we-need-and-more-will-soon-be-under-our-noses/#696c61f136e3</u>>

¹²⁹ Wallbox. (2020). <u>https://wallbox.com/en_us/</u>

¹³⁰ Ossiaco. (2020) Dcbel. Your Energy Without Compromise. <<u>https://dcbel.ossiaco.com/</u>>

¹³¹ Nuvve. (2020). <u>https://nuvve.com/2019/05/01/nuvve-powerport/</u>

¹³² Fermenta Energy. (2020). <u>https://www.fermataenergy.com/homeowners</u>

¹³³ Span. (2019). Flexible energy for the modern home <<u>https://www.span.io/</u>>

¹³⁴ Eaton. (2017). Eaton Pow-R-Command intelligent panelboard.

<https://www.eaton.com/ecm/groups/public/@pub/@electrical/documents/content/pa144001en.pdf>

¹³⁵ Koben. (2020). Energy Management. The GENIUS Smart Panel. <<u>https://kobensystems.com/energy-management/</u>>

¹³⁶ Eaton. (2019). Energy management circuit breaker <<u>https://www.eaton.com/us/en-us/markets/innovation-stories/energy-management-circuit-breaker.html</u>>

- ¹³⁷ Lumin. (2019). Lumin energy management platform <<u>https://www.luminsmart.com/platform</u>>
- ¹³⁸ SimpleSwitch. (2020). https://simpleswitch.io/products/simple-switch

¹³⁹ NeoCharge. (2019). NeoCharge Smart Splitter <<u>https://www.getneocharge.com/</u>>

¹⁴⁰ BSA Electronics. (2019). Dryer Buddy <<u>https://www.bsaelectronics.com/collections/dryer-buddys</u>>

¹⁴¹ SimpleSwitch. (2020). https://simpleswitch.io/products/simple-switch

¹⁴² SpitVolt (2020). https://www.splitvolt.com/splitter-switches/

¹⁴³ DCC. (2018). DCC-9 <<u>https://dcc.technology/dcc-9/</u>>

144 EVduty. (2019) EVduty Smart Current Sensor. < https://evdutystore.elmec.ca/blogs/news/b-new-evduty-product-smart-current-sensor-b>

¹⁴⁵ Contact Clean Coalition for more information. <<u>https://clean-coalition.org/></u>

¹⁴⁶ Bandyk, Matthew. "Battery prices fall nearly 50% in 3 years, spurring more electrification: BNEF." Utility Dive. Dec. 3, 2019.

<u>https://www.utilitydive.com/news/battery-prices-fall-nearly-50-in-3-years-spurring-more-electrification-b/568363/></u>

¹⁴⁷ Goal Zero. Discover Power Station. <<u>https://www.goalzero.com/product-features/portable-power-stations/</u>>

⁹⁸ https://www.daikinapplied.com/products/chiller-products/pathfinder

- ¹⁴⁸ Raypak Heat Pump Pool and Spa Heater Installation and Operation Manual https://s3.amazonaws.com/AWSProd/sites/raypakcom/documents/6000.56.pdf ¹⁴⁹ Hayward Omni Logic Smart Pool and Spa Control https://www.hayward-pool.com/shop/en/pools/omnilogic-i-auomni--1
- ¹⁵⁰ EPA (2021) Section 608 Technician Certification https://www.epa.gov/section608/section-608-technician-certification-0
- ¹⁵¹ River Pools. Swimming Pool Covers: The Good, the Bad, and the Ugly https://www.riverpoolsandspas.com/blog/swimming-pool-covers-the-good-the-bad-the-ugly ¹⁵² STIHL. (2019) "AP Series" <<u>https://www.stihlusa.com/products/battery-products/ap-series/</u>>
- ¹⁵³ Husqvarna. (2019). "Battery Series" <<u>https://www.husqvarna.com/us/products/battery/></u>
- ¹⁵⁴ RYOBI. (2019). "Lawn and Garden" <<u>https://www.ryobitools.com/outdoor></u>
- ¹⁵⁵ STIHL. (2019) "AP Series" <<u>https://www.stihlusa.com/products/battery-products/ap-series/</u>>
- ¹⁵⁶ Husqvarna. (2019). "Battery Series" <u>https://www.husqvarna.com/us/products/battery/</u>
- ¹⁵⁷ RYOBI. (2019). "Lawn and Garden" <u>https://www.ryobitools.com/outdoor</u>
- ¹⁵⁸ Modern Blaze (2020). Commercial electric fireplace. https://www.google.com/maps/uv?pb=!1s0x88137ddbda180241%3A0xd2a0ba797ab5122b!3m1!7e115!